

PKCS #11 v2.20: Cryptographic Token Interface Standard – Draft_56

RSA Laboratories

Draft 5 FINAL FINAL draft — February 1230 May, 2004

Editor's note: This is the the final final draft of PKCS #11 v2.20, which is available for a 3015-day public review period. Please send editorial comments and suggestions, both technical and editorial, to cryptoki@rsasecurity.com

Table of Contents

1 INTRODUCTION	
2 SCOPE	<u>2</u>
3 REFERENCES	3
4 DEFINITIONS	7
5 SYMBOLS AND ABBREVIATIONS	
6 GENERAL OVERVIEW	12
6.1 DESIGN GOALS	
6.2 GENERAL MODEL	13
6.3 LOGICAL VIEW OF A TOKEN	15
<u>6.4 Users</u>	<u>16</u>
6.5 APPLICATIONS AND THEIR USE OF CRYPTOKI	17
6.5.1 Applications and processes	
6.5.2 Applications and threads	<u>18</u>
6.6 Sessions.	19
6.6.1 Read-only session states	<u>19</u>
6.6.2 Read/write session states	
6.6.3 Permitted object accesses by sessions	21
0 0 4 Session events	2.2
6.6.5 Session handles and object handles	
6.6.6 Capabilities of sessions	
6.6.7 Example of use of sessions.	
6.7 SECONDARY AUTHENTICATION (DEPRECATED)	26
6.8 FUNCTION OVERVIEW.	27
7 SECURITY CONSIDERATIONS	
8 PLATFORM- AND COMPILER-DEPENDENT DIRECTIVES FOR	C OR C++ 31

Copyright © 1994-2004 RSA Security Inc. License to copy this document is granted provided that it is identified as "RSA Security Inc. Public-Key Cryptography Standards (PKCS)" in all material mentioning or referencing this document.

1	8.1	STRUCTURE PACKING.	. 31
3	8.2	POINTER-RELATED MACROS.	. 32
	*	CK_PTR	. <i>32</i>
	*	CK DEFINE FUNCTION	. <i>32</i>
	*	CK DECLARE FUNCTION	. 32
	*	CK_DECLARE_FUNCTION_POINTER	
	*	CK CALLBACK FUNCTION	
	*	NULL PTR	
	8.3	SAMPLE PLATFORM- AND COMPILER-DEPENDENT CODE	
	8.3.	1 Win32	
		2 Win16	
		3 Generic UNIX	
9	GE	NERAL DATA TYPES	<u>. 36</u>
	9.1	GENERAL INFORMATION	. 36
	•	CK VERSION; CK VERSION PTR	<u>. 36</u>
	*	CK INFO; CK INFO PTR	
	*	CK NOTIFICATION	
	9.2	SLOT AND TOKEN TYPES.	
-	•	CK SLOT ID; CK SLOT ID PTR	
		CK SLOT INFO; CK SLOT INFO PTR	
		CK TOKEN INFO; CK TOKEN INFO PTR	
	9.3	Session types	. 46
-		CK SESSION HANDLE; CK SESSION HANDLE PTR	
		CK USER TYPE	
		CK_STATE	
		CK SESSION INFO; CK SESSION INFO PTR	
		OBJECT TYPES OBJECT TYPES	
-		CK OBJECT HANDLE; CK OBJECT HANDLE PTR	
		CK_OBJECT_CLASS; CK_OBJECT_CLASS_PTR	
		CK_OBJECT_CEASS, CK_OBJECT_CEASS_TTK	
		CK_HW_FEATORE_THE	
	<u>*</u>	CK_CERTIFICATE TYPE	
	•	CK_ATTRIBUTE_TYPE CK_ATTRIBUTE; CK_ATTRIBUTE_PTR	<u>. 50</u>
	•		
		CK DATE.	
-	9.5	DATA TYPES FOR MECHANISMS	<u>. 52</u>
	•	CK MECHANISM TYPE; CK MECHANISM TYPE PTR	
	•	CK MECHANISM; CK MECHANISM PTR	
	<u> </u>	CK_MECHANISM_INFO; CK_MECHANISM_INFO_PTR	
-	9.6	FUNCTION TYPES.	
	<u> </u>	<u>CK_RV</u>	
	<u> </u>	<u>CK_NOTIFY</u>	
	<u> </u>	CK_C_XXX	
	<u> </u>	CK_FUNCTION_LIST; CK_FUNCTION_LIST_PTR; CK_FUNCTION_LIST_PTR_PTR	
-	9.7	LOCKING-RELATED TYPES	<u>. 58</u>
	<u> </u>	CK_CREATEMUTEX	
		CK_DESTROYMUTEX	
	*	CK_LOCKMUTEX and CK_UNLOCKMUTEX	
	*	CK_C_INITIALIZE_ARGS; CK_C_INITIALIZE_ARGS_PTR	<u>. 60</u>
10	OB	JECTS	. 62
	10.1	CREATING, MODIFYING, AND COPYING OBJECTS	
	- V.I	CIESTE O, MODE THO, THE COLITIO OBSECTO	

<u>10.1.1</u>	Creating objects	63
<u>10.1.2</u>	Modifying objects	65
<u>10.1.3</u>	Copying objects	65
10.2 Co	MMON ATTRIBUTES	66
10.3 HA	rdware Feature Objects.	<u>68</u>
10.3.1	Definitions	<u>68</u>
10.3.2	Overview	68
10.3.3	Clock	68
	Monotonic Counter Objects.	
	User Interface Objects	
	DRAGE OBJECTS	
	TA OBJECTS	
10.5.1		
10.5.2	Overview	
	RTIFICATE OBJECTS.	
	Definitions	
	Overview	
10.0.2	X 509 public key certificate objects	76
10.0.3	WTLS public key certificate objects	/ <u>0</u>
	X.509 attribute certificate objects	
	Y OBJECTS	
<u>10.7.1</u>		
<u>10.7.2</u>		
	BLIC KEY OBJECTS	
	VATE KEY OBJECTS	
	CRET KEY OBJECTS	
<u>10.11 Do</u>	MAIN PARAMETER OBJECTS	
<u>10.11.1</u>	Definitions	
<u>10.11.2</u>	Overview	<u> 91</u>
<u>10.12 Me</u>	CHANISM OBJECTS	<u> 92</u>
<u>10.12.1</u>		
<u>10.12.2</u>	Overview	<u> 92</u>
11 FUNCTI	ONS	03
II FUNCII	0.13	J <u>J</u>
<u>11.1 Fu</u>	NCTION RETURN VALUES	94
<u>11.1.1</u>	Universal Cryptoki function return values	9 <u>4</u>
<u>11.1.2</u>	Cryptoki function return values for functions that use a session handle	9 <u>5</u>
11.1.3	Cryptoki function return values for functions that use a token	96
11.1.4	Special return value for application-supplied callbacks	96
11.1.5	* ***	
11.1.6		
11.1.7		
11.1.8		
	NVENTIONS FOR FUNCTIONS RETURNING OUTPUT IN A VARIABLE-LENGTH BUFFER	
	CLAIMER CONCERNING SAMPLE CODE.	
	NERAL-PURPOSE FUNCTIONS.	
	Initialize	
	Finalize	
	GetInfo	
	GetFunctionList	
· · · · · · · · · · · · · · · · · · ·	OT AND TOKEN MANAGEMENT FUNCTIONS	
	GetSlotList	
\bullet C	GetSlotInfo	113
	Get Token Info	113

<u> </u>	C_WaitForSlotEvent	114
<u> </u>	C_GetMechanismList.	115
*	C_GetMechanismInfo	117
*	C_InitToken	117
<u> </u>	C_InitPIN	119
*	C SetPIN	120
11.6	SESSION MANAGEMENT FUNCTIONS	122
<u> </u>	C_OpenSession	122
<u> </u>	C_CloseSession	
*	C_CloseAllSessions	124
*	C GetSessionInfo	
<u> </u>	C_GetOperationState	126
*	C SetOperationState	127
*	C Login	
*	C Logout	131
11.7	OBJECT MANAGEMENT FUNCTIONS	133
*	C CreateObject	133
*	C CopyObject	135
*	C DestroyObject	136
*	C GetObjectSize	137
*	C GetAttributeValue	138
*	C SetAttributeValue	
*	C_FindObjectsInit.	
*	C FindObjects	142
*	C FindObjectsFinal	
11.8	ENCRYPTION FUNCTIONS.	144
*	C_EncryptInit.	144
*	C Encrypt	
*	C_EncryptUpdate	146
*	C EncryptFinal	146
11.9	DECRYPTION FUNCTIONS.	149
*	C_DecryptInit	149
*	C_Decrypt	150
*	C_DecryptUpdate	151
*	C_DecryptFinal	151
11.10	MESSAGE DIGESTING FUNCTIONS	154
<u> </u>	C_DigestInit	154
<u> </u>	C_Digest	154
<u> </u>	C_DigestUpdate	155
<u> </u>	C_DigestKey	156
<u> </u>	C_DigestFinal	
<u>11.11</u>	SIGNING AND MACING FUNCTIONS.	
<u> </u>	C_SignInit	
<u> </u>	C_Sign	
<u> </u>	C_SignUpdate	
<u> </u>	C_SignFinal	
<u> </u>	C_SignRecoverInit	
<u> </u>	C_SignRecover	
11.12	FUNCTIONS FOR VERIFYING SIGNATURES AND MACS	
<u> </u>	C_VerifyInit	
<u> </u>	C_Verify	
*	C VerifyUpdate	165

*	C_VerifyFinal	166
<u> </u>	C VerifyRecoverInit	167
*	C VerifyRecover	168
11.13	DUAL-FUNCTION CRYPTOGRAPHIC FUNCTIONS	170
	C_DigestEncryptUpdate	
4	C DecryptDigestUpdate	172
	C SignEncryptUpdate	
	C_SignEncryptOpadie C_DecryptVerifyUpdate	
	KEY MANAGEMENT FUNCTIONS	
	C Generate Key	
	<u>C_GenerateKeyPair</u>	
	<u>C_WrapKey</u>	
	C_UnwrapKey	
<u> </u>	<u>C_DeriveKey</u>	189
	RANDOM NUMBER GENERATION FUNCTIONS	
<u> </u>	C_SeedRandom	192
	C_GenerateRandom	
	PARALLEL FUNCTION MANAGEMENT FUNCTIONS	
<u> </u>	C_GetFunctionStatus	194
*	C_CancelFunction	194
11.17	CALLBACK FUNCTIONS	19 <u>5</u>
	17.1 Surrender callbacks	
<u>11.</u>	17.2 Vendor-defined callbacks	195
2 MI	ECHANISMS	106
. Z 1V11		
	RSA	
	1.1 Definitions	
	1.2 RSA public key objects	
	1.3 RSA private key objects	<u>209</u>
	1.4 PKCS #1 RSA key pair generation	211
	1.5 X9.31 RSA key pair generation	212
	1.6 PKCS #1 v1.5 RSA	
<u>12.</u>	1.7 PKCS #1 RSA OAEP mechanism parameters	213
	CK_RSA_PKCS_MGF_TYPE; CK_RSA_PKCS_MGF_TYPE_PTR	
*	CK RSA PKCS OAEP SOURCE TYPE; CK RSA PKCS OAEP SOURCE TYP	<u>E_PTR214</u>
<u> </u>	CK RSA PKCS OAEP PARAMS; CK RSA PKCS OAEP PARAMS PTR	215
<u>12.</u>	1.8 PKCS #1 RSA OAEP	215
<u>12.</u>	1.9 PKCS #1 RSA PSS mechanism parameters	216
*	CK RSA PKCS PSS PARAMS; CK RSA PKCS PSS PARAMS PTR	216
<i>12</i> .	1.10 PKCS #1 RSA PSS	
<u>12</u> .	1.11 ISO/IEC 9796 RSA	
<i>12</i> .	1.12 X.509 (raw) RSA	218
<i>12</i> .	1.13 ANSI X9.31 RSA	220
<i>12</i> .	1.14 PKCS #1 v1.5 RSA signature with MD2, MD5, SHA-1, SHA-256, SHA-384, St	HA-512,
	PE-MD 128 or RIPE-MD 160	221
<i>12</i> .	1.15 PKCS #1 RSA PSS signature with SHA-1, SHA-256, SHA-384 or SHA-512	222
<u>12</u> .	1.16 ANSI X9.31 RSA signature with SHA-1	
12.2		
<u>12</u> .	2.1 Definitions.	
<u>12.</u>	2.2 DSA public key objects	
<i>12</i> .	2.3 DSA private key objects	
	2.4 DSA domain parameter objects	
	2.5 DSA key pair generation.	
	2.6 DSA domain parameter generation	
		_

<u>12.2.7</u>	DSA without hashing	228
<i>12.2.8</i>	DSA with SHA-1	228
<u>12.2.9</u>	FORTEZZA timestamp.	229
12.3 Elli	PTIC CURVE.	230
<i>12.3.1</i>	EC Signatures	231
<u>12.3.2</u>	Definitions	232
<u>12.3.3</u>	ECDSA public key objects	232
<i>12.3.4</i>	Elliptic curve private key objects	233
12.3.5	Elliptic curve key pair generation.	234
<i>12.3.6</i>	ECDSA without hashing	235
12.3.7	ECDSA with SHA-1	236
12.3.8	EC mechanism parameters	236
12.3.9	Elliptic curve Diffie-Hellman key derivation	239
12.3.10	Elliptic curve Diffie-Hellman with cofactor key derivation	239
12.3.11	Elliptic curve Menezes-Ou-Vanstone key derivation	240
	ie-Hellman	242
12.4.1	Definitions	242
12.4.2	Diffie-Hellman public key objects	242
12.4.3	X9.42 Diffie-Hellman public key objects	243
12.4.4	Diffie-Hellman private key objects	244
12.4.5	X9.42 Diffie-Hellman private key objects.	
12.4.6	Diffie-Hellman domain parameter objects	
12.4.7	X9.42 Diffie-Hellman domain parameters objects	
12.4.8	PKCS #3 Diffie-Hellman key pair generation	
12.4.9	PKCS #3 Diffie-Hellman domain parameter generation.	
12.4.10	PKCS #3 Diffie-Hellman key derivation	
12.4.11	X9.42 Diffie-Hellman mechanism parameters.	
	X9 42 DH1 DERIVE PARAMS, CK X9 42 DH1 DERIVE PARAMS PTR	
	X9 42 DH2 DERIVE PARAMS, CK X9 42 DH2 DERIVE PARAMS PTR	
	X9 42 MOV DERIVE PARAMS, CK X9 42 MOV DERIVE PARAMS PTR	
<u>12.4.12</u>	X9.42 Diffie-Hellman key pair generation	
<u>12.4.13</u>	X9.42 Diffie-Hellman domain parameter generation	
<u>12.4.14</u>	X9.42 Diffie-Hellman key derivation	
<u>12.4.15</u>	X9.42 Diffie-Hellman hybrid key derivation	
<u>12.4.16</u>	X9.42 Diffie-Hellman Menezes-Qu-Vanstone key derivation	
12.5 KEA		260
<u>12.5.1</u>	<u>Definitions</u>	<u>260</u>
<u>12.5.2</u>	KEA mechanism parameters	<u>260</u>
<u> </u>	<u>KEA_DERIVE_PARAMS; CK_KEA_DERIVE_PARAMS_PTR</u>	<u>260</u>
<u>12.5.3</u>	KEA public key objects	
<u>12.5.4</u>	KEA private key objects	
<u>12.5.5</u>	KEA key pair generation.	263
<u>12.5.6</u>	KEA key derivation	263
	APPING/UNWRAPPING PRIVATE KEYS	<u> 265</u>
<u>12.7 Gen</u>	ERIC SECRET KEY	269
<u>12.7.1</u>	Definitions	<u> 269</u>
<u>12.7.2</u>	Generic secret key objects	<u> 269</u>
<u>12.7.3</u>	Generic secret key generation	<u> 270</u>
12.8 HM	AC MECHANISMS.	<u> 270</u>
12.9 RC2		271
<u>12.9.1</u>	Definitions	271
12.9.2		271
12.9.3	RC2 mechanism parameters	
• CK	RC2 PARAMS; CK RC2 PARAMS PTR	
	RC2_CBC_PARAMS; CK_RC2_CBC_PARAMS_PTR	

<u> </u>	<u>RC2 MAC GENERAL PARAMS; CK RC2 MAC GENERAL PARAMS PTR</u>	273
12.9.4		
12.9.5	RC2-ECB	274
12.9.6	RC2-CBC	275
12.9.7	RC2-CBC with PKCS padding	276
12.9.8		277
12.9.9	RC2-MAC	278
	Definitions	
12.10.2		
12.10.3		279
12.10.4		280
	Definitions	
	RC5 secret key objects	
12.11.2	RC5 mechanism parameters	282
	RC5 PARAMS; CK RC5 PARAMS PTR.	
	RC5_FARAMS; CK_RC5_FARAMS_FTR	
	RC5_CBC_FARAMS, CK_RC5_CBC_FARAMS_FTR RC5_MAC_GENERAL_PARAMS; CK_RC5_MAC_GENERAL_PARAMS_PTR	
<u> </u>	RCS_MAC_GENERAL_PARAMS; CK_RCS_MAC_GENERAL_PARAMS_PIR	202
12.11.4	RC5 key generation	
12.11.5		
	RC5-CBC	
	RC5-CBC with PKCS padding	
	General-length RC5-MAC	
	RC5-MAC	
	Definitions.	
<u>12.12.2</u>	• • •	
		<u>289</u>
· · · · · · · · · · · · · · · · · · ·	AES-ECB.	
	AES-CBC	
<u>12.12.6</u>		
<u>12.12.7</u>		292
<u>12.12.8</u>	AES-MAC.	293
		<u> 294</u>
<u>12.13.1</u>		294
<u>12.13.2</u>		295
<u>12.13.3</u>	CAST secret key objects	<u> 296</u>
<u>12.13.4</u>	CAST3 secret key objects	297
<u>12.13.5</u>	CAST128 (CAST5) secret key objects	
<i>12.13.6</i>	IDEA secret key objects	298
<u>12.13.7</u>	CDMF secret key objects	298
<i>12.13.8</i>	General block cipher mechanism parameters	299
<i>▶ CK</i>	MAC GENERAL PARAMS; CK MAC GENERAL PARAMS PTR	299
12.13.9	General block cipher key generation	<i>300</i>
<i>12.13.10</i>	General block cipher ECB	<i>300</i>
12.13.11	General block cipher CBC	
12.13.12	General block cipher CBC with PKCS padding	
12.13.13	General-length general block cipher MAC.	
12.13.14	•	
	DERIVATION BY DATA ENCRYPTION – DES & AES	
12.14.1	Definitions	
12.14.2		
12.14.3	Mechanism Description	
	BLE AND TRIPLE-LENGTH DES	307

12.15.1	Definitions	307
12.15.2	DES2 secret key objects	307
12.15.3	DES3 secret key objects	308
12.15.4		309
12.15.5	Triple-length DES Order of Operations	309
12.15.6	Triple-length DES in CBC Mode	309
12.15.7	DES and Triple length DES in OFB Mode	310
12.15.8	DES and Triple length DES in CFB Mode	310
	PJACK	310
12.16 SKI		312
12.16.2	SKIPJACK secret key objects	312
12.16.3		
	SKIPJACK PRIVATE WRAP PARAMS;	314
		214
	JACK PRIVATE WRAP PARAMS PTR	
	SKIPJACK RELAYX PARAMS; CK SKIPJACK RELAYX PARAMS PTR	
<u>12.16.4</u>		
12.16.5		316
	SKIPJACK-CBC64	<u> 317</u>
	SKIPJACK-OFB64	317
<u>12.16.8</u>	SKIPJACK-CFB64	318
<u>12.16.9</u>	SKIPJACK-CFB32	318
<u>12.16.10</u>	SKIPJACK-CFB16	<i>319</i>
<u>12.16.11</u>	SKIPJACK-CFB8	319
<u>12.16.12</u>	SKIPJACK-WRAP	<i>320</i>
<u>12.16.13</u>	SKIPJACK-PRIVATE-WRAP	<i>320</i>
<u>12.16.14</u>	SKIPJACK-RELAYX	<i>320</i>
12.17 BA	TON	321
<u>12.17.1</u>	Definitions	321
<u>12.17.2</u>	BATON secret key objects	321
12.17.3	BATON key generation	322
12.17.4	BATON-ECB128.	322
12.17.5	BATON-ECB96	323
12.17.6	BATON-CBC128.	323
12.17.7	BATON-COUNTER	324
12.17.8	BATON-SHUFFLE	324
	BATON WRAP	325
	IPER.	326
		326
12.18.2	JUNIPER secret key objects	326
12.18.3	JUNIPER key generation	
12.18.4	JUNIPER-ECB128	327
12.18.5	JUNIPER-CBC128	
12.18.6	JUNIPER-COUNTER	328
12.18.7	JUNIPER-SHUFFLE.	329
12.18.8	JUNIPER WRAP	329
12.19 MD		330
12.19 MD.		
	Definitions MD2 dispart	330
12.19.2	MD2 digest	330
<u>12.19.3</u>		330
<u>12.19.4</u>	MD2-HMAC	331
<u>12.19.5</u>	MD2 key derivation	331
	5	333
<u>12.20.1</u>	Definitions	333
12.20.2	MD5 digest	<i>333</i>
12.20.3	General-length MD5-HMAC	<i>333</i>

<u>12.20.4</u>	MD5-HMAC	<i>334</i>
<i>12.20.5</i>	MD5 key derivation	<i>334</i>
12.21 SHA	-1	336
	Definitions	
	SHA-1 digest	
12 21 3	General-length SHA-1-HMAC.	336
	SHA-1-HMAC.	
12.21.7	SHA-1 key derivation.	227
	- <u>256</u>	
	Definitions	
<u>12.22.2</u>	SHA-256 digest	338
	General-length SHA-256-HMAC	
<u>12.22.4</u>	SHA-256-HMAC	<i>339</i>
<u>12.22.5</u>	SHA-256 key derivation	<i>339</i>
12.23 SHA	-384	340
12.23.1	Definitions	340
12.23.2	SHA-384 digest	340
12 23 3	General-length SHA-384-HMAC	340
12 23 4	SHA-384-HMAC	340
12.23.4	SHA-384 key derivation.	3/1
	-512	
	Definitions	
	SHA-512 digest	
	General-length SHA-512-HMAC	
	SHA-512-HMAC	
	SHA-512 key derivation.	
12.25 FAS	ГНАSH	343
<i>12.25.1</i>	Definitions	343
	FASTHASH digest	
12.26 PKC	S #5 AND PKCS #5-STYLE PASSWORD-BASED ENCRYPTION (PBE)	344
	Definitions	
	Password-based encryption/authentication mechanism parameters	
	PBE PARAMS; CK PBE PARAMS PTR	
12 26 2	MD2 DDE for DEC CDC	215
12.20.3	MD2-PBE for DES-CBC	343
12.26.4	MD3-PBE for DES-CBC	345
<u>12.26.5</u>	MD5-PBE for CAST-CBC	345
<u>12.26.6</u>	MD5-PBE for CAST3-CBC	346
<u>12.26.7</u>	MD5-PBE for CAST128-CBC (CAST5-CBC)	346
<u>12.26.8</u>	SHA-1-PBE for CAST128-CBC (CAST5-CBC)	<i>346</i>
<i>12.26.9</i>	PKCS #5 PBKDF2 key generation mechanism parameters	<i>347</i>
◆ CK	PKCS5 PBKD2 PSEUDO RANDOM FUNCTION TYPE;	
	5 PBKD2 PSEUDO RANDOM FUNCTION TYPE PTR	347
	PKCS5 PBKDF2 SALT SOURCE TYPE;	
	5 PBKDF2 SALT SOURCE TYPE PTR	317
CK_TKCS.	PKCS5 PBKD2 PARAMS; CK PKCS5 PBKD2 PARAMS PTR	2.40
12.26.10	PKCS #5 PBKD2 key generation	349
	S #12 PASSWORD-BASED ENCRYPTION/AUTHENTICATION MECHANISMS	
	SHA-1-PBE for 128-bit RC4	
	SHA-1-PBE for 40-bit RC4	
<i>12.27.3</i>	SHA-1-PBE for 3-key triple-DES-CBC	352
<u>12.27</u> .4	SHA-1-PBE for 2-key triple-DES-CBC	<u> 352</u>
	SHA-1-PBE for 128-bit RC2-CBC.	
	SHA-1-PBE for 40-bit RC2-CBC.	
12.27.7	SHA-1-PBA for SHA-1-HMAC.	
	G-MD	
12.20 KHL	/ 1711/	JJT

12.28.1 Definitions	354
	354
12.28.3 General-length RIPE-MD 128-HMAC	354
12.28.4 RIPE-MD 128-HMAC	355
12.28.5 RIPE-MD 160	355
12.28.6 General-length RIPE-MD 160-HMAC	355
12.28.7 RIPE-MD 160-HMAC	356
12.29 SET	. 357
12.29.1 Definitions	357
12.29.2 SET mechanism parameters.	357
• CK KEY WRAP SET OAEP PARAMS; CK KEY WRAP SET OAEP PARAMS PTR.	357
12.29.3 OAEP key wrapping for SET	357
12.30 LYNKS	. 359
12.30.1 Definitions	359
12.30.2 LYNKS key wrapping	359
12.31 SSL	. 360
12.31.1 Definitions.	360
12.31.2 SSL mechanism parameters	360
◆ CK SSL3 RANDOM DATA	360
• CK SSL3 MASTER KEY DERIVE PARAMS;	300
CK SSL3 MASTER KEY DERIVE PARAMS PTR	. 361
CK SSL3 KEY MAT OUT; CK SSL3 KEY MAT OUT PTR	
12.31.3 Pre_master key generation	363
12.31.4 Master key derivation	<u>. 363</u>
12.31.5 Master key derivation for Diffie-Hellman	<u>. 364</u>
	365
12.31.7 MD5 MACing in SSL 3.0	. 367
· · · · · · · · · · · · · · · · · · ·	367
12.32 TLS	. 369
•	369
12.32.2 TLS mechanism parameters	
◆ CK_TLS_PRF_PARAMS; CK_TLS_PRF_PARAMS_PTR	
12.32.3 TLS PRF (pseudorandom function)	
12.32.4 Pre_master key generation	
12.32.5 Master key derivation	
12.32.6 Master key derivation for Diffie-Hellman	
12.32.7 Key and MAC derivation	. 373
12.33 WTLS	
12.33.1 Definitions	
12.33.2 WTLS mechanism parameters	
◆ CK_WTLS_RANDOM_DATA; CK_WTLS_RANDOM_DATA_PTR	<u>. 375</u>
◆ CK_WTLS_MASTER_KEY_DERIVE_PARAMS;	
<u>CK_WTLS_MASTER_KEY_DERIVE_PARAMS_PTR</u>	
<u> </u>	<u>. 376</u>
◆ CK WTLS KEY MAT OUT; CK WTLS KEY MAT OUT PTR	377
◆ CK WTLS KEY MAT PARAMS; CK WTLS KEY MAT PARAMS PTR	. 378
12.33.3 Pre master secret key generation for RSA key exchange suite	379
	379
12.33.5 Master secret key derivation for Diffie-Hellman and Elliptic Curve Cryptography	
12.33.6 WTLS PRF (pseudorandom function)	
12.33.7 Server Key and MAC derivation.	
12.33.8 Client key and MAC derivation.	
12.34 MISCELLANEOUS SIMPLE KEY DERIVATION MECHANISMS	. 385

	<u>12.34.1</u>		
	<u>12.34.2</u>	Parameters for miscellaneous simple key derivation mechanisms	385
	◆ CF	K KEY DERIVATION STRING DATA; CK KEY DERIVATION STRING DATA	4 PTR385
		K EXTRACT PARAMS; CK EXTRACT PARAMS PTR	
		Concatenation of a base key and another key	
		Concatenation of a base key and data	
		Concatenation of data and a base key	
	12.34.6	•	
	12.34.7		
		MS	
-		Definitions	
	12.35.2	· · · · · · · · · · · · · · · · · · ·	393
	12.35.3		
		K CMS SIG PARAMS, CK CMS SIG PARAMS PTR	
	12.35.4	CMS signatures	
		OWFISH	
-	12.36.1		
	12.36.2		
	12.36.3	· · ·	
	12.36.4	Blowfish -CBC	
		VOFISH	
-	12.37.1		
	12.37.1		
	12.37.3		
	12.37.4		400
		•	
<u>13</u>	CRYPT	OKI TIPS AND REMINDERS	<u> 405</u>
	13.1 OF	PERATIONS, SESSIONS, AND THREADS.	405
		ULTIPLE APPLICATION ACCESS BEHAVIOR	
-		BJECTS, ATTRIBUTES, AND TEMPLATES	
-		GNING WITH RECOVERY	
•			
<u>A.</u>	MANIF	EST CONSTANTS	<u> 409</u>
_	TOLLEN	A DO CHA EG	
<u>B.</u>	TOKEN	PROFILES	<u> 417</u>
	GOVERNME	NT AUTHENTICATION-ONLY	417
		DIGITAL PACKET DATA	
		FILES.	
_			
<u>C.</u>	COMPA	ARISON OF CRYPTOKI AND OTHER APIS	<u> 419</u>
	FORTEZZ	A CIPG, Rev. 1.52	419
<u>D.</u>	INTELI	LECTUAL PROPERTY CONSIDERATIONS	423
_			
<u>E.</u>		OD FOR EXPOSING MULTIPLE-PINS ON A TOKEN THROUGH CRYPT	
<u>(D)</u>	<u>EPRECAT</u>	ED)	<u> 424</u>
_			
<u>F.</u>	REVISI	ON HISTORY	<u> 425</u>
1	INTRO	DUCTION	1
2.	SCOPE		2
3.		ENCES	3

4.——DE	EFINITIONS	7
5. — SY	MBOLS AND ABBREVIATIONS	 10
6 CI	ENFRAL OVERVIEW	12
0. GI	ENERAL OVERVIEW	1 <i>±</i>
6.1	— Design Goals	12
6.2 —	GENERAL MODEL	13
6.3	LOGICAL VIEW OF A TOKEN	15
6.4	— USERS	16
6.5	— APPLICATIONS AND THEIR USE OF CRYPTOKI	17
6.5	5.1—Applications and processes	17
	5.2 Applications and threads SESSIONS	
6.6	5.1-—Read only session states	19
	5.2—Read/write session states	<u>19</u> 20
	6.3—Permitted object accesses by sessions	= 0
	5.4 Session events	22
0.0	5.5 Session events 5.5 Session handles and object handles.	
	6.6—Capabilities of sessions	
	5.7—Example of use of sessions	
6.7	SECONDARY AUTHENTICATION (DEPRECATED).	26
	FUNCTION OVERVIEW	27
7. SF	CURITY CONSIDERATIONS	30
8.1 8.2	STRUCTURE PACKING POINTER-RELATED MACROS	31 32
- 4 -	- CK PTR	32
<u> </u>		32
-	—CK DECLARE FUNCTION	32
-		32
-	—CK CALLBACK FUNCTION	33
-	— NULL PTR	33
8.3	SAMPLE PLATFORM AND COMPILER DEPENDENT CODE	33
8.3	12 // 0.002	
8.3	3.2—Win16	34
8.3	3.3—Generic UNIX	35
0.— <u>C</u> I	NERAL DATA TVPES	36
9.1	GENERAL INFORMATION	36
-	CK_VERSION; CK_VERSION_PTR	 36
-	<u>CK_INFO; CK_INFO_PTR</u>	37
-	— <u>CK_NOTIFICATION</u>	 38
9.2	— SLOT AND TOKEN TYPES.	38
-	CK_SLOT_ID; CK_SLOT_ID_PTR	38
-		 39
0.2	— <u>CK_TOKEN_INFO; CK_TOKEN_INFO_PTR</u>	 40
9.3	— SESSION TYPES	46
	CK_SESSION_IMINEED, CK_SESSION_IMINEED_IM	46
	— CK_USER_TYPE — CK_STATE	4 0
	- CK_SESSION_INFO: CK_SESSION_INFO_PTR	4/
-	CK DEDDION INFO, CK DEDDION INFO FIR	 47

	OBJECT TYPES	
-	-CK OBJECT HANDLE; CK OBJECT HANDLE PTR	. 48
-	-CK OBJECT CLASS; CK OBJECT CLASS PTR	. 49
_	-CK HW FEATURE TYPE	. 49
_	-CK KEY TYPE	. 49
	-CK CERTIFICATE TYPE	50
	-CK_ATTRIBUTE_TYPE	. 50 -50
4_	-CK_ATTRIBUTE CK_ATTRIBUTE_PTR	. 50 -51
	-CK_DATE	. 51
0.5	-CA_DATE	. <u>57</u>
9.3	-CK MECHANISM TYPE: CK MECHANISM TYPE PTR	. <u>52</u> . <u>52</u>
		. 3∠ _52
-	-CK_MECHANISM; CK_MECHANISM_PTR	
—	- <u>CK_MECHANISM_INFO; CK_MECHANISM_INFO_PTR</u>	. 53
9.6	-FUNCTION TYPES	. 5 4
-	-CK_RV	. 55
-	-CK_NOTIFY	. 55
-	- <u>CK_C_XXX</u>	. 55
-	-CK_FUNCTION_LIST; CK_FUNCTION_LIST_PTR; CK_FUNCTION_LIST_PTR_PTR	. 56
9.7	LOCKING RELATED TYPES	. 58
-	-CK-CREATEMUTEX	. 58
-	-CK ⁻ DESTROYMUTEX	. 58
	-CK_LOCKMUTEX and CK_UNLOCKMUTEX	5.8
	-CK C INITIALIZE ARGS: CK C INITIALIZE ARGS PTR	-60
). 	OBJECTS	. 62
10.1	CREATING, MODIFYING, AND COPYING OBJECTS	. 62 . 63
10.1— 10.1	— Creating, modifying, and copying objects	. 63 . 63
10.1 10.1 10.1	- Creating, Modifying, and Copying Objects - 1 - Creating objects - 2 - Modifying objects	. 63 . 63 . 65
10.1— 10.1 10.1 10.1	CREATING, MODIFYING, AND COPYING OBJECTS 1 Creating objects 2 Modifying objects 3 Copying objects	. 63 . 63 . 65 . 65
10.1— 10.1 10.1 10.1 10.2—	CREATING, MODIFYING, AND COPYING OBJECTS 1 Creating objects 2 Modifying objects 3 Copying objects COMMON ATTRIBUTES	. 63 . 63 . 65 . 65 . 66
10.1— 10.1 10.1 10.1 10.2— 10.3—	CREATING, MODIFYING, AND COPYING OBJECTS 1 Creating objects 2 Modifying objects 3 Copying objects COMMON ATTRIBUTES HARDWARE FEATURE OBJECTS	. 63 . 63 . 65 . 65 . 66
10.1— 10.1 10.1 10.2— 10.3—	CREATING, MODIFYING, AND COPYING OBJECTS 1 Creating objects 2 Modifying objects 3 Copying objects COMMON ATTRIBUTES HARDWARE FEATURE OBJECTS 1 Definitions	. 63 . 63 . 65 . 65 . 66 . 68
10.1— 10.1 10.1 10.2— 10.3— 10.3 10.3	CREATING, MODIFYING, AND COPYING OBJECTS 1 Creating objects 2 Modifying objects 3 Copying objects COMMON ATTRIBUTES HARDWARE FEATURE OBJECTS 1 Definitions 2 Overview	. 63 . 63 . 65 . 65 . 66 . 68 . 68
10.1— 10.1 10.1 10.2— 10.3— 10.3 10.3	CREATING, MODIFYING, AND COPYING OBJECTS 1 Creating objects 2 Modifying objects 3 Copying objects COMMON ATTRIBUTES HARDWARE FEATURE OBJECTS 1 Definitions 2 Overview STORAGE OBJECTS	. 63 . 63 . 65 . 65 . 66 . 68 . 68 . 68
10.1— 10.1 10.1 10.2— 10.3— 10.3— 10.3 10.4— 10.5—	CREATING, MODIFYING, AND COPYING OBJECTS 1 Creating objects 2 Modifying objects 3 Copying objects COMMON ATTRIBUTES HARDWARE FEATURE OBJECTS 1 Definitions 2 Overview STORAGE OBJECTS DATA OBJECTS	. 63 . 63 . 65 . 65 . 66 . 68 . 68
10.1— 10.1 10.1 10.1 10.2— 10.3— 10.3 10.4— 10.5— 10.5	CREATING, MODIFYING, AND COPYING OBJECTS 1 Creating objects 2 Modifying objects 3 Copying objects COMMON ATTRIBUTES HARDWARE FEATURE OBJECTS 1 Definitions 2 Overview STORAGE OBJECTS DATA OBJECTS 1 Definitions	- 63 - 65 - 65 - 66 - 68 - 68 - 68 - 69 - 70
10.1— 10.1 10.1 10.2— 10.3— 10.3 10.4— 10.5— 10.5 10.5	CREATING, MODIFYING, AND COPYING OBJECTS 1	. 63 . 63 . 65 . 65 . 66 . 68 . 68 . 68
10.1— 10.1 10.1 10.1 10.2— 10.3— 10.3 10.4— 10.5— 10.5 10.5 10.6—	CREATING, MODIFYING, AND COPYING OBJECTS 1	. 63 . 65 . 65 . 66 . 68 . 68 . 68 . 69 . 70
10.1— 10.1 10.1 10.1 10.2— 10.3— 10.3 10.3 10.4— 10.5— 10.5 10.6— 10.6—	CREATING, MODIFYING, AND COPYING OBJECTS 1	. 63 . 65 . 65 . 66 . 68 . 68 . 68 . 69 . 70
10.1— 10.1 10.1 10.2— 10.3— 10.3 10.4— 10.5— 10.5 10.5 10.6— 10.6 10.6	CREATING, MODIFYING, AND COPYING OBJECTS 1	. 63 . 63 . 65 . 65 . 68 . 68 . 69 . 70 . 71 . 71
10.1— 10.1 10.1 10.2— 10.3— 10.3 10.4— 10.5— 10.5 10.6— 10.6 10.6 10.7—	CREATING, MODIFYING, AND COPYING OBJECTS 1	. 63 . 63 . 65 . 65 . 68 . 68 . 69 . 70 . 71 . 71
10.1— 10.1 10.1 10.2— 10.3— 10.3 10.4— 10.5— 10.5 10.6— 10.6 10.6 10.7— 10.7	CREATING, MODIFYING, AND COPYING OBJECTS 1 — Creating objects 2 — Modifying objects 3 — Copying objects COMMON ATTRIBUTES HARDWARE FEATURE OBJECTS 1 — Definitions 2 — Overview STORAGE OBJECTS DATA OBJECTS 1 — Definitions 2 — Overview CERTIFICATE OBJECTS 1 — Definitions 2 — Overview KEY OBJECTS L — Definitions	. 63 . 63 . 65 . 65 . 68 . 68 . 69 . 70 . 71 . 71
10.1— 10.1 10.1 10.1 10.2 10.3— 10.3 10.4— 10.5— 10.5— 10.6 10.6 10.6 10.7— 10.7 10.7	CREATING, MODIFYING, AND COPYING OBJECTS 1	. 63 . 63 . 65 . 65 . 66 . 68 . 68 . 69 . 70 . 71 . 71 . 73 . 73
10.1— 10.1— 10.1 10.1 10.2 10.3— 10.3 10.4— 10.5— 10.5— 10.6— 10.6 10.7— 10.7 10.7 10.8—	CREATING, MODIFYING, AND COPYING OBJECTS .! Creating objects	. 63 . 63 . 63 . 65 . 65 . 68 . 68 . 69 . 70 . 71 . 71 . 71 . 73 . 73 . 73
10.1— 10.1 10.1 10.1 10.2— 10.3— 10.3 10.4— 10.5— 10.5 10.6— 10.6— 10.6— 10.7— 10.7 10.7 10.8— 10.9—	CREATING, MODIFYING, AND COPYING OBJECTS .1 — Creating objects .2 — Modifying objects .3 — Copying objects . — COMMON ATTRIBUTES . — HARDWARE FEATURE OBJECTS .1 — Definitions .2 — Overview STORAGE OBJECTS .1 — Definitions .2 — Overview CERTIFICATE OBJECTS .1 — Definitions .2 — Overview CERTIFICATE OBJECTS .1 — Definitions .2 — Overview KEY OBJECTS .1 — Definitions .2 — Overview L. — Definitions .2 — Overview Public KEY OBJECTS PRIVATE KEY OBJECTS	. 63 . 63 . 63 . 65 . 65 . 68 . 68 . 69 . 70 . 71 . 71 . 73 . 73 . 73 . 75
10.1— 10.1 10.1 10.1 10.2— 10.3— 10.3 10.4— 10.5— 10.5 10.6— 10.6 10.7— 10.7 10.8— 10.9— 10.10—	Creating, modifying, and copying objects .1 — Creating objects .2 — Modifying objects .3 — Copying objects . — Common attributes . — Hardware Feature Objects .1 — Definitions .2 — Overview . Storage Objects .1 — Definitions .2 — Overview . — Certificate objects .1 — Definitions .2 — Overview Certificate objects .1 — Definitions .2 — Overview Key objects .1 — Definitions .2 — Overview Key objects .1 — Definitions .2 — Overview Public key objects Private key objects Private key objects Secret key objects	. 63 . 63 . 63 . 65 . 65 . 68 . 68 . 69 . 70 . 71 . 71 . 71 . 73 . 73 . 73 . 75 . 76 . 78
10.1— 10.1— 10.1 10.2— 10.3— 10.3 10.4— 10.5— 10.5 10.6— 10.6 10.7— 10.7 10.8— 10.10— 10.11—	CREATING, MODIFYING, AND COPYING OBJECTS 1	. 63 . 63 . 63 . 65 . 65 . 68 . 68 . 69 . 70 . 71 . 71 . 71 . 73 . 73 . 75 . 76 . 78 . 82
10.1— 10.1— 10.1 10.2— 10.3— 10.3 10.4— 10.5— 10.5 10.6— 10.6 10.7— 10.7 10.8— 10.9— 10.10— 10.11— 10.11—	CREATING, MODIFYING, AND COPYING OBJECTS 1	. 63 . 63 . 63 . 65 . 65 . 68 . 68 . 69 . 70 . 71 . 71 . 73 . 73 . 73 . 75 . 76 . 82 . 82
10.1— 10.1 10.1 10.1 10.2 10.3— 10.3 10.4— 10.5— 10.5 10.6— 10.6 10.7 10.7 10.7 10.8 10.9 10.10— 10.11 10.11 10.11	Creating, Modifying, And Copying Objects .!— Creating objects	. 63 . 63 . 65 . 65 . 66 . 68 . 68 . 69 . 70 . 71 . 71 . 71 . 73 . 73 . 75 . 76 . 82 . 82 . 82
10.1— 10.1 10.1 10.2 10.3— 10.3 10.4— 10.5— 10.5 10.6— 10.6 10.7— 10.7 10.8— 10.10— 10.11— 10.11— 10.12— 10.12—	CREATING, MODIFYING, AND COPYING OBJECTS .! — Creating objects — Modifying objects — Copying objects — Common attributes — Definitions	. 63 . 63 . 63 . 65 . 65 . 68 . 68 . 69 . 70 . 70 . 71 . 71 . 73 . 73 . 73 . 73 . 75 . 82 . 82 . 82 . 83
10.1— 10.1— 10.1 10.2— 10.3— 10.3 10.4— 10.5— 10.6— 10.6 10.7— 10.7 10.8— 10.9— 10.10— 10.11— 10.11— 10.11— 10.12— 10.12— 10.11— 10.12— 10.14— 10.12— 10.14— 10.14— 10.15— 10.14— 10.15— 10.16—	CREATING, MODIFYING, AND COPYING OBJECTS .! Creating objects .2 — Modifying objects .3 — Copying objects . COMMON ATTRIBUTES HARDWARE FEATURE OBJECTS .! Definitions .2 — Overview STORAGE OBJECTS DATA OBJECTS .! Definitions .2 — Overview	. 63 . 63 . 63 . 65 . 65 . 68 . 68 . 69 . 70 . 70 . 71 . 71 . 73 . 73 . 73 . 73 . 75 . 82 . 82 . 82 . 83
10.1— 10.1— 10.1 10.2 10.3— 10.3 10.4— 10.5— 10.6 10.6 10.7— 10.7 10.8— 10.9— 10.10— 10.11— 10.11— 10.12— 10.12— 10.12— 10.12— 10.14— 10.12— 10.14— 10.12— 10.14— 1	CREATING, MODIFYING, AND COPYING OBJECTS .! — Creating objects — Modifying objects — Copying objects — Common attributes — Definitions	. 63 . 63 . 63 . 65 . 65 . 68 . 68 . 69 . 70 . 70 . 71 . 71 . 73 . 73 . 73 . 73 . 75 . 82 . 82 . 82 . 83

11.1—FUNCTION RETURN VALUES.	85
11.1.1—Universal Cryptoki function return values	85
11.1.2——Cryptoki function return values for functions that use a session handle	86
11.1.3 — Cryptoki function return values for functions that use a token	87
11.1.4——Special return value for application supplied callbacks	87
11.1.5—Special return values for mutex-handling functions	88
11.1.6—All other Cryptoki function return values	88
11.1.7—More on relative priorities of Cryptoki errors	96
11.1.8 Error code "gotchas"	96
11.2—Conventions for functions returning output in a variable length buffer.	96
11.3—DISCLAIMER CONCERNING SAMPLE CODE.	97
11.4 GENERAL PURPOSE FUNCTIONS	98
← C Initialize	98
← C Finalize	99
← C GetInfo	100
◆ C GetFunctionList	101
11.5 SLOT AND TOKEN MANAGEMENT FUNCTIONS	102
C GetSlotList	102
◆ C GetSlotInfo	104
← C_GetTokenInfo ← C GetTokenInfo	104 104
	107
◆ C_WaitForSlotEvent	 105
◆ C_GetMechanismList	 106
◆ C_GetMechanismInfo	 108
<u> </u>	 108
<u> </u>	 110
◆ C_SetPIN	 111
1.6 Session management functions	113
← C OpenSession	113
← C CloseSession	114
← C_CloseAllSessions	115
← C GetSessionInfo	116
◆ — C GetOperationState	
← C SetOperationState	
◆ C Login	121
◆ C Logout.	122
1.7—OBJECT MANAGEMENT FUNCTIONS	124
◆ C_CreateObject	124
◆ — C_CopyObject	 126
← C_DestroyObject	 127
<u> </u>	<i>128</i>
◆ C_GetAttributeValue	129
◆ C SetAttributeValue	131
	132
← C FindObjects	133
◆ C FindObjectsFinal	134
1.8—ENCRYPTION FUNCTIONS	135
◆ C EncryptInit	135
◆—C Encrypt	136
JF	130 137
◆ C_EncryptUpdate	
◆ C_EncryptFinal	137
1.9 DECRYPTION FUNCTIONS	140
◆ C_DecryptInit	140
◆ C Decrypt	 141

_	-C DecryptUpdate	142
*	-C DecryptFinal	 142
11.10	-MESSAGE DIGESTING FUNCTIONS	145
_	-C DigestInit	145
	-C Digest	145
	-C. Digast Undata	146
	-C DigestKey	147
•	-C DigestFinal	147
11-11	-C_ <i>Digestrinal</i> -Signing and MACing functions.	140
11.11		149
*	-C_SignInit	 149
*	-C_ Sign	 150
*	-C_ SignUpdate	 151
*	-C_SignFinal	 151
*	-C_ SignRecoverInit	152
*	-C SignRecover	
11.12	-Functions for verifying signatures and MACs	155
*	-C VerifyInit	155
		156
	-C VerifyUpdate	
	-C VerifyFinal	157
•	C_rergyr mar -C_VerifyRecoverInit	158
-		100
4	-C_ <i>VerifyRecover</i> -Dual-function cryptographic functions	159
11.13 —		161
*	-C_DigestEncryptUpdate	 161
*	-C_DecryptDigestUpdate	 163
*	-C_SignEncryptUpdate	 167
*	-C DecryptVerifyUpdate	 169
11.14 —	-KEY MANAGEMENT FUNCTIONS	173
*	-C GenerateKey	173
	 C GenerateKeyPair	174
	-C WrapKey	176
	-C UnwrapKey	178
<u> </u>	-C DeriveKey	170
11.15	-C_ <i>Deriverey</i> -Random number generation functions	183
11.13		
*	-C_SeedRandom	 183
<u> </u>	-C_GenerateRandom	 183
11.16	PARALLEL FUNCTION MANAGEMENT FUNCTIONS	185
-	-C_GetFunctionStatus	 185
*	-C_CancelFunction	185
11.17 —	-CALLBACK FUNCTIONS.	 186
11.17	7.1-Surrender callbacks	 186
11.17	7.2—Vendor-defined callbacks	 186
10 34	FCHANISMS	107
12. ——M	ECHANISMS	187
12.1	OBJECT DEFINITIONS	192
12.2	-PARAMETER DEFINITIONS	192
12.2	I——Parameters for miscellaneous simple key derivation mechanisms	192
	CK KEY DERIVATION STRING DATA: CK KEY DERIVATION STRING DAT	172 <u>4. PTR192</u>
12 3	-X509	193
12.3	1—Definitions	103
12.3. 12.2	2 Y 500 Public Key certificate objects	193 104
12.3.	2 M. 509 Tubile Rey certificate objects	194
12.3.	3 WTLS public key certificate objects	
12.3.	4 X.309 attribute certificate objects	 197

2.4 RS/	A—Definitions	199 199
12.7.1	RSA public key objects	
12.4.3	RSA private key objects.	
12.4.5	PKCS #1 RSA key pair generation	202
12.1.1	—X9.31 RSA key pair generation	202
12.4.5	-PKCS #1 v1.5 RSA	203
12.4.7	PKCS #1 RSA OAEP mechanism parameters	
	RSA PKCS MGF TYPE; CK RSA PKCS MGF TYPE PTR	205
-	RSA PKCS OAEP SOURCE TYPE: CK RSA PKCS OAEP SOURCE TYPE	205 PE PTR205
	_RSA_PKCS_OAEF_SOORCE_FITE, CK_RSA_PKCS_OAEF_SOORCE_FITE _RSA_PKCS_OAEP_PARAMS: CK_RSA_PKCS_OAEP_PARAMS_PTR	206
12 / 0		200
12.4.0 12.4.9		
	RSA PKCS PSS PARAMS: CK RSA PKCS PSS PARAMS PTR	
12 4 10		
12.4.10 12.4.11	11100 //110011 00	208 209
12.4.11	— ISO/IEC 9796 RSA	
12.4.12	—X.509 (raw) RSA	210
12.4.13	ANSI XO.31 RSA	211
12.4.14—	—PKCS #1 v1.5 RSA signature with MD2, MD5, SHA-1, SHA-256, SHA-384, S	SHA-512,
) 128 or RIPE MD 160	212
	PKCS #1 RSA PSS signature with SHA 1, SHA 256, SHA 384 or SHA 512	213
12.4.16		214
.5 DS/		 215
12.5.1 —	29,	215
12.5.2	Don phone key objects	215
12.5.3 —	2 str p. v. use ney objects	216
12.5.4	- ~ warmer P are annotated a september 1	217
12.5.5	- 2 11-) F 11-1 8-11-1	 218
12.5.6	= ~==	 218
12.5.7	—DSA without hashing	<u>219</u>
12.5.8	—DSA with SHA-1	219
12.5.9	-FORTEZZA timestamp	 220
	HPTIC CURVE	221
12.6.1 —	—EC Signatures	222
12.6.2	—Definitions	223
12.6.3	—ECDSA public key objects	223
12.6.4	-Elliptic curve private key objects	224
12.6.5	—Elliptic curve key pair generation	 225
12.6.6	—ECDSA without hashing	 226
12.6.7	—ECDSA with SHA-1	 227
12.6.8	EC mechanism parameters	227
12.6.9	Elliptic curve Diffie Hellman key derivation	230
12.6.10	Elliptic curve Diffie-Hellman with cofactor key derivation	23 <i>1</i>
12.6.11	—Elliptic curve Menezes Qu Vanstone key derivation	232
	FIE HELLMAN	233
12.7.1	—Definitions	233
12.7.2	Diffie Hellman public key objects.	
12.7.3	—X9.42 Diffie-Hellman public key objects	
12.7.4 12.7.4	— Diffie Hellman private key objects	
12.7.5 12.7.5	—X9.42 Diffie Hellman private key objects	235
12.7.6	Diffie Hellman domain parameter objects	230 237
12.7.7 12.7.7	X9.42 Diffie Hellman domain parameters objects	237 238
12.7.8 12.7.8	PKCS #3 Diffie-Hellman key pair generation	230 239
12.7.9	PKCS #3 Diffie Hellman domain parameter generation	239 239
12.7.10	PKCS #3 Diffie Hellman kev derivation	
12./.10	TACS IS DINC HEIMAN KEV UCTIVATION	

12.8 X9.	12 Diffie Hellman	 242
12.8.1	—Definitions	242
1282	X9.42 Diffie-Hellman mechanism parameters.	242
12.0.2	X9 42 DHI DERIVE PARAMS CK X9 42 DHI DERIVE PARAMS PTR	
	X9 42 DH2 DERIVE PARAMS CK X9 42 DH2 DERIVE PARAMS PTR	244
	= - =	
<i>◆</i> — <i>CK</i> _	<u>X9_42_MQV_DERIVE_PARAMS, CK_X9_42_MQV_DERIVE_PARAMS_PTR</u>	245
12.8.3	—X9.42 Diffie-Hellman key pair generation	 246
12.8.4	—X9.42 Diffie Hellman domain parameter generation	 247
12.8.5 —	–X9.42 Diffie Hellman key derivation	247
12.8.6	–X9.42 Diffie Hellman hybrid key derivation	248
1287	-X9.42 Diffie Hellman Menezes Qu Vanstone key derivation	249
12.017	\	251
12.9 1 12.9 1		251 251
12.7.1	- y	
12.9.2	KEA mechanism parameters	251
<u> </u>	KEA_DERIVE_PARAMS; CK_KEA_DERIVE_PARAMS_PTR	251
12.9.3	—KEA public key objects	 252
12.9.4	–KEA private key objects	 252
12.9.5	KEA key pair generation.	254
12.9.6	-KEA kev derivation	254
	APPING/UNWRAPPING PRIVATE KEYS	256
	IERIC SECRET KEY	260
12.11 GEN		260
12.11.1	-Definitions	
12.11.2	—Generic secret key objects	 260
12.11.3 —	Generic secret key generation	 261
	AC MECHANISMS	 261
12.13—RC2)	 262
12.13.1	—Definitions	262
	RC2 mechanism parameters	262
	RC2 PARAMS; CK RC2 PARAMS PTR	262
	'	
	RC2_CBC_PARAMS; CK_RC2_CBC_PARAMS_PTR	 262
<i>◆CK</i> _	RC2_MAC_GENERAL_PARAMS; CK_RC2_MAC_GENERAL_PARAMS_PTR	 263
12.13.3	-RC2 secret key objects	 263
12.13.4	–RC2 key generation	264
12.13.5	–RC2-ECB	264
12 13 6	-RC2 CBC	265
12.13.7		266
	General-length RC2-MAC	267
12.13.0	DC2 MAG	
		 268
12.14 RC		 269
12.14.1 —	-Definitions.	 269
12.14.2	RC4 secret key objects	 269
12.14.3	RC4 key generation	 269
	RC4 mechanism	 270
	5	271
		271
	= -7	
	RC5 secret key objects	271
	RC5 mechanism parameters	 272
<i>◆ CK</i>	RC5_PARAMS; CK_RC5_PARAMS_PTR	
 CK	RC5 CBC PARAMS; CK RC5 CBC PARAMS PTR	 272
CV	RC5 MAC GENERAL PARAMS: CK RC5 MAC GENERAL PARAMS PTR	
_	RC5 key generation.	273
	-RC5 ECB	 274
12.15.6	RC5 CBC	 275
12.15.7 —	—RC5 CBC with PKCS padding	 276

12.15.8	-General length RC5 MAC	 277
	-RC5 MAC	277
12.16 AES	3	 278
12.16.1	-Definitions	278
12.16.2	—AES secret key objects	278
12.16.3	AES key generation	279
12.16.4	-AES ECB	279
	-AES-CBC	
12.16.6		281
	General length AES MAC	282
	-AES MAC	283
	FERAL BLOCK CIPHER	284
12.17.1	Definitions.	284
12.17.2		284 285
	— DES secret key objects	203 286
	-CAST secret key objects	
	- CAST3 secret key objects	287
12.17.5	-CAST128 (CAST5) secret key objects	287
12.17.6	-IDEA secret key objects	288
	-CDMF secret key objects	 289
	— mechanism parameters	 289
	_MAC_GENERAL_PARAMS; CK_MAC_GENERAL_PARAMS_PTR	289
	—General block cipher key generation	 290
12.17.10	General block cipher ECB	 290
	General block cipher CBC	 291
	—General block cipher CBC with PKCS padding	 292
12.17.13 -	—General length general block cipher MAC	 293
12.17.14	General block cipher MAC	 29 4
12.18 KEY	DES & AES	295
12.18.1	—Definitions	 295
12.18.2	Mechanism Parameters	 295
12.18.3	—Mechanism Description	296
12.19 Dot	JBLE AND TRIPLE LENGTH DES	297
12.19.1	—Definitions	297
	–DES2 secret key objects	297
	DES3 secret key objects	298
	—Double length DES key generation	299
	Triple length DES Order of Operations	299
	Triple length DES in CBC Mode	
12.17.0	—DES and Triple length DES in OFB Mode	300
12.17.7	DES and Triple length DES in CFB Mode	300
12.17.0 12.17.0	PIACK	300
12.20 SKI		302
12.20.1	— Definitions — SKIP JACK secret key objects	302
12.20.2		302 304
12.20.3	- SKIPJACK Mechanism parameters	 304
◆ CK	SKIPJACK_PRIVATE_WRAP_PARAMS;	• •
CK_SKIP	JACK_PRIVATE_WRAP_PARAMS_PTR	 304
<i>◆</i> — <i>CK</i> _	<u>SKIPJACK_RELAYX_PARAMS; CK_SKIPJACK_RELAYX_PARAMS_PTR</u>	 305
12.20.4 —	—SKIPJACK key generation	<i>306</i>
12.20.5		 306
12.20.6	-SKIPJACK-CBC64	307
12.20.7	SKIPJACK OFB64	307
12.20.8	SKIPJACK-CFB64	 30 8
12.20.9	—SKIPJACK-CFB32	308
12.20.10 -	— <u>SKIPJACK-CFB16</u>	309
12 20 11-	-SKIPJACK CFB8	300

12.20.12	-SKIPJACK WRAP	310
12.20.13	<u> -SKIPJACK PRIVATE WRAP</u>	310
12.20.14		310
	FON	
	-Definitions	
	BATON secret key objects.	
	BATON key generation	
12.21.3	BATON Rey generation	212
	BATON-ECB96	
	-BATON CBC128	313
	-BATON COUNTER	
12.21.8	BATON SHUFFLE	
12.21.9	-BATON WRAP	
	HPER	
12.22.1 —	-Definitions	316
12.22.2	-JUNIPER secret key objects	316
12.22.3	JUNIPER key generation	317
12.22.4	-JUNIPER-ECB128	317
12.22.5	-JUNIPER-CBC128	318
12 22 6	-JUNIPER COUNTER	318
12.22.0	JUNIPER SHUFFLE	
12.22.7	-JUNIPER WRAP	310
	2	
	2 — Definitions	
12.23.2	–MD2 digest	 320
	General length MD2 HMAC	
	−MD2 HMAČ	
	MD2 key derivation	
	5	
12.24.1	-Definitions.	323
12.24.2	– MD5 digest	 323
12.24.3	-General length MD5 HMAC	323
12.24.4	-MD5-HMAC	 324
12.24.5	MD5 key derivation	324
12.25—SH/		326
12 25 1		326
12 25 2	-Definitions. -SHA-1 digest	326
12.25.2	General-length SHA-1-HMAC	326
12.25.5	SHA-1-HMAC	327
	SHA-1 key derivation	
12.20 SH/	A 256	328
	Definitions.	
12.26.2	SHA-256 digest	328
	General length SHA-256-HMAC	
	—SHA-256-HMAC	
	SHA-256 key derivation	
12.27—SH/		
12.27.1	-Definitions	330
	-SHA-384 digest	
	General length SHA 384 HMAC	
	-SHA-384-НМАС	
12.27.5	SHA 384 key derivation	
	\-512	
12 28 1	Definitions.	331
12.28.2	−SHA-512 digest	331
12.20.2	DITT 512 Wigest	 331

12.28.3	General length SHA 512 HMAC	<u>. 331</u>
12.28.4	— SHA-512-HMAC	. 332
12.28.5	—SHA-512 key derivation	<u>. 332</u>
12.29 FAS		. 333
12 20 1	—Definitions	. 333
12.20.1	FASTHASH digest	. 333 . 333
12.27.2 12.30 PK	CS #5 AND PKCS #5 STYLE PASSWORD BASED ENCRYPTION (PBE)	. 334 . 334
12.30 1 K		. 334 . 334
12.30.1	— Definitions.	
12.30.2	Password-based encryption/authentication mechanism parameters	. 334
	PBE_PARAMS; CK_PBE_PARAMS_PTR	. 334
	MD2_PBE for DES_CBC	. 335
12.30.4	—MD5 PBE for DES CBC	. 335
12.30.5	—MD5 PBE for CAST CBC	. 335
12.30.6	MD5-PBE for CAST3-CBC	. 336
12.30.7 —	MD5-PBE for CAST128-CBC (CAST5-CBC).	. 336
12.30.8	—SHA-1-PBE for CAST128-CBC (CAST5-CBC)	. 336
	PKCS #5 PBKDF2 key generation mechanism parameters	
	PKCS5 PBKD2 PSEUDO RANDOM FUNCTION TYPE:	
	S5 PBKD2 PSEUDO RANDOM FUNCTION TYPE PTR	. 337
	-PKCS5_PBKDF2_SALT_SOURCE_TYPE;	. 337
-		227
	S5_PBKDF2_SALT_SOURCE_TYPE_PTR	. 337
<i>◆</i> — <i>CK</i>	_PKCS5_PBKD2_PARAMS; CK_PKCS5_PBKD2_PARAMS_PTR	. 338
12.30.10 -	PKCS #5 PBKD2 key generation	. 339
	CS #12 PASSWORD BASED ENCRYPTION/AUTHENTICATION MECHANISMS	. 340
12.31.1 —	—SHA 1-PBE for 128 bit RC4.	. 341
12.31.2	—SHA-1-PBE for 40-bit RC4	. 341
12.31.3	—SHA-1-PBE for 3-key triple-DES-CBC	342
	—SHA-1-PBE for 2-key triple-DES-CBC	. 342
	—SHA-1-PBE for 128-bit RC2-CBC	. 312 . 342
12.31.5	—SHA-1-PBE for 40-bit RC2-CBC	. 343
12.31.7	—SHA-1-PBA for SHA-1-HMAC	. 343 . 343
	E MD	. 343 . 344
12.32 KIF		
12.32.1	Definitions	. 344
12.32.2	—RIPE MD 128 digest	. 344
12.32.3 —	General length RIPE MD 128 HMAC	. 344
12.32.4	—RIPE MD 128 HMAC	. 345
12.32.5	—RIPE MD 160	. 345
12.32.6	—General-length RIPE-MD 160-HMAC	. 345
12.32.7 —	— RIPE MD 160 HMAC	. 346
12.33 SET		. 347
12.33.1	—Definitions	. 347
12 33 2	—SET mechanism parameters	347
	KEY WRAP SET OAEP PARAMS: CK KEY WRAP SET OAEP PARAMS PTR	317
12 22 2		. 347 347
12.33.3 12.34 I.V	7 77 87	. 347 349
12.34 LY		
12.34.1	—Definitions	. 349
12.34.2	—LYNKS key wrapping	. 349
12.35 SSI	J	. 350
12.35.1 —	—Definitions.	. 350
12.35.2	—SSL mechanism parameters	. 350
<i>◆</i> — <i>CK</i>	SSL3 RANDOM DATA	. 350
<u> ← CK</u>	SSL3 MASTER KEY DERIVE PARAMS:	
CK SSL3	MASTER KEY DERIVE PARAMS PTR	351
e11_55 20	SCI 2 KEV MAT OUT: CK SCI 2 KEV MAT OUT PTR	. 351 - 351
	NAMES AND TOWNS AND ADDRESS AN	

<i>◆CK</i>	<u> SSL3 KEY MAT PARAMS; CK SSL3 KEY MAT PARAMS PTR</u>	 352
12.35.3	— Pre-master key generation	 353
12.35.4	—Master key derivation	 353
12.35.5	— Master key derivation for Diffie Hellman	354
		 355
	—MD5 MACing in SSL 3.0	357
	SHA 1 MACing in SSL 3.0	357
12.36—TL		359
12.36.1	— Definitions	359
12.36.2		359
	TLS PRF PARAMS; CK TLS PRF PARAMS PTR	359
12.36.3 —	-= (r	 360
12.36.4	= - =	 360
12.36.5 —	=:=====================================	 361
	— Master key derivation for Diffie Hellman	 362
	—Key and MAC derivation	 363
12.37—WT	LS	 365
12.37.1	—Definitions	 365
12.37.2 —	—WTLS mechanism parameters	 365
← CK		365
CK WTI	S_MASTER_KEY_DERIVE_PARAMS_PTR	366
		 366
	<u>-WTLS_KEY_MAT_OUT; CK_WTLS_KEY_MAT_OUT_PTR</u>	
		 368
12.37.3		 369
12.37.4	—Master secret key derivation	 369
12.37.5 12.37.5	—Master secret key derivation for Diffie Hellman and Elliptic Curve Cryptography	 370
<u> 12 37 6 </u>	<u> WTIS PRF (pseudorandom function)</u>	 371
12.37.7 —	Server Key and MAC derivation	 372
12.37.8	— Client key and MAC derivation.	373
	SCELLANEOUS SIMPLE KEY DERIVATION MECHANISMS	375
12 38 1	— Definitions	 375
	— Parameters for miscellaneous simple key derivation mechanisms	
	KEY DERIVATION STRING DATA; CK KEY DERIVATION STRING DATA	
	EXTRACT PARAMS; CK EXTRACT PARAMS PTR	
	Concatenation of a base key and another key	
12.38.4	Concatenation of a base key and data	 3//
12.38.5	— Concatenation of data and a base key	 378
12.38.6	—XORing of a key and data	 379
12.38.7 —	Extraction of one key from another key	 380
12.39 CN	<u>IS</u>	 382
12.39.1	—Definitions	 382
12.39.2	—CMS Signature Mechanism Objects	 382
12.39.3 —	—CMS mechanism parameters	 383
<u> </u>	CMS SIG PARAMS CK CMS SIG PARAMS PTR	 383
12 30 4	- CMS signatures	 384
12.55.4 12.40 BL	OMFISH	386
12.10 1	D. A	 386
12.40.1	DI OWEICH govern how abjects	 386
12.40.2	BLOWFISH secret key objects	
12.40.3	Blowfish key generation	 387
	Blowfish CBC	 387
12.41 TW	OFISH	388
12.41.1 -	—Definitions	 388

12.41.2	—Twofish secret key objects	<u></u>
12.41.3 —	—Twofish key generation	389
12.41.4	Twofish -CBC	389
13. TOKI	EN MANAGEMENT OBJECTS	390
13.1 HA	RDWARE FEATURE OBJECTS.	390
13.1.1	—Clock	
13.1.1.1 -		
	—Monotonic Counter Objects	
	—Definition	
	—Description	
13.1.3	User Interface Objects	
13.1.3.1 -	— Definition	
13.1.3.2 -	— Description	
14.—CRYP	PTOKI TIPS AND REMINDERS	
	ERATIONS, SESSIONS, AND THREADS	
	JETIPLE APPLICATION ACCESS BEHAVIOR	
14.3 OB.	JECTS, ATTRIBUTES, AND TEMPLATES	395
	NING WITH RECOVERY	
A.—MANIFI	EST CONSTANTS	397
R.—TOKEN	PROFILES.	405
b. TOREN	TROTTLES	
C.—COMPA	RISON OF CRYPTOKI AND OTHER APIS	407
D.—INTELL	ECTUAL PROPERTY CONSIDERATIONS	411
	DD FOR EXPOSING MULTIPLE PINS ON A TOKEN ED)	
	,	
F.—REVISIO	ON HISTORY	413
List of Fig	ures	
	, 	
FIGURE 1, G	ENERAL CRYPTOKI MODEL	14
FIGURE 2, OF	DIEGE HER ADGINA	1.0
	BJECT HIERARCHY	
FIGURE 3 RE	BJECT HIERARCHY EAD-ONLY SESSION STATES	
	EAD-ONLY SESSION STATES	20
FIGURE 4, RE	EAD-ONLY SESSION STATESEAD/WRITE SESSION STATES	
FIGURE 4, REFIGURE 5, OF	EAD-ONLY SESSION STATESEAD/WRITE SESSION STATES	
FIGURE 4, RE FIGURE 5, OE FIGURE 1, GE	EAD-ONLY SESSION STATES EAD/WRITE SESSION STATES BJECT ATTRIBUTE HIERARCHY ENERAL CRYPTOKI MODEL	
FIGURE 4, REFIGURE 5, OFFIGURE 1, GIFFIGURE 2, OFFIGURE 2, OFFIGURE 2	EAD-ONLY SESSION STATES EAD/WRITE SESSION STATES BJECT ATTRIBUTE HIERARCHY ENERAL CRYPTOKI MODEL BJECT HIERARCHY	
Figure 4, Re Figure 5, Oe Figure 1, Gi Figure 2, Or Figure 3, Re	EAD-ONLY SESSION STATES EAD/WRITE SESSION STATES BJECT ATTRIBUTE HIERARCHY ENERAL CRYPTOKI MODEL BJECT HIERARCHY EAD ONLY SESSION STATES	
Figure 4, Re Figure 5, Or Figure 1, Gr Figure 2, Or Figure 3, Re Figure 4, Re	EAD-ONLY SESSION STATES EAD/WRITE SESSION STATES BJECT ATTRIBUTE HIERARCHY ENERAL CRYPTOKI MODEL BJECT HIERARCHY EAD-ONLY SESSION STATES EAD/WRITE SESSION STATES	
Figure 4, Re Figure 5, Or Figure 1, Gr Figure 2, Or Figure 3, Re Figure 4, Re	EAD-ONLY SESSION STATES EAD/WRITE SESSION STATES BJECT ATTRIBUTE HIERARCHY ENERAL CRYPTOKI MODEL BJECT HIERARCHY EAD ONLY SESSION STATES	
FIGURE 4, REFIGURE 5, OFFIGURE 2, OFFIGURE 3, REFIGURE 4, REFIGURE 5, OFFIGURE	EAD-ONLY SESSION STATES EAD/WRITE SESSION STATES BJECT ATTRIBUTE HIERARCHY ENERAL CRYPTOKI MODEL BJECT HIERARCHY EAD-ONLY SESSION STATES BJECT ATTRIBUTE HIERARCHY BJECT ATTRIBUTE HIERARCHY	
FIGURE 4, REFIGURE 5, OF FIGURE 2, OF FIGURE 3, REFIGURE 4, REFIGURE 5, OF List of Tal	EAD-ONLY SESSION STATES EAD-WRITE SESSION STATES BJECT ATTRIBUTE HIERARCHY ENERAL CRYPTOKI MODEL BJECT HIERARCHY EAD-ONLY SESSION STATES BJECT ATTRIBUTE HIERARCHY BJECT ATTRIBUTE HIERARCHY	
FIGURE 4, REFIGURE 5, OFFIGURE 2, OFFIGURE 3, REFIGURE 4, REFIGURE 5, OFFIGURE	EAD-ONLY SESSION STATES EAD/WRITE SESSION STATES BJECT ATTRIBUTE HIERARCHY ENERAL CRYPTOKI MODEL BJECT HIERARCHY EAD-ONLY SESSION STATES BJECT ATTRIBUTE HIERARCHY BJECT ATTRIBUTE HIERARCHY	20 21 62 14 15 20 21 62

TABLE 3, CHARACTER SET	12
TABLE 4, READ-ONLY SESSION STATES	20
TABLE 5, READ/WRITE SESSION STATES	
TABLE 6, ACCESS TO DIFFERENT TYPES OBJECTS BY DIFFERENT TYPES OF SESSIONS	22
TABLE 7, SESSION EVENTS	
TABLE 8, SUMMARY OF CRYPTOKI FUNCTIONS	27
TABLE 9, MAJOR AND MINOR VERSION VALUES FOR PUBLISHED CRYPTOKI SPECIFICATION	ONS37
TABLE 10, SLOT INFORMATION FLAGS	
TABLE 11, TOKEN INFORMATION FLAGS	42
TABLE 12, SESSION INFORMATION FLAGS	<u>48</u>
TABLE 13, MECHANISM INFORMATION FLAGS	<u>54</u>
TABLE 14, C_INITIALIZE PARAMETER FLAGS.	<u>61</u>
TABLE 15, COMMON FOOTNOTES FOR OBJECT ATTRIBUTE TABLES	66
TABLE 16, COMMON OBJECT ATTRIBUTES	<u>67</u>
TABLE 17, HARDWARE FEATURE COMMON ATTRIBUTES	68
TABLE 18, CLOCK OBJECT ATTRIBUTES	69
TABLE 19, MONOTONIC COUNTER ATTRIBUTES	69
TABLE 20, USER INTERFACE OBJECT ATTRIBUTES	<u>71</u>
TABLE 21, COMMON STORAGE OBJECT ATTRIBUTES	73
TABLE 22, DATA OBJECT ATTRIBUTES	
TABLE 23, COMMON CERTIFICATE OBJECT ATTRIBUTES	
TABLE 24, X.509 CERTIFICATE OBJECT ATTRIBUTES.	
TABLE 25: WTLS CERTIFICATE OBJECT ATTRIBUTES.	
TABLE 26, X.509 ATTRIBUTE CERTIFICATE OBJECT ATTRIBUTES	
TABLE 27, COMMON KEY ATTRIBUTES	
TABLE 28, COMMON PUBLIC KEY ATTRIBUTES	
TABLE 29, MAPPING OF X.509 KEY USAGE FLAGS TO CRYPTOKI ATTRIBUTES FOR PUBL	
KEYS.	
TABLE 30, COMMON PRIVATE KEY ATTRIBUTES.	
TABLE 31, COMMON SECRET KEY ATTRIBUTES	
TABLE 32, COMMON DOMAIN PARAMETER ATTRIBUTES	
TABLE 33, COMMON MECHANISM ATTRIBUTES	
TABLE 34, MECHANISMS VS. FUNCTIONS.	
TABLE 40, RSA PUBLIC KEY OBJECT ATTRIBUTES	
TABLE 41, RSA PRIVATE KEY OBJECT ATTRIBUTES	
TABLE 42, PKCS #1 v1.5 RSA: KEY AND DATA LENGTH	
TABLE 43, PKCS #1 MASK GENERATION FUNCTIONS	
TABLE 44, PKCS #1 RSA OAEP: ENCODING PARAMETER SOURCES	
TABLE 45, PKCS #1 RSA OAEP: KEY AND DATA LENGTH	
TABLE 46, PKCS #1 RSA PSS: KEY AND DATA LENGTH	
TABLE 47, ISO/IEC 9796 RSA: KEY AND DATA LENGTH.	
TABLE 48, X.509 (RAW) RSA: KEY AND DATA LENGTH	
TABLE 49, ANSI X9.31 RSA: KEY AND DATA LENGTH	
TABLE 50, PKCS #1 v1.5 RSA SIGNATURES WITH VARIOUS HASH FUNCTIONS: KEY A	
Data Length.	<u>222</u>

TABLE 51, PKCS #1 RSA PSS SIGNATURES WITH VARIOUS HASH FUNCTIONS: KEY	<u>And</u>
Data Length.	
TABLE 52, ANSI X9.31 RSA SIGNATURES WITH SHA-1: KEY AND DATA LENGTH	223
TABLE 53, DSA PUBLIC KEY OBJECT ATTRIBUTES.	224
TABLE 54, DSA PRIVATE KEY OBJECT ATTRIBUTES.	
TABLE 55, DSA DOMAIN PARAMETER OBJECT ATTRIBUTES	
TABLE 56, DSA: KEY AND DATA LENGTH	
TABLE 57, DSA WITH SHA-1: KEY AND DATA LENGTH	
TABLE 58, FORTEZZA TIMESTAMP: KEY AND DATA LENGTH	
TABLE 59, MECHANISM INFORMATION FLAGS	
TABLE 60, ELLIPTIC CURVE PUBLIC KEY OBJECT ATTRIBUTES.	
TABLE 61, ELLIPTIC CURVE PRIVATE KEY OBJECT ATTRIBUTES	
TABLE 62, ECDSA: KEY AND DATA LENGTH	
TABLE 63, ECDSA WITH SHA-1: KEY AND DATA LENGTH	
TABLE 64, EC: KEY DERIVATION FUNCTIONS.	236
TABLE 65, DIFFIE-HELLMAN PUBLIC KEY OBJECT ATTRIBUTES	
TABLE 66, X9.42 DIFFIE-HELLMAN PUBLIC KEY OBJECT ATTRIBUTES	
TABLE 67, DIFFIE-HELLMAN PRIVATE KEY OBJECT ATTRIBUTES	
TABLE 68, X9.42 DIFFIE-HELLMAN PRIVATE KEY OBJECT ATTRIBUTES	
TABLE 69, DIFFIE-HELLMAN DOMAIN PARAMETER OBJECT ATTRIBUTES	
TABLE 70, X9.42 DIFFIE-HELLMAN DOMAIN PARAMETERS OBJECT ATTRIBUTES	
TABLE 71, X9.42 DIFFIE-HELLMAN KEY DERIVATION FUNCTIONS	
TABLE 72, KEA PUBLIC KEY OBJECT ATTRIBUTES	
TABLE 73, KEA PRIVATE KEY OBJECT ATTRIBUTES	262
TABLE 74, KEA PARAMETER VALUES AND OPERATIONS.	264
TABLE 75, GENERIC SECRET KEY OBJECT ATTRIBUTES	269
TABLE 76, RC2 SECRET KEY OBJECT ATTRIBUTES	271
TABLE 78, RC2-ECB: KEY AND DATA LENGTH	
TABLE 79, RC2-CBC: KEY AND DATA LENGTH.	
TABLE 80, RC2-CBC WITH PKCS PADDING: KEY AND DATA LENGTH	277
TABLE 81, GENERAL-LENGTH RC2-MAC: KEY AND DATA LENGTH	
TABLE 82, RC2-MAC: KEY AND DATA LENGTH.	278
TABLE 83, RC4 SECRET KEY OBJECT.	279
TABLE 84, RC4: KEY AND DATA LENGTH	280
TABLE 85, RC5 SECRET KEY OBJECT.	281
TABLE 86, RC5-ECB: KEY AND DATA LENGTH	
TABLE 87, RC5-CBC: KEY AND DATA LENGTH.	
TABLE 88, RC5-CBC WITH PKCS PADDING: KEY AND DATA LENGTH	286
TABLE 89, GENERAL-LENGTH RC2-MAC: KEY AND DATA LENGTH	287
TABLE 90, RC5-MAC: KEY AND DATA LENGTH.	287
TABLE 91, AES SECRET KEY OBJECT ATTRIBUTES	
TABLE 92, AES-ECB: KEY AND DATA LENGTH.	
TABLE 93, AES-CBC: KEY AND DATA LENGTH.	
TABLE 94, AES-CBC WITH PKCS PADDING: KEY AND DATA LENGTH.	
TABLE 95, GENERAL-LENGTH AES-MAC: KEY AND DATA LENGTH	
TABLE 96, AES-MAC: KEY AND DATA LENGTH	293

INTRODUCTION xxv

TABLE 97, DES SECRET KEY OBJECT	295
TABLE 98, CAST SECRET KEY OBJECT ATTRIBUTES	296
TABLE 99, CAST3 SECRET KEY OBJECT ATTRIBUTES	
TABLE 100, CAST128 (CAST5) SECRET KEY OBJECT ATTRIBUTES	297
TABLE 101, IDEA SECRET KEY OBJECT	
TABLE 102, CDMF SECRET KEY OBJECT	299
TABLE 103, GENERAL BLOCK CIPHER ECB: KEY AND DATA LENGTH.	
TABLE 104, GENERAL BLOCK CIPHER CBC: KEY AND DATA LENGTH	
TABLE 105, GENERAL BLOCK CIPHER CBC WITH PKCS PADDING: KEY AND DATA	
LENGTH	303
TABLE 106, GENERAL-LENGTH GENERAL BLOCK CIPHER MAC: KEY AND DATA LENGTH	
TABLE 107, GENERAL BLOCK CIPHER MAC: KEY AND DATA LENGTH	
TABLE 108, MECHANISM PARAMETERS.	
TABLE 109, DES2 SECRET KEY OBJECT ATTRIBUTES.	.307
TABLE 110, DES3 SECRET KEY OBJECT ATTRIBUTES.	
TABLE 111, OFB: KEY AND DATA LENGTH.	
TABLE 112, CFB: KEY AND DATA LENGTH.	
TABLE 113, SKIPJACK SECRET KEY OBJECT	
TABLE 114, SKIPJACK-ECB64: DATA AND LENGTH	
TABLE 115, SKIPJACK-CBC64: DATA AND LENGTH	
TABLE 116, SKIPJACK-OFB64: DATA AND LENGTH	
TABLE 117, SKIPJACK-CFB64: DATA AND LENGTH	
TABLE 118, SKIPJACK-CFB32: DATA AND LENGTH	
TABLE 119, SKIPJACK-CFB16: DATA AND LENGTH	
TABLE 120, SKIPJACK-CFB8: DATA AND LENGTH	
TABLE 121, BATON SECRET KEY OBJECT	
TABLE 122, BATON-ECB128: DATA AND LENGTH	
TABLE 123, BATON-ECB96: DATA AND LENGTH	
TABLE 124, BATON-CBC128: DATA AND LENGTH.	
TABLE 125, BATON-COUNTER: DATA AND LENGTH	
TABLE 126, BATON-SHUFFLE: DATA AND LENGTH	
TABLE 127, JUNIPER SECRET KEY OBJECT	
TABLE 128, JUNIPER-ECB128: DATA AND LENGTH	
TABLE 129, JUNIPER-CBC128: DATA AND LENGTH.	
TABLE 130, JUNIPER-COUNTER: DATA AND LENGTH.	
TABLE 131, JUNIPER-SHUFFLE: DATA AND LENGTH	
TABLE 132, MD2: DATA LENGTH	
TABLE 133, GENERAL-LENGTH MD2-HMAC: KEY AND DATA LENGTH	330
TABLE 134, MD5: DATA LENGTH	
TABLE 135, GENERAL-LENGTH MD5-HMAC: KEY AND DATA LENGTH	
TABLE 136, SHA-1: DATA LENGTH	
TABLE 137, GENERAL-LENGTH SHA-1-HMAC: KEY AND DATA LENGTH	
TABLE 138, SHA-256: DATA LENGTH	
TABLE 139, GENERAL-LENGTH SHA-256-HMAC: KEY AND DATA LENGTH	339
TABLE 140, SHA-256: DATA LENGTH	
TABLE 141, SHA-512: DATA LENGTH	

TABLE 142, FASTHASH: DATA LENGTH	343
TABLE 143, PKCS #5 PBKDF2 KEY GENERATION: PSEUDO-RANDOM FUNCTIONS	347
TABLE 144, PKCS #5 PBKDF2 KEY GENERATION: SALT SOURCES	348
TABLE 145, RIPE-MD 128: DATA LENGTH	354
TABLE 146, GENERAL-LENGTH RIPE-MD 128-HMAC:	355
TABLE 147, RIPE-MD 160: DATA LENGTH	
TABLE 148, GENERAL-LENGTH RIPE-MD 160-HMAC:	
TABLE 149, MD5 MACING IN SSL 3.0: KEY AND DATA LENGTH	
TABLE 150, SHA-1 MACING IN SSL 3.0: KEY AND DATA LENGTH	
TABLE 151, CMS SIGNATURE MECHANISM OBJECT ATTRIBUTES	
TABLE 152, BLOWFISH SECRET KEY OBJECT.	397
TABLE 153, TWOFISH SECRET KEY OBJECT	399
TABLE 1, SYMBOLS.	10
TABLE 2, PREFIXES	10
TABLE 3, CHARACTER SET	12
TABLE 4, READ-ONLY SESSION STATES	20
TABLE 5, READ/WRITE SESSION STATES	21
TABLE 6, ACCESS TO DIFFERENT TYPES OBJECTS BY DIFFERENT TYPES OF SESSIONS	22
TABLE 7, SESSION EVENTS	22
TABLE 8, SUMMARY OF CRYPTOKI FUNCTIONS	27
TABLE 9, MAJOR AND MINOR VERSION VALUES FOR PUBLISHED CRYPTOKI SPECIFICAT	I ONS3 7
TABLE 10, SLOT INFORMATION FLAGS	3 9
TABLE 11, TOKEN INFORMATION FLAGS	42
TABLE 12, SESSION INFORMATION FLAGS	48
TABLE 13, MECHANISM INFORMATION FLAGS	54
TABLE 14, C INITIALIZE PARAMETER FLAGS	61
TABLE 15, COMMON FOOTNOTES FOR OBJECT ATTRIBUTE TABLES	66
TABLE 16, COMMON OBJECT ATTRIBUTES	67
TABLE 17, HARDWARE FEATURE COMMON ATTRIBUTES	68
TABLE 18, COMMON STORAGE OBJECT ATTRIBUTES	69
TABLE 19, DATA OBJECT ATTRIBUTES	70
TABLE 20, COMMON CERTIFICATE OBJECT ATTRIBUTES.	71
TABLE 21, COMMON KEY ATTRIBUTES	77
TABLE 22, COMMON PUBLIC KEY ATTRIBUTES.	79
TABLE 23, COMMON PRIVATE KEY ATTRIBUTES	80
TABLE 24, COMMON SECRET KEY ATTRIBUTES	84
TABLE 25, COMMON DOMAIN PARAMETER ATTRIBUTES	87
TABLE 26, COMMON MECHANISM ATTRIBUTES	88
TABLE 27, MECHANISMS VS. FUNCTIONS	192
TABLE 28, MAPPING OF X.509 KEY USAGE FLAGS TO CRYPTOKI ATTRIBUTES FOR PUB	LIC
KEYS	198
TABLE 29, MAPPING OF X.509 KEY USAGE FLAGS TO CRYPTOKI ATTRIBUTES FOR PRIV.	ATE
KEYS	198
TABLE 30, X.509 CERTIFICATE OBJECT ATTRIBUTES	
TABLE 31: WTLS CERTIFICATE OBJECT ATTRIBUTES.	201
TABLE 32, X 509 ATTRIBUTE CERTIFICATE OBJECT ATTRIBUTES	202

TABLE 33, RSA PUBLIC KEY OBJECT ATTRIBUTES	204
TABLE 34, RSA PRIVATE KEY OBJECT ATTRIBUTES	205
TABLE 35, PKCS #1 v1.5 RSA: KEY AND DATA LENGTH	209
TABLE 36, PKCS #1 MASK GENERATION FUNCTIONS	210
TABLE 37, PKCS #1 RSA OAEP: Encoding parameter sources.	210
TABLE 38, PKCS #1 RSA OAEP: KEY AND DATA LENGTH	212
TABLE 39, PKCS #1 RSA PSS: KEY AND DATA LENGTH	213
TABLE 40, ISO/IEC 9796 RSA: KEY AND DATA LENGTH	214
TABLE 41. X.509 (RAW) RSA: KEY AND DATA LENGTH	216
TABLE 42, ANSI X9.31 RSA: Key And Data Length	217
TABLE 43, PKCS #1 v1.5 RSA SIGNATURES WITH VARIOUS HASH FUNCTIONS: KEY	AND
Data Length	218
TABLE 44, PKCS #1 RSA PSS SIGNATURES WITH VARIOUS HASH FUNCTIONS: KEY	AND
DATA LENGTH	219
TABLE 45, ANSI X9.31 RSA SIGNATURES WITH SHA-1: KEY AND DATA LENGTH	219
TABLE 46. DSA PUBLIC KEY OBJECT ATTRIBUTES	220
TABLE 47, DSA PRIVATE KEY OBJECT ATTRIBUTES.	221
TABLE 48, DSA DOMAIN PARAMETER OBJECT ATTRIBUTES	222
TABLE 49, DSA: Key And Data Length	224
TABLE 50. DSA WITH SHA-1: KEY AND DATA LENGTH	225
TABLE 51, FORTEZZA TIMESTAMP: KEY AND DATA LENGTH	<u>225</u>
TABLE 52, MECHANISM INFORMATION FLAGS	226
TABLE 53, ELLIPTIC CURVE PUBLIC KEY OBJECT ATTRIBUTES.	228
TABLE 54. ELLIPTIC CURVE PRIVATE KEY OBJECT ATTRIBUTES	229
TABLE 55, ECDSA: Key And Data Length	231
TABLE 56, ECDSA WITH SHA-1: KEY AND DATA LENGTH	232
TABLE 57, EC: Key Derivation Functions	232
Table 58, Diffie-Hellman Public Key Object Attributes	238
TABLE 59, X9.42 DIFFIE-HELLMAN PUBLIC KEY OBJECT ATTRIBUTES	239
TABLE 60. DIFFIE HELLMAN PRIVATE KEY OBJECT ATTRIBUTES	240
TABLE 61, X9.42 DIFFIE-HELLMAN PRIVATE KEY OBJECT ATTRIBUTES	241
TABLE 62. DIFFIE-HELLMAN DOMAIN PARAMETER OBJECT ATTRIBUTES.	242
TABLE 63. X9.42 DIFFIE-HELLMAN DOMAIN PARAMETERS OBJECT ATTRIBUTES	
TABLE 64, X9.42 DIFFIE HELLMAN KEY DERIVATION FUNCTIONS	-
TABLE 65, KEA PUBLIC KEY OBJECT ATTRIBUTES	
TABLE 66, KEA PRIVATE KEY OBJECT ATTRIBUTES	
TABLE 67, KEA PARAMETER VALUES AND OPERATIONS.	
TABLE 68. GENERIC SECRET KEY OBJECT ATTRIBUTES	
TABLE 69, RC2 SECRET KEY OBJECT ATTRIBUTES	
TABLE 70, RC2-ECB: KEY AND DATA LENGTH.	
TABLE 71, RC2-CBC: KEY AND DATA LENGTH	
TABLE 72, RC2-CBC WITH PKCS PADDING: KEY AND DATA LENGTH	
TABLE 73, GENERAL-LENGTH RC2-MAC: KEY AND DATA LENGTH	
TABLE 74, RC2-MAC: KEY AND DATA LENGTH	
· · · · · · · · · · · · · · · · · · ·	274
TABLE 76, RC4: KEY AND DATA LENGTH	
TABLE /U, RC4. REY AND DATA LENGTH.	413

TABLE 77, RC5 SECRET KEY OBJECT.	276
TABLE 78, RC5-ECB: KEY AND DATA LENGTH	279
TABLE 79, RC5-CBC: KEY AND DATA LENGTH	280
TABLE 80, RC5-CBC WITH PKCS PADDING: KEY AND DATA LENGTH	281
TABLE 81, GENERAL-LENGTH RC2-MAC: KEY AND DATA LENGTH	282
TABLE 82, RC5-MAC: KEY AND DATA LENGTH.	282
TABLE 83, AES SECRET KEY OBJECT ATTRIBUTES.	283
TABLE 84, AES-ECB: KEY AND DATA LENGTH	285
TABLE 85, AES-CBC: KEY AND DATA LENGTH	286
TABLE 86, AES-CBC WITH PKCS PADDING: KEY AND DATA LENGTH	287
TABLE 87. GENERAL-LENGTH AES-MAC: KEY AND DATA LENGTH	287
TABLE 88, AES-MAC: KEY AND DATA LENGTH	288
TABLE 89, DES SECRET KEY OBJECT	290
TABLE 90, CAST SECRET KEY OBJECT ATTRIBUTES	291
TABLE 91. CAST3 SECRET KEY OBJECT ATTRIBUTES	
TABLE 92. CAST128 (CAST5) SECRET KEY OBJECT ATTRIBUTES	292
TABLE 93, IDEA SECRET KEY OBJECT	293
TABLE 94. CDMF SECRET KEY OBJECT.	
TABLE 95, GENERAL BLOCK CIPHER ECB: KEY AND DATA LENGTH.	
TABLE 96. GENERAL BLOCK CIPHER CBC: KEY AND DATA LENGTH.	297
TABLE 97. GENERAL BLOCK CIPHER CBC WITH PKCS PADDING: KEY AND DATE	ra Length298
TABLE 98, GENERAL-LENGTH GENERAL BLOCK CIPHER MAC: KEY AND DATA	
TABLE 99. GENERAL BLOCK CIPHER MAC: KEY AND DATA LENGTH	299
TABLE 100. MECHANISM PARAMETERS	300
TABLE 101, DES2 SECRET KEY OBJECT ATTRIBUTES.	
TABLE 102, DES3 SECRET KEY OBJECT ATTRIBUTES.	
TABLE 103, OFB: KEY AND DATA LENGTH	305
TABLE 104, CFB: KEY AND DATA LENGTH	306
TABLE 105, SKIPJACK SECRET KEY OBJECT	307
TABLE 106, SKIPJACK-ECB64: DATA AND LENGTH	312
TABLE 106, SKIPJACK-ECB64: DATA AND LENGTH TABLE 107, SKIPJACK-CBC64: DATA AND LENGTH	312 312
TABLE 107, SKIPJACK-CBC64: DATA AND LENGTH	
TABLE 107, SKIPJACK-CBC64: DATA AND LENGTH TABLE 108, SKIPJACK-OFB64: DATA AND LENGTH TABLE 109, SKIPJACK-CFB64: DATA AND LENGTH	312 313 313
TABLE 107, SKIPJACK-CBC64: DATA AND LENGTH TABLE 108, SKIPJACK-OFB64: DATA AND LENGTH TABLE 109, SKIPJACK-CFB64: DATA AND LENGTH TABLE 110, SKIPJACK-CFB32: DATA AND LENGTH	312 313 313 314
TABLE 107, SKIPJACK-CBC64: DATA AND LENGTH TABLE 108, SKIPJACK-OFB64: DATA AND LENGTH TABLE 109, SKIPJACK-CFB64: DATA AND LENGTH TABLE 110, SKIPJACK-CFB32: DATA AND LENGTH TABLE 111, SKIPJACK-CFB16: DATA AND LENGTH	312 313 313 314 314
TABLE 107, SKIPJACK-CBC64: DATA AND LENGTH TABLE 108, SKIPJACK-OFB64: DATA AND LENGTH TABLE 109, SKIPJACK-CFB64: DATA AND LENGTH TABLE 110, SKIPJACK-CFB32: DATA AND LENGTH TABLE 111, SKIPJACK-CFB16: DATA AND LENGTH TABLE 112, SKIPJACK-CFB8: DATA AND LENGTH	312 313 313 314 314 314 315
TABLE 107, SKIPJACK-CBC64: DATA AND LENGTH TABLE 108, SKIPJACK-OFB64: DATA AND LENGTH TABLE 109, SKIPJACK-CFB64: DATA AND LENGTH TABLE 110, SKIPJACK-CFB32: DATA AND LENGTH TABLE 111, SKIPJACK-CFB16: DATA AND LENGTH	312 313 313 314 314 315 316
TABLE 107, SKIPJACK-CBC64: DATA AND LENGTH TABLE 108, SKIPJACK-OFB64: DATA AND LENGTH TABLE 109, SKIPJACK-CFB64: DATA AND LENGTH TABLE 110, SKIPJACK-CFB32: DATA AND LENGTH TABLE 111, SKIPJACK-CFB16: DATA AND LENGTH TABLE 112, SKIPJACK-CFB8: DATA AND LENGTH TABLE 113, BATON SECRET KEY OBJECT	312 313 313 314 314 315 316 318
TABLE 107, SKIPJACK-CBC64: DATA AND LENGTH TABLE 108, SKIPJACK-OFB64: DATA AND LENGTH TABLE 109, SKIPJACK-CFB64: DATA AND LENGTH TABLE 110, SKIPJACK-CFB32: DATA AND LENGTH TABLE 111, SKIPJACK-CFB16: DATA AND LENGTH TABLE 112, SKIPJACK-CFB8: DATA AND LENGTH TABLE 113, BATON SECRET KEY OBJECT TABLE 114, BATON-ECB128: DATA AND LENGTH	312 313 313 314 314 315 316 318
TABLE 107, SKIPJACK-CBC64: DATA AND LENGTH TABLE 108, SKIPJACK-OFB64: DATA AND LENGTH TABLE 109, SKIPJACK-CFB64: DATA AND LENGTH TABLE 110, SKIPJACK-CFB32: DATA AND LENGTH TABLE 111, SKIPJACK-CFB16: DATA AND LENGTH TABLE 112, SKIPJACK-CFB8: DATA AND LENGTH TABLE 113, BATON SECRET KEY OBJECT TABLE 114, BATON-ECB128: DATA AND LENGTH TABLE 115, BATON-ECB96: DATA AND LENGTH	312 313 313 314 314 315 316 318 318 319
TABLE 107, SKIPJACK-CBC64: DATA AND LENGTH TABLE 108, SKIPJACK-OFB64: DATA AND LENGTH TABLE 109, SKIPJACK-CFB64: DATA AND LENGTH TABLE 110, SKIPJACK-CFB32: DATA AND LENGTH TABLE 111, SKIPJACK-CFB16: DATA AND LENGTH TABLE 112, SKIPJACK-CFB8: DATA AND LENGTH TABLE 113, BATON SECRET KEY OBJECT TABLE 114, BATON-ECB128: DATA AND LENGTH TABLE 115, BATON-ECB96: DATA AND LENGTH TABLE 116, BATON-CBC128: DATA AND LENGTH	312 313 313 314 314 315 316 318 318 319
TABLE 107, SKIPJACK-CBC64: DATA AND LENGTH TABLE 108, SKIPJACK-OFB64: DATA AND LENGTH TABLE 109, SKIPJACK-CFB64: DATA AND LENGTH TABLE 110, SKIPJACK-CFB32: DATA AND LENGTH TABLE 111, SKIPJACK-CFB16: DATA AND LENGTH TABLE 112, SKIPJACK-CFB8: DATA AND LENGTH TABLE 113, BATON SECRET KEY OBJECT TABLE 114, BATON-ECB128: DATA AND LENGTH TABLE 115, BATON-ECB96: DATA AND LENGTH TABLE 116, BATON-CBC128: DATA AND LENGTH TABLE 117, BATON-COUNTER: DATA AND LENGTH	312 313 313 314 314 315 316 318 318 319 319 320
TABLE 107, SKIPJACK-CBC64: DATA AND LENGTH TABLE 108, SKIPJACK-OFB64: DATA AND LENGTH TABLE 109, SKIPJACK-CFB64: DATA AND LENGTH TABLE 110, SKIPJACK-CFB32: DATA AND LENGTH TABLE 111, SKIPJACK-CFB16: DATA AND LENGTH TABLE 112, SKIPJACK-CFB8: DATA AND LENGTH TABLE 113, BATON SECRET KEY OBJECT TABLE 114, BATON-ECB128: DATA AND LENGTH TABLE 115, BATON-ECB96: DATA AND LENGTH TABLE 116, BATON-CBC128: DATA AND LENGTH TABLE 117, BATON-COUNTER: DATA AND LENGTH TABLE 118, BATON-SHUFFLE: DATA AND LENGTH	312 313 313 314 314 315 316 318 318 319 320 321
TABLE 107, SKIPJACK-CBC64: DATA AND LENGTH TABLE 108, SKIPJACK-OFB64: DATA AND LENGTH TABLE 109, SKIPJACK-CFB64: DATA AND LENGTH TABLE 110, SKIPJACK-CFB32: DATA AND LENGTH TABLE 111, SKIPJACK-CFB16: DATA AND LENGTH TABLE 112, SKIPJACK-CFB8: DATA AND LENGTH TABLE 113, BATON SECRET KEY OBJECT TABLE 114, BATON-ECB128: DATA AND LENGTH TABLE 115, BATON-ECB96: DATA AND LENGTH TABLE 116, BATON-CBC128: DATA AND LENGTH TABLE 117, BATON-COUNTER: DATA AND LENGTH TABLE 118, BATON-SHUFFLE: DATA AND LENGTH TABLE 119, JUNIPER SECRET KEY OBJECT	312 313 313 314 314 315 316 318 318 319 319 320 321 323

INTRODUCTION xxix

TABLE 123, JUNIPER-SHUFFLE: DATA AND LENGTH	324
TABLE 124, MD2: DATA LENGTH	325
TABLE 125, GENERAL-LENGTH MD2-HMAC: KEY AND DATA LENGTH	325
TABLE 126, MD5: DATA LENGTH	328
TABLE 127, GENERAL-LENGTH MD5-HMAC: KEY AND DATA LENGTH	329
TABLE 128, SHA-1: DATA LENGTH	331
TABLE 129, GENERAL-LENGTH SHA-1-HMAC: KEY AND DATA LENGTH	332
TABLE 130, SHA-256: DATA LENGTH	334
TABLE 131, GENERAL-LENGTH SHA-256-HMAC: KEY AND DATA LENGTH	334
TABLE 132, SHA-256: DATA LENGTH	335
TABLE 133, SHA-512: DATA LENGTH	336
TABLE 134, FASTHASH: DATA LENGTH	338
TABLE 135, PKCS #5 PBKDF2 KEY GENERATION: PSEUDO-RANDOM FUNCTIONS	342
TABLE 136, PKCS #5 PBKDF2 KEY GENERATION: SALT SOURCES	343
TABLE 137, RIPE-MD 128: DATA LENGTH	349
TABLE 138, GENERAL-LENGTH RIPE-MD 128-HMAC:	350
TABLE 139, RIPE-MD 160: DATA LENGTH	350
Table 140, General-Length RIPE-MD 160-HMAC:	351
TABLE 141, MD5 MACING IN SSL 3.0: KEY AND DATA LENGTH	362
TABLE 142, SHA-1 MACING IN SSL 3.0: KEY AND DATA LENGTH.	363
TABLE 143, CMS SIGNATURE MECHANISM OBJECT ATTRIBUTES.	388
TABLE 144, BLOWFISH SECRET KEY OBJECT.	392
TABLE 145, TWOFISH SECRET KEY OBJECT	394
TABLE 146, CLOCK OBJECT ATTRIBUTES	396
TABLE 147, MONOTONIC COUNTER ATTRIBUTES.	397
TABLE 148, USER INTERFACE OBJECT ATTRIBUTES	398

19. Introduction

1 Introduction

As cryptography begins to see wide application and acceptance, one thing is increasingly clear: if it is going to be as effective as the underlying technology allows it to be, there must be interoperable standards. Even though vendors may agree on the basic cryptographic techniques, compatibility between implementations is by no means guaranteed. Interoperability requires strict adherence to agreed-upon standards.

Towards that goal, RSA Laboratories has developed, in cooperation with representatives of industry, academia and government, a family of standards called Public-Key Cryptography Standards, or PKCS for short.

PKCS is offered by RSA Laboratories to developers of computer systems employing public-key and related technology. It is RSA Laboratories' intention to improve and refine the standards in conjunction with computer system developers, with the goal of producing standards that most if not all developers adopt.

The role of RSA Laboratories in the standards-making process is four-fold:

- 1. Publish carefully written documents describing the standards.
- 2. Solicit opinions and advice from developers and users on useful or necessary changes and extensions.
- 3. Publish revised standards when appropriate.
- 4. Provide implementation guides and/or reference implementations.

During the process of PKCS development, RSA Laboratories retains final authority on each document, though input from reviewers is clearly influential. However, RSA Laboratories' goal is to accelerate the development of formal standards, not to compete with such work. Thus, when a PKCS document is accepted as a base document for a formal standard, RSA Laboratories relinquishes its "ownership" of the document, giving way to the open standards development process. RSA Laboratories may continue to develop related documents, of course, under the terms described above.

PKCS documents and information are available online at http://www.rsasecurity.com/rsalabs/PKCS/. There is an electronic mailing list, "cryptoki", at rsasecurity.com, specifically for discussion and development of PKCS #11. To subscribe to this list, send e-mail to majordomo@rsasecurity.com with the line "subscribe cryptoki" in the message body. To unsubscribe, send e-mail to majordomo@rsasecurity.com with the line "unsubscribe cryptoki" in the message body.

Comments on the PKCS documents, requests to register extensions to the standards, and suggestions for additional standards are welcomed. Address correspondence to:

PKCS Editor
RSA Laboratories
174 Middlesex Turnpike
Bedford, MA 01730 USA
pkcs-editor@rsasecurity.com
http://www.rsasecurity.com/rsalabs/PKCS/

It would be difficult to enumerate all the people and organizations who helped to produce PKCS #11. RSA Laboratories is grateful to each and every one of them. Special thanks go to Bruno Couillard of Chrysalis-ITS and John Centafont of NSA for the many hours they spent writing up parts of this document. Thanks also for the many other technical descriptions provided by many industry specialists. The reviewers of the document, without whose help the quality of the content would not be as great, must also be acknowledged and thanked. The review effort cannot be underestimated especially for a document so large.

For Version 1.0, PKCS #11's document editor was Aram Pérez of International Computer Services, under contract to RSA Laboratories; the project coordinator was Burt Kaliski of RSA Laboratories. For Version 2.01, Ray Sidney served as document editor and project coordinator. Matthew Wood of Intel was document editor and project coordinator for Version 2.10 and Version 2.11. Simon McMahon from Eracom was editor for Version 2.20 while Magnus Nystrom of RSA coordinated the project.

2 Scope

This standard specifies an application programming interface (API), called "Cryptoki," to devices which hold cryptographic information and perform cryptographic functions. Cryptoki, pronounced "crypto-key" and short for "cryptographic token interface," follows a simple object-based approach, addressing the goals of technology independence (any kind of device) and resource sharing (multiple applications accessing multiple devices), presenting to applications a common, logical view of the device called a "cryptographic token".

This document specifies the data types and functions available to an application requiring cryptographic services using the ANSI C programming language. These data types and functions will typically be provided via C header files by the supplier of a Cryptoki library. Generic ANSI C header files for Cryptoki are available from the PKCS Web page. This document and up-to-date errata for Cryptoki will also be available from the same place.

Additional documents may provide a generic, language-independent Cryptoki interface and/or bindings between Cryptoki and other programming languages.

Cryptoki isolates an application from the details of the cryptographic device. The application does not have to change to interface to a different type of device or to run in a different environment; thus, the application is portable. How Cryptoki provides this

<u>39</u>. <u>References</u>

isolation is beyond the scope of this document, although some conventions for the support of multiple types of device will be addressed here and possibly in a separate document.

A number of cryptographic mechanisms (algorithms) are supported in this version. In addition, new mechanisms can be added later without changing the general interface. It is possible that additional mechanisms will be published from time to time in separate documents; it is also possible for token vendors to define their own mechanisms (although, for the sake of interoperability, registration through the PKCS process is preferable).

Cryptoki is intended for cryptographic devices associated with a single user, so some features that might be included in a general-purpose interface are omitted. For example, Cryptoki does not have a means of distinguishing multiple users. The focus is on a single user's keys and perhaps a small number of certificates related to them. Moreover, the emphasis is on cryptography. While the device may perform useful non-cryptographic functions, such functions are left to other interfaces.

3 References

ANSI C	ANSI/ISO. American National Standard for Programming Languages – C. 1990.
ANSI X9.31	Accredited Standards Committee X9. Digital Signatures Using Reversible Public Key Cryptography for the Financial Services Industry (rDSA). September 9, 1998.
ANSI X9.42	Accredited Standards Committee X9. Public Key Cryptography for the Financial Services Industry: Agreement of Symmetric Keys Using Discrete Logarithm Cryptography. March 9, 2001.
ANSI X9.62	Accredited Standards Committee X9. Public Key Cryptography for the Financial Services Industry: The Elliptic Curve Digital Signature Algorithm (ECDSA). 1998.
ANSI X9.63	Accredited Standards Committee X9. Public Key Cryptography for the Financial Services Industry: Key Agreement and Key Transport Using Elliptic Curve Cryptography. 2001.
CC/PP	W3C. Composite Capability/Preference Profiles (CC/PP): Structure and Vocabularies. World Wide Web Consortium, January 2004. URL: http://www.w3.org/TR/CCPP-struct-vocab/
CDPD	Ameritech Mobile Communications et al. Cellular Digital Packet

Data System Specifications: Part 406: Airlink Security. 1993.

1999. URL: http://csrc.nist.gov/publications/fips/index.html

NIST. FIPS 46-3: Data Encryption Standard (DES). October 25,

FIPS PUB 46–3

- FIPS PUB 74 NIST. FIPS 74: Guidelines for Implementing and Using the NBS Data Encryption Standard. April 1, 1981. URL: http://csrc.nist.gov/publications/fips/index.html
- FIPS PUB 81 NIST. FIPS 81: DES Modes of Operation. December 1980. URL: http://csrc.nist.gov/publications/fips/index.html
- FIPS PUB 113 NIST. FIPS 113: Computer Data Authentication. May 30, 1985. URL: http://csrc.nist.gov/publications/fips/index.html
- FIPS PUB 180-2 NIST. FIPS 180-2: Secure Hash Standard. August 1, 2002. URL: http://csrc.nist.gov/publications/fips/index.html
- FIPS PUB 186-2 NIST. FIPS 186-2: Digital Signature Standard. January 27, 2000. URL: http://csrc.nist.gov/publications/fips/index.html
- FIPS PUB 197 NIST. FIPS 197: Advanced Encryption Standard (AES). November 26, 2001. URL: http://csrc.nist.gov/publications/fips/index.html
- FORTEZZA CIPG NSA, Workstation Security Products. FORTEZZA Cryptologic Interface Programmers Guide, Revision 1.52. November 1995.
- GCS-API X/Open Company Ltd. Generic Cryptographic Service API (GCS-API), Base Draft 2. February 14, 1995.
- ISO/IEC 7816-1 ISO. Information Technology Identification Cards Integrated Circuit(s) with Contacts Part 1: Physical Characteristics. 1998.
- ISO/IEC 7816-4 ISO. Information Technology Identification Cards Integrated Circuit(s) with Contacts Part 4: Interindustry Commands for Interchange. 1995.
- ISO/IEC 8824-1 ISO. Information Technology-- Abstract Syntax Notation One (ASN.1): Specification of Basic Notation. 2002.
- ISO/IEC 8825-1 ISO. Information Technology—ASN.1 Encoding Rules: Specification of Basic Encoding Rules (BER), Canonical Encoding Rules (CER), and Distinguished Encoding Rules (DER). 2002.
- ISO/IEC 9594-1 ISO. Information Technology Open Systems Interconnection The Directory: Overview of Concepts, Models and Services. 2001.
- ISO/IEC 9594-8 ISO. Information Technology Open Systems Interconnection The Directory: Public-key and Attribute Certificate Frameworks. 2001.
- ISO/IEC 9796-2 ISO. Information Technology Security Techniques Digital Signature Scheme Giving Message Recovery Part 2: Integer factorization based mechanisms. 2002.
- Java MIDP Java Community Process. *Mobile Information Device Profile for Java 2 Micro Edition*. November 2002. URL: http://jcp.org/jsr/detail/118.jsp
- MeT-PTD MeT. MeT PTD Definition Personal Trusted Device Definition, Version 1.0, February 20031. URL: http://www.mobiletransaction.org

<u>39</u>. <u>References</u> 5

PCMCIA	Personal Computer Memory Card International Association. <i>PC Card Standard</i> , Release 2.1,. July 1993.
PKCS #1	RSA Laboratories. <i>RSA Cryptography Standard</i> . v2.1, June 14, 2002. URL: http://www.rsasecurity.com/rsalabs/pkcs/pkcs-1/index.html
PKCS #3	RSA Laboratories. <i>Diffie-Hellman Key-Agreement Standard</i> . v1.4, November 1993. URL: http://www.rsasecurity.com/rsalabs/pkcs/pkcs-3/index.html
PKCS #5	RSA Laboratories. <i>Password-Based Encryption Standard</i> . v2.0, March 25, 1999. URL: http://www.rsasecurity.com/rsalabs/pkcs/pkcs-5/index.html
PKCS #7	RSA Laboratories. <i>Cryptographic Message Syntax Standard.</i> v1.5, November 1993. URL: http://www.rsasecurity.com/rsalabs/pkcs/pkcs-7/index.html
PKCS #8	RSA Laboratories. <i>Private-Key Information Syntax Standard</i> . v1.2, November 1993. URL: http://www.rsasecurity.com/rsalabs/pkcs/pkcs-8/index.html
PKCS #11-C	RSA Laboratories. <i>PKCS #11: Conformance Profile Specification</i> , October 2000. URL: http://www.rsasecurity.com/rsalabs/pkcs/pkcs-11/index.html
PKCS #11-P	RSA Laboratories. <i>PKCS #11 Profiles for mobile devices</i> , June 2003. URL: http://www.rsasecurity.com/rsalabs/pkcs/pkcs-11/index.html
PKCS #12	RSA Laboratories. <i>Personal Information Exchange Syntax Standard</i> . v1.0, June 1999. URL: http://www.rsasecurity.com/rsalabs/pkcs/pkcs-12/index.html
RFC 1319	B. Kaliski. <i>RFC 1319: The MD2 Message-Digest Algorithm</i> . RSA Laboratories, April 1992. URL: http://ietf.org/rfc/rfc1319.txt
RFC 1321	R. Rivest. <i>RFC 1321: The MD5 Message-Digest Algorithm</i> . MIT Laboratory for Computer Science and RSA Data Security, Inc., April 1992. URL: http://ietf.org/rfc/rfc1321.txt
RFC 1421	J. Linn. <i>RFC 1421: Privacy Enhancement for Internet Electronic Mail: Part I: Message Encryption and Authentication Procedures.</i> IAB IRTF PSRG, IETF PEM WG, February 1993. URL: http://ietf.org/rfc/rfc1421.txt
RFC 2045	Freed, N., and N. Borenstein. <i>RFC 2045: Multipurpose Internet Mail Extensions (MIME) Part One: Format of Internet Message Bodies</i> . November 1996. URL: http://ietf.org/rfc/rfc2045.txt
RFC 2246	T. Dierks & C. Allen. <i>RFC 2246: The TLS Protocol Version 1.0</i> . Certicom, January 1999. URL: http://ietf.org/rfc/rfc2246.txt
RFC 2279	F. Yergeau. <i>RFC 2279:</i> UTF-8, a transformation format of ISO 10646 Alis Technologies, January 1998. URL: http://ietf.org/rfc/rfc2279.txt

- RFC 2534 Masinter, L., Wing, D., Mutz, A., and K. Holtman. *RFC 2534: Media Features for Display, Print, and Fax.* March 1999. URL: http://ietf.org/rfc/rfc2534.txt
- RFC 2630 R. Housley. *RFC 2630: Cryptographic Message Syntax*. June 1999. URL: http://ietf.org/rfc/rfc2630.txt
- RFC 2743 J. Linn. *RFC 2743: Generic Security Service Application Program Interface Version 2, Update 1.* RSA Laboratories, January 2000. URL: http://ietf.org/rfc/rfc2743.txt
- RFC 2744 J. Wray. RFC 2744: Generic Security Services API Version 2: C-bindings. Iris Associates, January 2000. URL: http://ietf.org/rfc/rfc2744.txt
- SEC 1 Standards for Efficient Cryptography Group (SECG). Standards for Efficient Cryptography (SEC) 1: Elliptic Curve Cryptography. Version 1.0, September 20, 2000.
- SEC 2 Standards for Efficient Cryptography Group (SECG). Standards for Efficient Cryptography (SEC) 2: Recommended Elliptic Curve Domain Parameters. Version 1.0, September 20, 2000.
- TLS IETF. RFC 2246: The TLS Protocol Version 1.0 . January 1999. URL: http://ietf.org/rfc/rfc2246.txt
- WIM WAP. Wireless Identity Module. WAP-260-WIM-20010712-a. July 2001. URL: http://www.wapforum.org/
- WPKI WAP. Wireless PKI. WAP-217-WPKI-20010424-a. April 2001. URL: http://www.wapforum.org/
- WTLS WAP. Wireless Transport Layer Security Version WAP-261-WTLS-20010406-a. April 2001. URL: http://www.wapforum.org/.
- X.500 ITU-T. Information Technology Open Systems Interconnection —
 The Directory: Overview of Concepts, Models and Services. February
 2001.
 Identical to ISO/IEC 9594-1
- X.509 ITU-T. Information Technology Open Systems Interconnection The Directory: Public-key and Attribute Certificate Frameworks.

 March 2000.
 Identical to ISO/IEC 9594-8
- X.680 ITU-T. Information Technology Abstract Syntax Notation One (ASN.1): Specification of Basic Notation. July 2002. Identical to ISO/IEC 8824-1
- X.690 ITU-T. Information Technology ASN.1 Encoding Rules: Specification of Basic Encoding Rules (BER), Canonical Encoding Rules (CER), and Distinguished Encoding Rules (DER). July 2002. Identical to ISO/IEC 8825-1

<u>49</u>. <u>Definitions</u>

4 Definitions

For the purposes of this standard, the following definitions apply:

API Application programming interface.

Application Any computer program that calls the Cryptoki

interface.

ASN.1 Abstract Syntax Notation One, as defined in X.680.

Attribute A characteristic of an object.

BATON MISSI's BATON block cipher.

BER Basic Encoding Rules, as defined in X.690.

CAST Entrust Technologies' proprietary symmetric block

cipher.

CAST3 Entrust Technologies' proprietary symmetric block

cipher.

CAST5 Another name for Entrust Technologies' symmetric

block cipher CAST128. CAST128 is the preferred

name.

CAST128 Entrust Technologies' symmetric block cipher.

CBC Cipher-Block Chaining mode, as defined in FIPS PUB

81.

CDMF Commercial Data Masking Facility, a block

encipherment method specified by International Business Machines Corporation and based on DES.

Certificate A signed message binding a subject name and a public

key, or a subject name and a set of attributes.

CMS Cryptographic Message Syntax (see RFC 2630)

Cryptographic Device A device storing cryptographic information and

possibly performing cryptographic functions. May be implemented as a smart card, smart disk, PCMCIA card, or with some other technology, including

software-only.

Cryptoki The Cryptographic Token Interface defined in this

standard.

Cryptoki library A library that implements the functions specified in

this standard.

DER Distinguished Encoding Rules, as defined in X.690.

DES Data Encryption Standard, as defined in FIPS PUB 46-3.

DSA Digital Signature Algorithm, as defined in FIPS PUB 186-2.

EC Elliptic Curve

ECB Electronic Codebook mode, as defined in FIPS PUB 81.

ECDH Elliptic Curve Diffie-Hellman.

ECDSA Elliptic Curve DSA, as in ANSI X9.62.

ECMQV Elliptic Curve Menezes-Qu-Vanstone

FASTHASH MISSI's FASTHASH message-digesting algorithm.

IDEA Ascom Systec's symmetric block cipher.

IV Initialization Vector.

JUNIPER MISSI's JUNIPER block cipher.

KEA MISSI's Key Exchange Algorithm.

LYNKS A smart card manufactured by SPYRUS.

MAC Message Authentication Code.

MD2 RSA Security's MD2 message-digest algorithm, as defined in RFC 1319.

MD5 RSA Security's MD5 message-digest algorithm, as defined in RFC 1321.

Mechanism A process for implementing a cryptographic operation.

MOV Menezes-Ou-Vanstone

OAEP Optimal Asymmetric Encryption Padding for RSA.

Object An item that is stored on a token. May be data, a certificate, or a key.

PIN Personal Identification Number.

PKCS Public-Key Cryptography Standards.

PRF Pseudo random function.

PTD Personal Trusted Device, as defined in MeT-PTD

RSA The RSA public-key cryptosystem.

RC2 RSA Security's RC2 symmetric block cipher.

RC4 RSA Security's proprietary RC4 symmetric stream cipher.

49. DEFINITIONS 9

RC5 RSA Security's RC5 symmetric block cipher. The means by which information is exchanged with a Reader device Session A logical connection between an application and a token. **SET** The Secure Electronic Transaction protocol. SHA-1 The (revised) Secure Hash Algorithm with a 160-bit message digest, as defined in FIPS PUB 180-2. The Secure Hash Algorithm with a 256-bit message SHA-256 digest, as defined in FIPS PUB 180-2. SHA-384 The Secure Hash Algorithm with a 384-bit message digest, as defined in FIPS PUB 180-2. SHA-512 The Secure Hash Algorithm with a 512-bit message digest, as defined in FIPS PUB 180-2. Slot A logical reader that potentially contains a token. SKIPJACK MISSI's SKIPJACK block cipher. SSL The Secure Sockets Layer 3.0 protocol. The X.500 distinguished name of the entity to which a **Subject Name** key is assigned. SO A Security Officer user. TLS Transport Layer Security. Token The logical view of a cryptographic device defined by Cryptoki. User The person using an application that interfaces to Cryptoki. UTF-8 Universal Character Set (UCS) transformation format (UTF) that represents ISO 10646 and UNICODE strings with a variable number of octets.

Wireless Identification Module.

Wireless Transport Layer Security.

WIM

WTLS

5 Symbols and abbreviations

The following symbols are used in this standard:

Table 1, Symbols

Symbol	Definition
N/A	Not applicable
R/O	Read-only
R/W	Read/write

The following prefixes are used in this standard:

Table 2, Prefixes

Prefix	Description
C_	Function
CK_	Data type or general constant
CKA_	Attribute
CKC_	Certificate type
CKD_	Key derivation function
CKF_	Bit flag
CKG_	Mask generation function
CKH_	Hardware feature type
CKK_	Key type
CKM_	Mechanism type
CKN_	Notification
CKO_	Object class
CKP_	Pseudo-random function
CKS_	Session state
CKR_	Return value
CKU_	User type
CKZ_	Salt/Encoding parameter source
h	a handle
ul	a CK_ULONG
p	a pointer
pb	a pointer to a CK_BYTE
ph	a pointer to a handle
pul	a pointer to a CK_ULONG

Cryptoki is based on ANSI C types, and defines the following data types:

```
/* an unsigned 8-bit value */
typedef unsigned char CK_BYTE;

/* an unsigned 8-bit character */
typedef CK_BYTE CK_CHAR;

/* an 8-bit UTF-8 character */
typedef CK_BYTE CK_UTF8CHAR;

/* a BYTE-sized Boolean flag */
typedef CK_BYTE CK_BBOOL;

/* an unsigned value, at least 32 bits long */
typedef unsigned long int CK_ULONG;

/* a signed value, the same size as a CK_ULONG */
typedef long int CK_LONG;

/* at least 32 bits; each bit is a Boolean flag */
typedef CK_ULONG CK_FLAGS;
```

Cryptoki also uses pointers to some of these data types, as well as to the type void, which are implementation-dependent. These pointer types are:

```
CK_BYTE_PTR /* Pointer to a CK_BYTE */
CK_CHAR_PTR /* Pointer to a CK_CHAR */
CK_UTF8CHAR_PTR /* Pointer to a CK_UTF8CHAR */
CK_ULONG_PTR /* Pointer to a CK_ULONG */
CK_VOID_PTR /* Pointer to a void */
```

Cryptoki also defines a pointer to a CK_VOID_PTR, which is implementation-dependent:

```
CK VOID PTR PTR /* Pointer to a CK VOID PTR */
```

In addition, Cryptoki defines a C-style NULL pointer, which is distinct from any valid pointer:

```
NULL PTR /* A NULL pointer */
```

It follows that many of the data and pointer types will vary somewhat from one environment to another (e.g., a CK_ULONG will sometimes be 32 bits, and sometimes perhaps 64 bits). However, these details should not affect an application, assuming it is compiled with Cryptoki header files consistent with the Cryptoki library to which the application is linked.

All numbers and values expressed in this document are decimal, unless they are preceded by "0x", in which case they are hexadecimal values.

The **CK_CHAR** data type holds characters from the following table, taken from ANSI C:

Table 3, Character Set

Category	Characters
Letters	ABCDEFGHIJKLMNOPQRSTUVWXYZ
	a b c d e f g h i j k l m n o p q r s t u v w x y z
Numbers	0 1 2 3 4 5 6 7 8 9
Graphic characters	! " # % & '() * + , / : ; <=>?[\]^_{{ }}~
Blank character	((

The **CK_UTF8CHAR** data type holds UTF-8 encoded Unicode characters as specified in RFC2279. UTF-8 allows internationalization while maintaining backward compatibility with the Local String definition of PKCS #11 version 2.01.

In Cryptoki, a flag is a Boolean flag that can be TRUE or FALSE. A zero value means the flag is FALSE, and a nonzero value means the flag is TRUE. Cryptoki defines these macros, if needed:

```
#ifndef FALSE
#define FALSE 0
#endif

#ifndef TRUE
#define TRUE (!FALSE)
#endif
```

Portable computing devices such as smart cards, PCMCIA cards, and smart diskettes are ideal tools for implementing public-key cryptography, as they provide a way to store the private-key component of a public-key/private-key pair securely, under the control of a single user. With such a device, a cryptographic application, rather than performing cryptographic operations itself, utilizes the device to perform the operations, with sensitive information such as private keys never being revealed. As more applications are developed for public-key cryptography, a standard programming interface for these devices becomes increasingly valuable. This standard addresses this need.

6 General overview

6.1 Design goals

Cryptoki was intended from the beginning to be an interface between applications and all kinds of portable cryptographic devices, such as those based on smart cards, PCMCIA

cards, and smart diskettes. There are already standards (de facto or official) for interfacing to these devices at some level. For instance, the mechanical characteristics and electrical connections are well-defined, as are the methods for supplying commands and receiving results. (See, for example, ISO 7816, or the PCMCIA specifications.)

What remained to be defined were particular commands for performing cryptography. It would not be enough simply to define command sets for each kind of device, as that would not solve the general problem of an *application* interface independent of the device. To do so is still a long-term goal, and would certainly contribute to interoperability. The primary goal of Cryptoki was a lower-level programming interface that abstracts the details of the devices, and presents to the application a common model of the cryptographic device, called a "cryptographic token" (or simply "token").

A secondary goal was resource-sharing. As desktop multi-tasking operating systems become more popular, a single device should be shared between more than one application. In addition, an application should be able to interface to more than one device at a given time.

It is not the goal of Cryptoki to be a generic interface to cryptographic operations or security services, although one certainly could build such operations and services with the functions that Cryptoki provides. Cryptoki is intended to complement, not compete with, such emerging and evolving interfaces as "Generic Security Services Application Programming Interface" (RFC 2743 and RFC 2744) and "Generic Cryptographic Service API" (GCS-API) from X/Open.

6.2 General model

Cryptoki's general model is illustrated in the following figure. The model begins with one or more applications that need to perform certain cryptographic operations, and ends with one or more cryptographic devices, on which some or all of the operations are actually performed. A user may or may not be associated with an application.

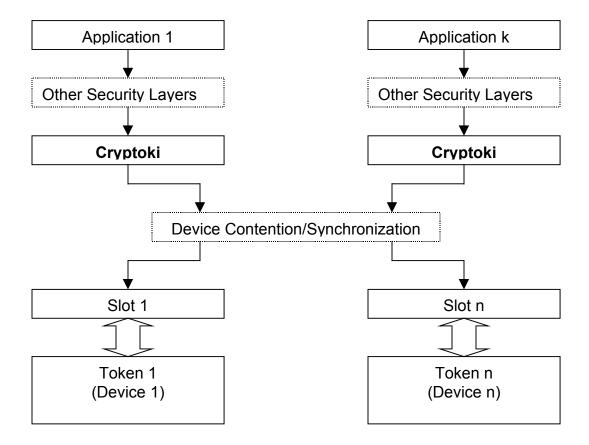


Figure 1, General Cryptoki Model

Cryptoki provides an interface to one or more cryptographic devices that are active in the system through a number of "slots". Each slot, which corresponds to a physical reader or other device interface, may contain a token. A token is typically "present in the slot" when a cryptographic device is present in the reader. Of course, since Cryptoki provides a logical view of slots and tokens, there may be other physical interpretations. It is possible that multiple slots may share the same physical reader. The point is that a system has some number of slots, and applications can connect to tokens in any or all of those slots.

A cryptographic device can perform some cryptographic operations, following a certain command set; these commands are typically passed through standard device drivers, for instance PCMCIA card services or socket services. Cryptoki makes each cryptographic device look logically like every other device, regardless of the implementation technology. Thus the application need not interface directly to the device drivers (or even know which ones are involved); Cryptoki hides these details. Indeed, the underlying "device" may be implemented entirely in software (for instance, as a process running on a server)—no special hardware is necessary.

Cryptoki is likely to be implemented as a library supporting the functions in the interface, and applications will be linked to the library. An application may be linked to Cryptoki directly; alternatively, Cryptoki can be a so-called "shared" library (or dynamic link

library), in which case the application would link the library dynamically. Shared libraries are fairly straightforward to produce in operating systems such as Microsoft Windows and OS/2, and can be achieved without too much difficulty in UNIX and DOS systems.

The dynamic approach certainly has advantages as new libraries are made available, but from a security perspective, there are some drawbacks. In particular, if a library is easily replaced, then there is the possibility that an attacker can substitute a rogue library that intercepts a user's PIN. From a security perspective, therefore, direct linking is generally preferable, although code-signing techniques can prevent many of the security risks of dynamic linking. In any case, whether the linking is direct or dynamic, the programming interface between the application and a Cryptoki library remains the same.

The kinds of devices and capabilities supported will depend on the particular Cryptoki library. This standard specifies only the interface to the library, not its features. In particular, not all libraries will support all the mechanisms (algorithms) defined in this interface (since not all tokens are expected to support all the mechanisms), and libraries will likely support only a subset of all the kinds of cryptographic devices that are available. (The more kinds, the better, of course, and it is anticipated that libraries will be developed supporting multiple kinds of token, rather than just those from a single vendor.) It is expected that as applications are developed that interface to Cryptoki, standard library and token "profiles" will emerge.

6.3 Logical view of a token

Cryptoki's logical view of a token is a device that stores objects and can perform cryptographic functions. Cryptoki defines three classes of object: data, certificates, and keys. A data object is defined by an application. A certificate object stores a certificate. A key object stores a cryptographic key. The key may be a public key, a private key, or a secret key; each of these types of keys has subtypes for use in specific mechanisms. This view is illustrated in the following figure:

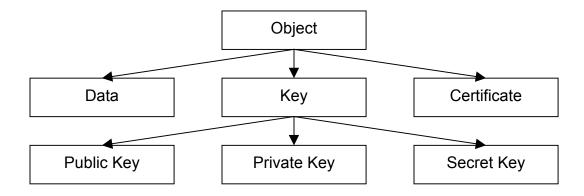


Figure 2, Object Hierarchy

Objects are also classified according to their lifetime and visibility. "Token objects" are visible to all applications connected to the token that have sufficient permission, and remain on the token even after the "sessions" (connections between an application and the token) are closed and the token is removed from its slot. "Session objects" are more temporary: whenever a session is closed by any means, all session objects created by that session are automatically destroyed. In addition, session objects are only visible to the application which created them.

Further classification defines access requirements. Applications are not required to log into the token to view "public objects"; however, to view "private objects", a user must be authenticated to the token by a PIN or some other token-dependent method (for example, a biometric device).

See <u>Table 6 Table 6</u> on page 22 for further clarification on access to objects.

A token can create and destroy objects, manipulate them, and search for them. It can also perform cryptographic functions with objects. A token may have an internal random number generator.

It is important to distinguish between the logical view of a token and the actual implementation, because not all cryptographic devices will have this concept of "objects," or be able to perform every kind of cryptographic function. Many devices will simply have fixed storage places for keys of a fixed algorithm, and be able to do a limited set of operations. Cryptoki's role is to translate this into the logical view, mapping attributes to fixed storage elements and so on. Not all Cryptoki libraries and tokens need to support every object type. It is expected that standard "profiles" will be developed, specifying sets of algorithms to be supported.

"Attributes" are characteristics that distinguish an instance of an object. In Cryptoki, there are general attributes, such as whether the object is private or public. There are also attributes that are specific to a particular type of object, such as a modulus or exponent for RSA keys.

6.4 Users

This version of Cryptoki recognizes two token user types. One type is a Security Officer (SO). The other type is the normal user. Only the normal user is allowed access to private objects on the token, and that access is granted only after the normal user has been authenticated. Some tokens may also require that a user be authenticated before any cryptographic function can be performed on the token, whether or not it involves private objects. The role of the SO is to initialize a token and to set the normal user's PIN (or otherwise define, by some method outside the scope of this version of Cryptoki, how the normal user may be authenticated), and possibly to manipulate some public objects. The normal user cannot log in until the SO has set the normal user's PIN.

Other than the support for two types of user, Cryptoki does not address the relationship between the SO and a community of users. In particular, the SO and the normal user may be the same person or may be different, but such matters are outside the scope of this standard.

With respect to PINs that are entered through an application, Cryptoki assumes only that they are variable-length strings of characters from the set in <u>Table 3Table 3</u>. Any translation to the device's requirements is left to the Cryptoki library. The following issues are beyond the scope of Cryptoki:

- Any padding of PINs.
- How the PINs are generated (by the user, by the application, or by some other means).

PINs that are supplied by some means other than through an application (e.g., PINs entered via a PINpad on the token) are even more abstract. Cryptoki knows how to wait (if need be) for such a PIN to be supplied and used, and little more.

6.5 Applications and their use of Cryptoki

To Cryptoki, an application consists of a single address space and all the threads of control running in it. An application becomes a "Cryptoki application" by calling the Cryptoki function **C_Initialize** (see Section 11.4) from one of its threads; after this call is made, the application can call other Cryptoki functions. When the application is done using Cryptoki, it calls the Cryptoki function **C_Finalize** (see Section 11.4) and ceases to be a Cryptoki application.

6.5.1 Applications and processes

In general, on most platforms, the previous paragraph means that an application consists of a single process.

Consider a UNIX process **P** which becomes a Cryptoki application by calling **C_Initialize**, and then uses the fork() system call to create a child process **C**. Since **P** and **C** have separate address spaces (or will when one of them performs a write operation, if the operating system follows the copy-on-write paradigm), they are not part of the same application. Therefore, if **C** needs to use Cryptoki, it needs to perform its own **C_Initialize** call. Furthermore, if **C** needs to be logged into the token(s) that it will access via Cryptoki, it needs to log into them *even if* **P** *already logged in*, since **P** and **C** are completely separate applications.

In this particular case (when C is the child of a process which is a Cryptoki application), the behavior of Cryptoki is undefined if C tries to use it without its own C_Initialize call. Ideally, such an attempt would return the value CKR_CRYPTOKI_NOT_INITIALIZED; however, because of the way fork() works, insisting on this return value might have a

bad impact on the performance of libraries. Therefore, the behavior of Cryptoki in this situation is left undefined. Applications should definitely *not* attempt to take advantage of any potential "shortcuts" which might (or might not!) be available because of this.

In the scenario specified above, **C** should actually call **C_Initialize** whether or not it needs to use Cryptoki; if it has no need to use Cryptoki, it should then call **C_Finalize** immediately thereafter. This (having the child immediately call **C_Initialize** and then call **C_Finalize** if the parent is using Cryptoki) is considered to be good Cryptoki programming practice, since it can prevent the existence of dangling duplicate resources that were created at the time of the fork() call; however, it is not required by Cryptoki.

6.5.2 Applications and threads

Some applications will access a Cryptoki library in a multi-threaded fashion. Cryptoki enables applications to provide information to libraries so that they can give appropriate support for multi-threading. In particular, when an application initializes a Cryptoki library with a call to **C_Initialize**, it can specify one of four possible multi-threading behaviors for the library:

- 1. The application can specify that it will not be accessing the library concurrently from multiple threads, and so the library need not worry about performing any type of locking for the sake of thread-safety.
- 2. The application can specify that it *will* be accessing the library concurrently from multiple threads, and the library must be able to use native operation system synchronization primitives to ensure proper thread-safe behavior.
- 3. The application can specify that it *will* be accessing the library concurrently from multiple threads, and the library must use a set of application-supplied synchronization primitives to ensure proper thread-safe behavior.
- 4. The application can specify that it *will* be accessing the library concurrently from multiple threads, and the library must use either the native operation system synchronization primitives or a set of application-supplied synchronization primitives to ensure proper thread-safe behavior.

The 3rd and 4th types of behavior listed above are appropriate for multi-threaded applications which are not using the native operating system thread model. The application-supplied synchronization primitives consist of four functions for handling mutex (*mut*ual *ex*clusion) objects in the application's threading model. Mutex objects are simple objects which can be in either of two states at any given time: unlocked or locked. If a call is made by a thread to lock a mutex which is already locked, that thread blocks (waits) until the mutex is unlocked; then it locks it and the call returns. If more than one thread is blocking on a particular mutex, and that mutex becomes unlocked, then exactly one of those threads will get the lock on the mutex and return control to the caller (the other blocking threads will continue to block and wait for their turn).

See Section 9.7 for more information on Cryptoki's view of mutex objects.

In addition to providing the above thread-handling information to a Cryptoki library at initialization time, an application can also specify whether or not application threads executing library calls may use native operating system calls to spawn new threads.

6.6 Sessions

Cryptoki requires that an application open one or more sessions with a token to gain access to the token's objects and functions. A session provides a logical connection between the application and the token. A session can be a read/write (R/W) session or a read-only (R/O) session. Read/write and read-only refer to the access to token objects, not to session objects. In both session types, an application can create, read, write and destroy session objects, and read token objects. However, only in a read/write session can an application create, modify, and destroy token objects.

After it opens a session, an application has access to the token's public objects. All threads of a given application have access to exactly the same sessions and the same session objects. To gain access to the token's private objects, the normal user must log in and be authenticated.

When a session is closed, any session objects which were created in that session are destroyed. This holds even for session objects which are "being used" by other sessions. That is, if a single application has multiple sessions open with a token, and it uses one of them to create a session object, then that session object is visible through any of that application's sessions. However, as soon as the session that was used to create the object is closed, that object is destroyed.

Cryptoki supports multiple sessions on multiple tokens. An application may have one or more sessions with one or more tokens. In general, a token may have multiple sessions with one or more applications. A particular token may allow an application to have only a limited number of sessions—or only a limited number of read/write sessions—however.

An open session can be in one of several states. The session state determines allowable access to objects and functions that can be performed on them. The session states are described in Section 6.6.1 and Section 6.6.2.

6.6.1 Read-only session states

A read-only session can be in one of two states, as illustrated in the following figure. When the session is initially opened, it is in either the "R/O Public Session" state (if the application has no previously open sessions that are logged in) or the "R/O User Functions" state (if the application already has an open session that is logged in). Note that read-only SO sessions do not exist.

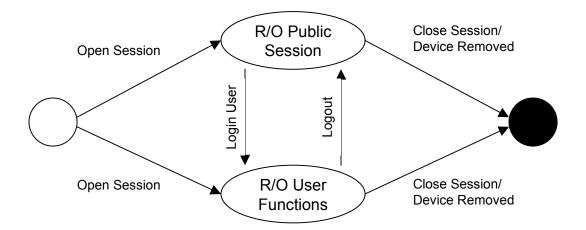


Figure 3, Read-Only Session States

The following table describes the session states:

Table 4, Read-Only Session States

State	Description
R/O Public Session	The application has opened a read-only session. The application has read-only access to public token objects and read/write access to public session objects.
R/O User Functions	The normal user has been authenticated to the token. The application has read-only access to all token objects (public or private) and read/write access to all session objects (public or private).

6.6.2 Read/write session states

A read/write session can be in one of three states, as illustrated in the following figure. When the session is opened, it is in either the "R/W Public Session" state (if the application has no previously open sessions that are logged in), the "R/W User Functions" state (if the application already has an open session that the normal user is logged into), or the "R/W SO Functions" state (if the application already has an open session that the SO is logged into).

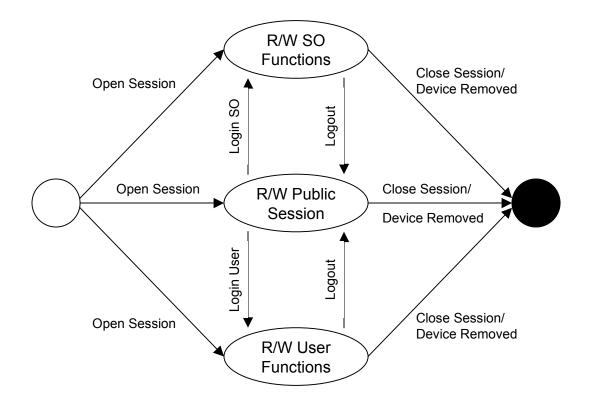


Figure 4, Read/Write Session States

The following table describes the session states:

Table 5, Read/Write Session States

State	Description
R/W Public Session	The application has opened a read/write session. The application has read/write access to all public objects.
R/W SO Functions	The Security Officer has been authenticated to the token. The application has read/write access only to public objects on the token, not to private objects. The SO can set the normal user's PIN.
R/W User Functions	The normal user has been authenticated to the token. The application has read/write access to all objects.

6.6.3 Permitted object accesses by sessions

The following table summarizes the kind of access each type of session has to each type of object. A given type of session has either read-only access, read/write access, or no access whatsoever to a given type of object.

Note that creating or deleting an object requires read/write access to it, *e.g.*, a "R/O User Functions" session cannot create or delete a token object.

		Type of session			
Type of object	R/O Public	R/W Public	R/O User	R/W User	R/W SO
Public session object	R/W	R/W	R/W	R/W	R/W
Private session object			R/W	R/W	
Public token object	R/O	R/W	R/O	R/W	R/W
Private token object			R/O	R/W	

Table 6, Access to Different Types Objects by Different Types of Sessions

As previously indicated, the access to a given session object which is shown in <u>Table 6 Table 6</u> is limited to sessions belonging to the application which owns that object (*i.e.*, which created that object).

6.6.4 Session events

Session events cause the session state to change. The following table describes the events:

Table 7, Session Events

Event	Occurs when
Log In SO	the SO is authenticated to the token.
Log In User	the normal user is authenticated to the token.
Log Out	the application logs out the current user (SO or normal user).
Close Session	the application closes the session or closes all sessions.
Device Removed	the device underlying the token has been removed from its slot.

When the device is removed, all sessions of all applications are automatically logged out. Furthermore, all sessions any applications have with the device are closed (this latter behavior was not present in Version 1.0 of Cryptoki)—an application cannot have a session with a token that is not present. Realistically, Cryptoki may not be constantly monitoring whether or not the token is present, and so the token's absence could conceivably not be noticed until a Cryptoki function is executed. If the token is reinserted into the slot before that, Cryptoki might never know that it was missing.

In Cryptoki, all sessions that an application has with a token must have the same login/logout status (*i.e.*, for a given application and token, one of the following holds: all sessions are public sessions; all sessions are SO sessions; or all sessions are user sessions). When an application's session logs into a token, *all* of that application's sessions with that token become logged in, and when an application's session logs out of a token, *all* of that application's sessions with that token become logged out. Similarly, for example, if an application already has a R/O user session open with a token, and then opens a R/W session with that token, the R/W session is automatically logged in.

This implies that a given application may not simultaneously have SO sessions and user sessions open with a given token. It also implies that if an application has a R/W SO session with a token, then it may not open a R/O session with that token, since R/O SO sessions do not exist. For the same reason, if an application has a R/O session open, then it may not log any other session into the token as the SO.

6.6.5 Session handles and object handles

A session handle is a Cryptoki-assigned value that identifies a session. It is in many ways akin to a file handle, and is specified to functions to indicate which session the function should act on. All threads of an application have equal access to all session handles. That is, anything that can be accomplished with a given file handle by one thread can also be accomplished with that file handle by any other thread of the same application.

Cryptoki also has object handles, which are identifiers used to manipulate Cryptoki objects. Object handles are similar to session handles in the sense that visibility of a given object through an object handle is the same among all threads of a given application. R/O sessions, of course, only have read-only access to token objects, whereas R/W sessions have read/write access to token objects.

Valid session handles and object handles in Cryptoki always have nonzero values. For developers' convenience, Cryptoki defines the following symbolic value:

CK INVALID HANDLE

6.6.6 Capabilities of sessions

Very roughly speaking, there are three broad types of operations an open session can be used to perform: administrative operations (such as logging in); object management operations (such as creating or destroying an object on the token); and cryptographic operations (such as computing a message digest). Cryptographic operations sometimes require more than one function call to the Cryptoki API to complete. In general, a single session can perform only one operation at a time; for this reason, it may be desirable for a single application to open multiple sessions with a single token. For efficiency's sake, however, a single session on some tokens can perform the following pairs of operation types simultaneously: message digesting and encryption; decryption and message digesting; signature or MACing and encryption; and decryption and verifying signatures or MACs. Details on performing simultaneous cryptographic operations in one session are provided in Section 11.13.

A consequence of the fact that a single session can, in general, perform only one operation at a time is that an application should never make multiple simultaneous function calls to Cryptoki which use a common session. If multiple threads of an application attempt to use a common session concurrently in this fashion, Cryptoki does not define what happens. This means that if multiple threads of an application all need to

use Cryptoki to access a particular token, it might be appropriate for each thread to have its own session with the token, unless the application can ensure by some other means (e.g., by some locking mechanism) that no sessions are ever used by multiple threads simultaneously. This is true regardless of whether or not the Cryptoki library was initialized in a fashion which permits safe multi-threaded access to it. Even if it is safe to access the library from multiple threads simultaneously, it is still not necessarily safe to use a particular session from multiple threads simultaneously.

6.6.7 Example of use of sessions

We give here a detailed and lengthy example of how multiple applications can make use of sessions in a Cryptoki library. Despite the somewhat painful level of detail, we highly recommend reading through this example carefully to understand session handles and object handles.

We caution that our example is decidedly *not* meant to indicate how multiple applications *should* use Cryptoki simultaneously; rather, it is meant to clarify what uses of Cryptoki's sessions and objects and handles are permissible. In other words, instead of demonstrating good technique here, we demonstrate "pushing the envelope".

For our example, we suppose that two applications, **A** and **B**, are using a Cryptoki library to access a single token **T**. Each application has two threads running: **A** has threads **A1** and **A2**, and **B** has threads **B1** and **B2**. We assume in what follows that there are no instances where multiple threads of a single application simultaneously use the same session, and that the events of our example occur in the order specified, without overlapping each other in time.

- 1. **A1** and **B1** each initialize the Cryptoki library by calling **C_Initialize** (the specifics of Cryptoki functions will be explained in Section 10.12). Note that exactly one call to **C_Initialize** should be made for each application (as opposed to one call for every thread, for example).
- 2. **A1** opens a R/W session and receives the session handle 7 for the session. Since this is the first session to be opened for **A**, it is a public session.
- 3. **A2** opens a R/O session and receives the session handle 4. Since all of **A**'s existing sessions are public sessions, session 4 is also a public session.
- 4. **A1** attempts to log the SO into session 7. The attempt fails, because if session 7 becomes an SO session, then session 4 does, as well, and R/O SO sessions do not exist. **A1** receives an error code indicating that the existence of a R/O session has blocked this attempt to log in (CKR_SESSION_READ_ONLY_EXISTS).
- 5. **A2** logs the normal user into session 7. This turns session 7 into a R/W user session, and turns session 4 into a R/O user session. Note that because **A1** and **A2** belong to

- the same application, they have equal access to all sessions, and therefore, **A2** is able to perform this action.
- 6. **A2** opens a R/W session and receives the session handle 9. Since all of **A**'s existing sessions are user sessions, session 9 is also a user session.
- 7. **A1** closes session 9.
- 8. **B1** attempts to log out session 4. The attempt fails, because **A** and **B** have no access rights to each other's sessions or objects. **B1** receives an error message which indicates that there is no such session handle (CKR SESSION HANDLE INVALID).
- 9. **B2** attempts to close session 4. The attempt fails in precisely the same way as **B1**'s attempt to log out session 4 failed (*i.e.*, **B2** receives a CKR_SESSION_HANDLE_INVALID error code).
- 10. **B1** opens a R/W session and receives the session handle 7. Note that, as far as **B** is concerned, this is the first occurrence of session handle 7. **A**'s session 7 and **B**'s session 7 are completely different sessions.
- 11. **B1** logs the SO into [**B**'s] session 7. This turns **B**'s session 7 into a R/W SO session, and has no effect on either of **A**'s sessions.
- 12. **B2** attempts to open a R/O session. The attempt fails, since **B** already has an SO session open, and R/O SO sessions do not exist. **B1** receives an error message indicating that the existence of an SO session has blocked this attempt to open a R/O session (CKR SESSION READ WRITE SO EXISTS).
- 13. **A1** uses [A's] session 7 to create a session object **O1** of some sort and receives the object handle 7. Note that a Cryptoki implementation may or may not support separate spaces of handles for sessions and objects.
- 14. **B1** uses [**B**'s] session 7 to create a token object **O2** of some sort and receives the object handle 7. As with session handles, different applications have no access rights to each other's object handles, and so **B**'s object handle 7 is entirely different from **A**'s object handle 7. Of course, since **B1** is an SO session, it cannot create private objects, and so **O2** must be a public object (if **B1** attempted to create a private object, the attempt would fail with error code CKR_USER_NOT_LOGGED_IN or CKR_TEMPLATE_INCONSISTENT).
- 15. **B2** uses [**B**'s] session 7 to perform some operation to modify the object associated with [**B**'s] object handle 7. This modifies **O2**.
- 16. **A1** uses [**A**'s] session 4 to perform an object search operation to get a handle for **O2**. The search returns object handle 1. Note that **A**'s object handle 1 and **B**'s object handle 7 now point to the same object.

- 17. **A1** attempts to use [A's] session 4 to modify the object associated with [A's] object handle 1. The attempt fails, because A's session 4 is a R/O session, and is therefore incapable of modifying **O2**, which is a token object. **A1** receives an error message indicating that the session is a R/O session (CKR SESSION READ ONLY).
- 18. **A1** uses [**A**'s] session 7 to modify the object associated with [**A**'s] object handle 1. This time, since **A**'s session 7 is a R/W session, the attempt succeeds in modifying **O2**.
- 19. **B1** uses [**B**'s] session 7 to perform an object search operation to find **O1**. Since **O1** is a session object belonging to **A**, however, the search does not succeed.
- 20. **A2** uses [A's] session 4 to perform some operation to modify the object associated with [A's] object handle 7. This operation modifies **O1**.
- 21. **A2** uses [**A**'s] session 7 to destroy the object associated with [**A**'s] object handle 1. This destroys **O2**.
- 22. **B1** attempts to perform some operation with the object associated with [**B**'s] object handle 7. The attempt fails, since there is no longer any such object. **B1** receives an error message indicating that its object handle is invalid (CKR_OBJECT_HANDLE_INVALID).
- 23. **A1** logs out [**A**'s] session 4. This turns **A**'s session 4 into a R/O public session, and turns **A**'s session 7 into a R/W public session.
- 24. **A1** closes [**A**'s] session 7. This destroys the session object **O1**, which was created by **A**'s session 7.
- 25. **A2** attempt to use [A's] session 4 to perform some operation with the object associated with [A's] object handle 7. The attempt fails, since there is no longer any such object. It returns a CKR OBJECT HANDLE INVALID.
- 26. **A2** executes a call to **C_CloseAllSessions**. This closes [**A**'s] session 4. At this point, if **A** were to open a new session, the session would not be logged in (*i.e.*, it would be a public session).
- 27. **B2** closes [**B**'s] session 7. At this point, if **B** were to open a new session, the session would not be logged in.
- 28. **A** and **B** each call **C** Finalize to indicate that they are done with the Cryptoki library.

6.7 Secondary authentication (Deprecated)

Note: This support may be present for backwards compatibility. Refer to PKCS11 V 2.11 for details.

6.8 Function overview

The Cryptoki API consists of a number of functions, spanning slot and token management and object management, as well as cryptographic functions. These functions are presented in the following table:

Table 8, Summary of Cryptoki Functions

Category	Function	Description
General	C_Initialize	initializes Cryptoki
purpose functions	C_Finalize	clean up miscellaneous Cryptoki- associated resources
	C_GetInfo	obtains general information about Cryptoki
	C_GetFunctionList	obtains entry points of Cryptoki library functions
Slot and token	C_GetSlotList	obtains a list of slots in the system
management	C_GetSlotInfo	obtains information about a particular slot
functions	C_GetTokenInfo	obtains information about a particular token
	C_WaitForSlotEvent	waits for a slot event (token insertion, removal, etc.) to occur
	C_GetMechanismList	obtains a list of mechanisms supported by a token
	C_GetMechanismInfo	obtains information about a particular mechanism
	C_InitToken	initializes a token
	C_InitPIN	initializes the normal user's PIN
	C_SetPIN	modifies the PIN of the current user
Session management functions	C_OpenSession	opens a connection between an application and a particular token or sets up an application callback for token insertion
	C_CloseSession	closes a session
	C_CloseAllSessions	closes all sessions with a token
	C_GetSessionInfo	obtains information about the session
	C_GetOperationState	obtains the cryptographic operations state of a session
	C_SetOperationState	sets the cryptographic operations state of a session
	C_Login	logs into a token
	C_Logout	logs out from a token

Category	Function	Description
Object	C_CreateObject	creates an object
management	C_CopyObject	creates a copy of an object
functions	C_DestroyObject	destroys an object
	C_GetObjectSize	obtains the size of an object in bytes
	C_GetAttributeValue	obtains an attribute value of an object
	C_SetAttributeValue	modifies an attribute value of an object
	C_FindObjectsInit	initializes an object search operation
	C_FindObjects	continues an object search operation
	C_FindObjectsFinal	finishes an object search operation
Encryption	C_EncryptInit	initializes an encryption operation
functions	C_Encrypt	encrypts single-part data
	C_EncryptUpdate	continues a multiple-part encryption
		operation
	C_EncryptFinal	finishes a multiple-part encryption
		operation
Decryption	C_DecryptInit	initializes a decryption operation
functions	C_Decrypt	decrypts single-part encrypted data
	C_DecryptUpdate	continues a multiple-part decryption operation
	C_DecryptFinal	finishes a multiple-part decryption operation
Message	C_DigestInit	initializes a message-digesting operation
digesting	C_Digest	digests single-part data
functions	C_DigestUpdate	continues a multiple-part digesting operation
	C_DigestKey	digests a key
	C_DigestFinal	finishes a multiple-part digesting operation

29

Category	Function	Description
Signing	C_SignInit	initializes a signature operation
and MACing	C_Sign	signs single-part data
functions	C_SignUpdate	continues a multiple-part signature operation
	C_SignFinal	finishes a multiple-part signature operation
	C_SignRecoverInit	initializes a signature operation, where the data can be recovered from the signature
	C_SignRecover	signs single-part data, where the data can be recovered from the signature
Functions for verifying	C_VerifyInit	initializes a verification operation
signatures	C_Verify	verifies a signature on single-part data
and MACs	C_VerifyUpdate	continues a multiple-part verification operation
	C_VerifyFinal	finishes a multiple-part verification operation
	C_VerifyRecoverInit	initializes a verification operation where the data is recovered from the signature
	C_VerifyRecover	verifies a signature on single-part data, where the data is recovered from the signature
Dual-purpose cryptographic	C_DigestEncryptUpdate	continues simultaneous multiple-part digesting and encryption operations
functions	C_DecryptDigestUpdate	continues simultaneous multiple-part decryption and digesting operations
	C_SignEncryptUpdate	continues simultaneous multiple-part signature and encryption operations
	C_DecryptVerifyUpdate	continues simultaneous multiple-part decryption and verification operations
Key	C_GenerateKey	generates a secret key
management	C_GenerateKeyPair	generates a public-key/private-key pair
functions	C_WrapKey	wraps (encrypts) a key
	C_UnwrapKey	unwraps (decrypts) a key
	C_DeriveKey	derives a key from a base key

Category	Function	Description
Random	C_SeedRandom	mixes in additional seed material to the
number		random number generator
generation		
functions	C_GenerateRandom	generates random data
Parallel	C_GetFunctionStatus	legacy function which always returns
function		CKR_FUNCTION_NOT_PARALLEL
management		
functions	C_CancelFunction	legacy function which always returns
		CKR_FUNCTION_NOT_PARALLEL
Callback		application-supplied function to process
function		notifications from Cryptoki

7 Security considerations

As an interface to cryptographic devices, Cryptoki provides a basis for security in a computer or communications system. Two of the particular features of the interface that facilitate such security are the following:

- 1. Access to private objects on the token, and possibly to cryptographic functions and/or certificates on the token as well, requires a PIN. Thus, possessing the cryptographic device that implements the token may not be sufficient to use it; the PIN may also be needed.
- 2. Additional protection can be given to private keys and secret keys by marking them as "sensitive" or "unextractable". Sensitive keys cannot be revealed in plaintext off the token, and unextractable keys cannot be revealed off the token even when encrypted (though they can still be used as keys).

It is expected that access to private, sensitive, or unextractable objects by means other than Cryptoki (e.g., other programming interfaces, or reverse engineering of the device) would be difficult.

If a device does not have a tamper-proof environment or protected memory in which to store private and sensitive objects, the device may encrypt the objects with a master key which is perhaps derived from the user's PIN. The particular mechanism for protecting private objects is left to the device implementation, however.

Based on these features it should be possible to design applications in such a way that the token can provide adequate security for the objects the applications manage.

Of course, cryptography is only one element of security, and the token is only one component in a system. While the token itself may be secure, one must also consider the security of the operating system by which the application interfaces to it, especially since the PIN may be passed through the operating system. This can make it easy for a rogue

application on the operating system to obtain the PIN; it is also possible that other devices monitoring communication lines to the cryptographic device can obtain the PIN. Rogue applications and devices may also change the commands sent to the cryptographic device to obtain services other than what the application requested.

It is important to be sure that the system is secure against such attack. Cryptoki may well play a role here; for instance, a token may be involved in the "booting up" of the system.

We note that none of the attacks just described can compromise keys marked "sensitive," since a key that is sensitive will always remain sensitive. Similarly, a key that is unextractable cannot be modified to be extractable.

An application may also want to be sure that the token is "legitimate" in some sense (for a variety of reasons, including export restrictions and basic security). This is outside the scope of the present standard, but it can be achieved by distributing the token with a built-in, certified public/private-key pair, by which the token can prove its identity. The certificate would be signed by an authority (presumably the one indicating that the token is "legitimate") whose public key is known to the application. The application would verify the certificate and challenge the token to prove its identity by signing a time-varying message with its built-in private key.

Once a normal user has been authenticated to the token, Cryptoki does not restrict which cryptographic operations the user may perform; the user may perform any operation supported by the token. Some tokens may not even require any type of authentication to make use of its cryptographic functions.

8 Platform- and compiler-dependent directives for C or C++

There is a large array of Cryptoki-related data types which are defined in the Cryptoki header files. Certain packing- and pointer-related aspects of these types are platform- and compiler-dependent; these aspects are therefore resolved on a platform-by-platform (or compiler-by-compiler) basis outside of the Cryptoki header files by means of preprocessor directives.

This means that when writing C or C++ code, certain preprocessor directives must be issued before including a Cryptoki header file. These directives are described in the remainder of Section 8.

8.1 Structure packing

Cryptoki structures are packed to occupy as little space as is possible. In particular, on the Win32 and Win16 platforms, Cryptoki structures should be packed with 1-byte alignment. In a UNIX environment, it may or may not be necessary (or even possible) to alter the byte-alignment of structures.

8.2 Pointer-related macros

Because different platforms and compilers have different ways of dealing with different types of pointers, Cryptoki requires the following 6 macros to be set outside the scope of Cryptoki:

♦ CK_PTR

CK_PTR is the "indirection string" a given platform and compiler uses to make a pointer to an object. It is used in the following fashion:

```
typedef CK_BYTE CK_PTR CK_BYTE_PTR;
```

♦ CK_DEFINE_FUNCTION

CK_DEFINE_FUNCTION(returnType, name), when followed by a parenthesesenclosed list of arguments and a function definition, defines a Cryptoki API function in a Cryptoki library. returnType is the return type of the function, and name is its name. It is used in the following fashion:

```
CK_DEFINE_FUNCTION(CK_RV, C_Initialize)(
   CK_VOID_PTR pReserved
)
{
   ...
}
```

♦ CK DECLARE FUNCTION

CK_DECLARE_FUNCTION(returnType, name), when followed by a parentheses-enclosed list of arguments and a semicolon, declares a Cryptoki API function in a Cryptoki library. returnType is the return type of the function, and name is its name. It is used in the following fashion:

```
CK_DECLARE_FUNCTION(CK_RV, C_Initialize)(
    CK_VOID_PTR pReserved
);
```

♦ CK_DECLARE_FUNCTION_POINTER

CK_DECLARE_FUNCTION_POINTER(returnType, name), when followed by a parentheses-enclosed list of arguments and a semicolon, declares a variable or type which is a pointer to a Cryptoki API function in a Cryptoki library. returnType is the return type of the function, and name is its name. It can be used in either of the following fashions to define a function pointer variable, myC_Initialize, which can point to a C_Initialize function in a Cryptoki library (note that neither of the following code snippets actually assigns a value to myC_Initialize):

◆ CK_CALLBACK_FUNCTION

CK_CALLBACK_FUNCTION(returnType, name), when followed by a parentheses-enclosed list of arguments and a semicolon, declares a variable or type which is a pointer to an application callback function that can be used by a Cryptoki API function in a Cryptoki library. returnType is the return type of the function, and name is its name. It can be used in either of the following fashions to define a function pointer variable, myCallback, which can point to an application callback which takes arguments args and returns a CK_RV (note that neither of the following code snippets actually assigns a value to myCallback):

♦ NULL PTR

NULL_PTR is the value of a NULL pointer. In any ANSI C environment—and in many others as well—NULL_PTR should be defined simply as 0.

8.3 Sample platform- and compiler-dependent code

8.3.1 Win32

Developers using Microsoft Developer Studio 5.0 to produce C or C++ code which implements or makes use of a Win32 Cryptoki .dll might issue the following directives before including any Cryptoki header files:

```
#pragma pack(push, cryptoki, 1)
#define CK_IMPORT_SPEC __declspec(dllimport)
```

```
/* Define CRYPTOKI EXPORTS during the build of cryptoki
* libraries. Do not define it in applications.
#ifdef CRYPTOKI EXPORTS
#define CK_EXPORT_SPEC __declspec(dllexport)
#define CK EXPORT SPEC CK IMPORT SPEC
#endif
/* Ensures the calling convention for Win32 builds */
#define CK_CALL_SPEC __cdecl
#define CK_PTR *
#define CK DEFINE FUNCTION(returnType, name) \
 returnType CK EXPORT SPEC CK CALL SPEC name
#define CK_DECLARE_FUNCTION(returnType, name) \
  returnType CK_EXPORT_SPEC CK_CALL_SPEC name
#define CK_DECLARE_FUNCTION_POINTER(returnType, name) \
 returnType CK IMPORT SPEC (CK CALL SPEC CK PTR name)
#define CK_CALLBACK_FUNCTION(returnType, name) \
 returnType (CK_CALL_SPEC CK_PTR name)
#ifndef NULL PTR
#define NULL_PTR 0
#endif
```

Hence the calling convention for all C_xxx functions should correspond to "cdecl" where function parameters are passed from right to left and the caller removes parameters from the stack when the call returns.

After including any Cryptoki header files, they might issue the following directives to reset the structure packing to its earlier value:

```
#pragma pack(pop, cryptoki)
```

8.3.2 Win16

Developers using a pre-5.0 version of Microsoft Developer Studio to produce C or C++ code which implements or makes use of a Win16 Cryptoki .dll might issue the following directives before including any Cryptoki header files:

```
#pragma pack(1)
#define CK_PTR far *
```

```
#define CK_DEFINE_FUNCTION(returnType, name) \
   returnType __export _far _pascal name

#define CK_DECLARE_FUNCTION(returnType, name) \
   returnType __export _far _pascal name

#define CK_DECLARE_FUNCTION_POINTER(returnType, name) \
   returnType __export _far _pascal (* name)

#define CK_CALLBACK_FUNCTION(returnType, name) \
   returnType _far _pascal (* name)

#ifndef NULL_PTR
#define NULL_PTR 0
#endif
```

8.3.3 Generic UNIX

Developers performing generic UNIX development might issue the following directives before including any Cryptoki header files:

```
#define CK_PTR *

#define CK_DEFINE_FUNCTION(returnType, name) \
    returnType name

#define CK_DECLARE_FUNCTION(returnType, name) \
    returnType name

#define CK_DECLARE_FUNCTION_POINTER(returnType, name) \
    returnType (* name)

#define CK_CALLBACK_FUNCTION(returnType, name) \
    returnType (* name)

#define NULL_PTR
#define NULL_PTR 0
#endif
```

9 General data types

The general Cryptoki data types are described in the following subsections. The data types for holding parameters for various mechanisms, and the pointers to those parameters, are not described here; these types are described with the information on the mechanisms themselves, in Section 12.

A C or C++ source file in a Cryptoki application or library can define all these types (the types described here and the types that are specifically used for particular mechanism parameters) by including the top-level Cryptoki include file, pkcs11.h. pkcs11.h, in turn, includes the other Cryptoki include files, pkcs11t.h and pkcs11f.h. A source file can also include just pkcs11t.h (instead of pkcs11.h); this defines most (but not all) of the types specified here.

When including either of these header files, a source file must specify the preprocessor directives indicated in Section 8.

9.1 General information

Cryptoki represents general information with the following types:

♦ CK VERSION; CK VERSION PTR

CK_VERSION is a structure that describes the version of a Cryptoki interface, a Cryptoki library, or an SSL implementation, or the hardware or firmware version of a slot or token. It is defined as follows:

```
typedef struct CK_VERSION {
   CK_BYTE major;
   CK_BYTE minor;
} CK_VERSION;
```

The fields of the structure have the following meanings:

major major version number (the integer portion of the version)

minor minor version number (the hundredths portion of the version)

Example: For version 1.0, major = 1 and minor = 0. For version 2.10, major = 2 and minor = 10. Table 9Table 9 below lists the major and minor version values for the officially published Cryptoki specifications.

Table 9, Major and minor version values for published Cryptoki specifications

Version	major	minor
1.0	0x01	0x00
2.01	0x02	0x01
2.10	0x02	0x0a
2.11	0x02	0x0b
2.20	0x02	0x14

Minor revisions of the Cryptoki standard are always upwardly compatible within the same major version number.

CK VERSION PTR is a pointer to a CK VERSION.

♦ CK_INFO; CK_INFO_PTR

CK INFO provides general information about Cryptoki. It is defined as follows:

```
typedef struct CK_INFO {
   CK_VERSION cryptokiVersion;
   CK_UTF8CHAR manufacturerID[32];
   CK_FLAGS flags;
   CK_UTF8CHAR libraryDescription[32];
   CK_VERSION libraryVersion;
} CK_INFO;
```

The fields of the structure have the following meanings:

cryptokiVersion	Cryptoki interface version number, for compatibility with future revisions of this interface
manufacturerID	ID of the Cryptoki library manufacturer. Must be padded with the blank character (''). Should <i>not</i> be null-terminated.
flags	bit flags reserved for future versions. Must be zero for this version
libraryDescription	character-string description of the library. Must be padded with the blank character (''). Should <i>not</i> be null-terminated.
libraryVersion	Cryptoki library version number

For libraries written to this document, the value of *cryptokiVersion* should match the version of this document; the value of *libraryVersion* is the version number of the library software itself.

CK INFO PTR is a pointer to a CK INFO.

♦ CK NOTIFICATION

CK_NOTIFICATION holds the types of notifications that Cryptoki provides to an application. It is defined as follows:

```
typedef CK_ULONG CK_NOTIFICATION;
```

For this version of Cryptoki, the following types of notifications are defined:

```
CKN_SURRENDER
```

The notifications have the following meanings:

CKN SURRENDER

Cryptoki is surrendering the execution of a function executing in a session so that the application may perform other operations. After performing any desired operations, the application should indicate to Cryptoki whether to continue or cancel the function (see Section 11.17.1).

9.2 Slot and token types

Cryptoki represents slot and token information with the following types:

♦ CK SLOT ID; CK SLOT ID PTR

CK_SLOT_ID is a Cryptoki-assigned value that identifies a slot. It is defined as follows:

```
typedef CK_ULONG CK_SLOT_ID;
```

A list of **CK_SLOT_ID**s is returned by **C_GetSlotList**. A priori, *any* value of **CK_SLOT_ID** can be a valid slot identifier—in particular, a system may have a slot identified by the value 0. It need not have such a slot, however.

CK SLOT ID PTR is a pointer to a CK SLOT ID.

♦ CK SLOT INFO; CK SLOT INFO PTR

CK_SLOT_INFO provides information about a slot. It is defined as follows:

```
typedef struct CK_SLOT_INFO {
   CK_UTF8CHAR slotDescription[64];
   CK_UTF8CHAR manufacturerID[32];
   CK_FLAGS flags;
   CK_VERSION hardwareVersion;
   CK_VERSION firmwareVersion;
} CK_SLOT_INFO;
```

The fields of the structure have the following meanings:

character-string description of the slot. Must be padded with the blank character (''). Should not be null-terminated.

manufacturerID ID of the slot manufacturer. Must be padded with the blank character (''). Should not be null-terminated.

flags bits flags that provide capabilities of the slot. The flags are defined below

hardwareVersion version number of the slot's hardware

firmwareVersion version number of the slot's firmware

The following table defines the *flags* field:

Table 1010, Slot Information Flags

Bit Flag	Mask	Meaning	
CKF_TOKEN_PRESENT	0x00000001	TRUE if a token is present in the slot	
		(e.g., a device is in the reader)	
CKF_REMOVABLE_DEVICE	0x00000002	TRUE if the reader supports	
		removable devices	
CKF_HW_SLOT	0x00000004	TRUE if the slot is a hardware slot, as	
		opposed to a software slot	
		implementing a "soft token"	

For a given slot, the value of the **CKF_REMOVABLE_DEVICE** flag *never changes*. In addition, if this flag is not set for a given slot, then the **CKF_TOKEN_PRESENT** flag for that slot is *always* set. That is, if a slot does not support a removable device, then that slot always has a token in it.

CK_SLOT_INFO_PTR is a pointer to a CK_SLOT_INFO.

♦ CK TOKEN INFO; CK TOKEN INFO PTR

CK_TOKEN_INFO provides information about a token. It is defined as follows:

```
typedef struct CK_TOKEN_INFO {
  CK_UTF8CHAR label[32];
  CK_UTF8CHAR manufacturerID[32];
 CK UTF8CHAR model[16];
  CK CHAR serialNumber[16];
  CK_FLAGS flags;
  CK_ULONG ulMaxSessionCount;
  CK ULONG ulSessionCount;
  CK ULONG ulMaxRwSessionCount;
  CK ULONG ulRwSessionCount;
  CK ULONG ulMaxPinLen;
  CK_ULONG ulMinPinLen;
  CK_ULONG ulTotalPublicMemory;
  CK ULONG ulFreePublicMemory;
 CK ULONG ulTotalPrivateMemory;
  CK_ULONG ulFreePrivateMemory;
  CK VERSION hardwareVersion;
 CK_VERSION firmwareVersion;
  CK CHAR utcTime[16];
} CK TOKEN INFO;
```

The fields of the structure have the following meanings:

label application-defined label, assigned during token initialization. Must be padded with the blank character (' '). Should not be null-terminated. ID of the device manufacturer. Must be padded with manufacturerID the blank character (' '). Should not be nullterminated. model of the device. Must be padded with the blank model character (' '). Should not be null-terminated. serialNumber character-string serial number of the device. Must be padded with the blank character (' '). Should not be null-terminated. bit flags indicating capabilities and status of the device flags as defined below ulMaxSessionCount maximum number of sessions that can be opened with the token at one time by a single application (see note below)

ulSessionCount number of sessions that this application currently has

open with the token (see note below)

ulMaxRwSessionCount maximum number of read/write sessions that can be

opened with the token at one time by a single

application (see note below)

ulRwSessionCount number of read/write sessions that this application

currently has open with the token (see note below)

ulMaxPinLen maximum length in bytes of the PIN

ulMinPinLen minimum length in bytes of the PIN

ulTotalPublicMemory the total amount of memory on the token in bytes in

which public objects may be stored (see note below)

ulFreePublicMemory the amount of free (unused) memory on the token in

bytes for public objects (see note below)

ulTotalPrivateMemory the total amount of memory on the token in bytes in

which private objects may be stored (see note below)

ulFreePrivateMemory the amount of free (unused) memory on the token in

bytes for private objects (see note below)

hardwareVersion version number of hardware

firmwareVersion version number of firmware

utcTime current time as a character-string of length 16,

represented in the format YYYYMMDDhhmmssxx (4 characters for the year; 2 characters each for the month, the day, the hour, the minute, and the second; and 2 additional reserved '0' characters). The value of this field only makes sense for tokens equipped with a clock, as indicated in the token information flags (see

below)

The following table defines the *flags* field:

Table 1111, Token Information Flags

Bit Flag	Mask	Meaning
CKF_RNG	0x00000001	TRUE if the token has its own random number generator
CKF_WRITE_PROTECTED	0x00000002	TRUE if the token is write-protected (see below)
CKF_LOGIN_REQUIRED	0x00000004	TRUE if there are some cryptographic functions that a user must be logged in to perform
CKF_USER_PIN_INITIALIZED	0x00000008	TRUE if the normal user's PIN has been initialized
CKF_RESTORE_KEY_NOT_NEEDED	0x00000020	TRUE if a successful save of a session's cryptographic operations state always contains all keys needed to restore the state of the session
CKF_CLOCK_ON_TOKEN	0x00000040	TRUE if token has its own hardware clock
CKF_PROTECTED_AUTHENTICATION_PATH	0x00000100	TRUE if token has a "protected authentication path", whereby a user can log into the token without passing a PIN through the Cryptoki library

Bit Flag	Mask	Meaning
CKF_DUAL_CRYPTO_OPERATIONS	0x00000200	TRUE if a single session with the token can perform dual cryptographic operations (see Section 11.13)
CKF_TOKEN_INITIALIZED	0x00000400	TRUE if the token has been initialized using C_InitializeToken or an equivalent mechanism outside the scope of this standard. Calling C_InitializeToken when this flag is set will cause the token to be reinitialized.
CKF_USER_PIN_COUNT_LOW	0x00010000	TRUE if an incorrect user login PIN has been entered at least once since the last successful authentication.
CKF_USER_PIN_FINAL_TRY	0x00020000	TRUE if supplying an incorrect user PIN will it to become locked.
CKF_USER_PIN_LOCKED	0x00040000	TRUE if the user PIN has been locked. User login to the token is not possible.

Bit Flag	Mask	Meaning
CKF_USER_PIN_TO_BE_CHANGED	0x00080000	TRUE if the user PIN value is the default value set by token initialization or manufacturing, or the PIN has been expired by the card.
CKF_SO_PIN_COUNT_LOW	0x00100000	TRUE if an incorrect SO login PIN has been entered at least once since the last successful authentication.
CKF_SO_PIN_FINAL_TRY	0x00200000	TRUE if supplying an incorrect SO PIN will it to become locked.
CKF_SO_PIN_LOCKED	0x00400000	TRUE if the SO PIN has been locked. User login to the token is not possible.
CKF_SO_PIN_TO_BE_CHANGED	0x00800000	TRUE if the SO PIN value is the default value set by token initialization or manufacturing, or the PIN has been expired by the card.

Exactly what the **CKF_WRITE_PROTECTED** flag means is not specified in Cryptoki. An application may be unable to perform certain actions on a write-protected token; these actions can include any of the following, among others:

- Creating/modifying/deleting any object on the token.
- Creating/modifying/deleting a token object on the token.
- Changing the SO's PIN.

• Changing the normal user's PIN.

The token may change the value of the **CKF_WRITE_PROTECTED** flag depending on the session state to implement its object management policy. For instance, the token may set the **CKF_WRITE_PROTECTED** flag to TRUE unless the session state is R/W SO or R/W User to implement a policy that does not allow any objects, public or private, to be created, modified, or deleted unless the user has successfully called C Login.

The CKF_USER_PIN_COUNT_LOW, CKF_USER_PIN_COUNT_LOW, CKF_USER_PIN_FINAL_TRY, and CKF_SO_PIN_FINAL_TRY flags may always be set to FALSE if the token does not support the functionality or will not reveal the information because of its security policy.

The CKF_USER_PIN_TO_BE_CHANGED and CKF_SO_PIN_TO_BE_CHANGED flags may always be set to FALSE if the token does not support the functionality. If a PIN is set to the default value, or has expired, the appropriate CKF_USER_PIN_TO_BE_CHANGED or CKF_SO_PIN_TO_BE_CHANGED flag is set to TRUE. When either of these flags are TRUE, logging in with the corresponding PIN will succeed, but only the C_SetPIN function can be called. Calling any other function that required the user to be logged in will cause CKR_PIN_EXPIRED to be returned until C_SetPIN is called successfully.

Note: The fields ulMaxSessionCount, ulSessionCount, ulMaxRwSessionCount, ulRwSessionCount, ulTotalPublicMemory, ulFreePublicMemory, ulTotalPrivateMemory, and ulFreePrivateMemory can have the special value CK_UNAVAILABLE_INFORMATION, which means that the token and/or library is unable or unwilling to provide that information. In addition, the fields ulMaxSessionCount and ulMaxRwSessionCount can have the special value CK_EFFECTIVELY_INFINITE, which means that there is no practical limit on the number of sessions (resp. R/W sessions) an application can have open with the token.

These values are defined as

```
CK_UNAVAILABLE_INFORMATION CK_EFFECTIVELY_INFINITE
```

It is important to check these fields for these special values. This is particularly true for CK_EFFECTIVELY_INFINITE, since an application seeing this value in the *ulMaxSessionCount* or *ulMaxRwSessionCount* field would otherwise conclude that it can't open *any* sessions with the token, which is far from being the case.

The upshot of all this is that the correct way to interpret (for example) the *ulMaxSessionCount* field is something along the lines of the following:

```
CK_TOKEN_INFO info;
```

•

CK_TOKEN_INFO_PTR is a pointer to a CK_TOKEN_INFO.

9.3 Session types

Cryptoki represents session information with the following types:

♦ CK_SESSION_HANDLE; CK_SESSION_HANDLE_PTR

CK_SESSION_HANDLE is a Cryptoki-assigned value that identifies a session. It is defined as follows:

```
typedef CK_ULONG CK_SESSION_HANDLE;
```

Valid session handles in Cryptoki always have nonzero values. For developers' convenience, Cryptoki defines the following symbolic value:

```
CK_INVALID_HANDLE
```

CK SESSION HANDLE PTR is a pointer to a CK SESSION HANDLE.

♦ CK USER TYPE

CK_USER_TYPE holds the types of Cryptoki users described in Section 6.4, and, in addition, a context-specific type described in Section 10.9. It is defined as follows:

```
typedef CK_ULONG CK_USER_TYPE;
```

For this version of Cryptoki, the following types of users are defined:

```
CKU_SO
CKU_USER
CKU_CONTEXT_SPECIFIC
```

◆ CK STATE

CK_STATE holds the session state, as described in Sections 6.6.1 and 6.6.2. It is defined as follows:

```
typedef CK_ULONG CK_STATE;
```

For this version of Cryptoki, the following session states are defined:

```
CKS_RO_PUBLIC_SESSION
CKS_RO_USER_FUNCTIONS
CKS_RW_PUBLIC_SESSION
CKS_RW_USER_FUNCTIONS
CKS_RW_SO_FUNCTIONS
```

◆ CK_SESSION_INFO; CK_SESSION_INFO_PTR

CK_SESSION_INFO provides information about a session. It is defined as follows:

```
typedef struct CK_SESSION_INFO {
   CK_SLOT_ID slotID;
   CK_STATE state;
   CK_FLAGS flags;
   CK_ULONG ulDeviceError;
} CK_SESSION_INFO;
```

The fields of the structure have the following meanings:

```
    slotID ID of the slot that interfaces with the token
    state the state of the session
    flags bit flags that define the type of session; the flags are defined below
    ulDeviceError an error code defined by the cryptographic device. Used for errors not covered by Cryptoki.
```

The following table defines the *flags* field:

Table 1212, Session Information Flags

Bit Flag	Mask	Meaning
CKF_RW_SESSION	0x00000002	TRUE if the session is read/write; FALSE if the session is read-only
CKF_SERIAL_SESSION	0x00000004	This flag is provided for backward compatibility, and should always be set to TRUE

CK SESSION INFO PTR is a pointer to a CK SESSION INFO.

9.4 Object types

Cryptoki represents object information with the following types:

♦ CK OBJECT HANDLE; CK OBJECT HANDLE PTR

CK_OBJECT_HANDLE is a token-specific identifier for an object. It is defined as follows:

```
typedef CK_ULONG CK_OBJECT_HANDLE;
```

When an object is created or found on a token by an application, Cryptoki assigns it an object handle for that application's sessions to use to access it. A particular object on a token does not necessarily have a handle which is fixed for the lifetime of the object; however, if a particular session can use a particular handle to access a particular object, then that session will continue to be able to use that handle to access that object as long as the session continues to exist, the object continues to exist, and the object continues to be accessible to the session.

Valid object handles in Cryptoki always have nonzero values. For developers' convenience, Cryptoki defines the following symbolic value:

```
CK_INVALID_HANDLE
```

CK OBJECT HANDLE PTR is a pointer to a CK OBJECT HANDLE.

◆ CK OBJECT CLASS; CK OBJECT CLASS PTR

CK_OBJECT_CLASS is a value that identifies the classes (or types) of objects that Cryptoki recognizes. It is defined as follows:

typedef CK_ULONG CK_OBJECT_CLASS;

Object classes are defined with the objects that use them. The type is specified on an object through the CKA CLASS attribute of the object.

Vendor defined values for this type may also be specified.

```
CKO_VENDOR_ DEFINED
```

Object classes **CKO_VENDOR_DEFINED** and above are permanently reserved for token vendors. For interoperability, vendors should register their object classes through the PKCS process.

CK OBJECT CLASS PTR is a pointer to a CK OBJECT CLASS.

♦ CK_HW_FEATURE_TYPE

CK_HW_FEATURE_TYPE is a value that identifies a hardware feature type of a device. It is defined as follows:

```
typedef CK_ULONG CK_HW_FEATURE_TYPE;
```

Hardware feature types are defined with the objects that use them. The type is specified on an object through the CKA HW FEATURE TYPE attribute of the object.

Vendor defined values for this type may also be specified.

```
CKH_VENDOR_DEFINED
```

Feature types **CKH_VENDOR_DEFINED** and above are permanently reserved for token vendors. For interoperability, vendors should register their feature types through the PKCS process.

◆ CK_KEY_TYPE

CK KEY TYPE is a value that identifies a key type. It is defined as follows:

```
typedef CK_ULONG CK_KEY_TYPE;
```

Key types are defined with the objects and mechanisms that use them. The key type is specified on an object through the CKA_KEY_TYPE attribute of the object.

Vendor defined values for this type may also be specified.

```
CKK VENDOR DEFINED
```

Key types **CKK_VENDOR_DEFINED** and above are permanently reserved for token vendors. For interoperability, vendors should register their key types through the PKCS process.

◆ CK CERTIFICATE TYPE

CK_CERTIFICATE_TYPE is a value that identifies a certificate type. It is defined as follows:

```
typedef CK ULONG CK CERTIFICATE TYPE;
```

Certificate types are defined with the objects and mechanisms that use them. The certificate type is specified on an object through the CKA_CERTIFICATE_TYPE attribute of the object.

Vendor defined values for this type may also be specified.

```
CKC VENDOR DEFINED
```

Certificate types CKC_VENDOR_DEFINED and above are permanently reserved for token vendors. For interoperability, vendors should register their certificate types through the PKCS process.

♦ CK_ATTRIBUTE_TYPE

CK_ATTRIBUTE_TYPE is a value that identifies an attribute type. It is defined as follows:

```
typedef CK_ULONG CK_ATTRIBUTE_TYPE;
```

Attributes are defined with the objects and mechanisms that use them. Attributes are specified on an object as a list of type, length value items. These are often specified as an attribute template.

Vendor defined values for this type may also be specified.

```
CKA_VENDOR_DEFINED
```

Attribute types **CKA_VENDOR_DEFINED** and above are permanently reserved for token vendors. For interoperability, vendors should register their attribute types through the PKCS process.

♦ CK ATTRIBUTE; CK ATTRIBUTE PTR

CK_ATTRIBUTE is a structure that includes the type, value, and length of an attribute. It is defined as follows:

```
typedef struct CK_ATTRIBUTE {
   CK_ATTRIBUTE_TYPE type;
   CK_VOID_PTR pValue;
   CK_ULONG ulValueLen;
} CK_ATTRIBUTE;
```

The fields of the structure have the following meanings:

```
type the attribute typepValue pointer to the value of the attributeulValueLen length in bytes of the value
```

If an attribute has no value, then ulValueLen = 0, and the value of pValue is irrelevant. An array of **CK_ATTRIBUTE**s is called a "template" and is used for creating, manipulating and searching for objects. The order of the attributes in a template *never* matters, even if the template contains vendor-specific attributes. Note that pValue is a "void" pointer, facilitating the passing of arbitrary values. Both the application and Cryptoki library must ensure that the pointer can be safely cast to the expected type (*i.e.*, without word-alignment errors).

CK_ATTRIBUTE_PTR is a pointer to a **CK_ATTRIBUTE**.

◆ CK DATE

CK DATE is a structure that defines a date. It is defined as follows:

```
typedef struct CK_DATE {
   CK_CHAR year[4];
   CK_CHAR month[2];
   CK_CHAR day[2];
}
```

The fields of the structure have the following meanings:

```
year the year ("1900" - "9999")

month the month ("01" - "12")

day the day ("01" - "31")
```

The fields hold numeric characters from the character set in <u>Table 3</u> not the literal byte values.

When a Cryptoki object carries an attribute of this type, and the default value of the attribute is specified to be "empty," then Cryptoki libraries shall set the attribute's a *ulValueLen* to 0.

Note that implementations of previous versions of Cryptoki may have used other methods to identify an "empty" attribute of type CK_DATE, and that applications that needs to interoperate with these libraries therefore have to be flexible in what they accept as an empty value.

9.5 Data types for mechanisms

Cryptoki supports the following types for describing mechanisms and parameters to them:

◆ CK_MECHANISM_TYPE; CK_MECHANISM_TYPE_PTR

CK_MECHANISM_TYPE is a value that identifies a mechanism type. It is defined as follows:

```
typedef CK_ULONG CK_MECHANISM_TYPE;
```

Mechanism types are defined with the objects and mechanism descriptions that use them.

Vendor defined values for this type may also be specified.

```
CKM_VENDOR_DEFINED
```

Mechanism types **CKM_VENDOR_DEFINED** and above are permanently reserved for token vendors. For interoperability, vendors should register their mechanism types through the PKCS process.

CK_MECHANISM_TYPE_PTR is a pointer to a CK_MECHANISM_TYPE.

♦ CK MECHANISM; CK MECHANISM PTR

CK_MECHANISM is a structure that specifies a particular mechanism and any parameters it requires. It is defined as follows:

```
typedef struct CK_MECHANISM {
   CK_MECHANISM_TYPE mechanism;
   CK_VOID_PTR pParameter;
   CK_ULONG ulParameterLen;
} CK_MECHANISM;
```

The fields of the structure have the following meanings:

mechanism the type of mechanism

pParameter pointer to the parameter if required by the mechanism

ulParameterLen length in bytes of the parameter

Note that *pParameter* is a "void" pointer, facilitating the passing of arbitrary values. Both the application and the Cryptoki library must ensure that the pointer can be safely cast to the expected type (*i.e.*, without word-alignment errors).

CK_MECHANISM_PTR is a pointer to a CK_MECHANISM.

◆ CK_MECHANISM_INFO; CK_MECHANISM_INFO_PTR

CK_MECHANISM_INFO is a structure that provides information about a particular mechanism. It is defined as follows:

```
typedef struct CK_MECHANISM_INFO {
   CK_ULONG ulMinKeySize;
   CK_ULONG ulMaxKeySize;
   CK_FLAGS flags;
} CK_MECHANISM_INFO;
```

The fields of the structure have the following meanings:

ulMinKeySize the minimum size of the key for the mechanism

(whether this is measured in bits or in bytes is

mechanism-dependent)

ulMaxKeySize the maximum size of the key for the mechanism

(whether this is measured in bits or in bytes is

mechanism-dependent)

flags bit flags specifying mechanism capabilities

For some mechanisms, the *ulMinKeySize* and *ulMaxKeySize* fields have meaningless values.

The following table defines the *flags* field:

Table 1313, Mechanism Information Flags

Bit Flag	Mask	Meaning
CKF_HW	0x00000001	TRUE if the mechanism is performed by the device; FALSE if the mechanism is performed in software
CKF_ENCRYPT	0x00000100	TRUE if the mechanism can be used with C_EncryptInit
CKF_DECRYPT	0x00000200	TRUE if the mechanism can be used with C_DecryptInit
CKF_DIGEST	0x00000400	TRUE if the mechanism can be used with C_DigestInit
CKF_SIGN	0x00000800	TRUE if the mechanism can be used with C_SignInit
CKF_SIGN_RECOVER	0x00001000	TRUE if the mechanism can be used with C_SignRecoverInit
CKF_VERIFY	0x00002000	TRUE if the mechanism can be used with C_VerifyInit
CKF_VERIFY_RECOVER	0x00004000	TRUE if the mechanism can be used with C_VerifyRecoverInit
CKF_GENERATE	0x00008000	TRUE if the mechanism can be used with C_GenerateKey
CKF_GENERATE_KEY_PAIR	0x00010000	TRUE if the mechanism can be used with C_GenerateKeyPair
CKF_WRAP	0x00020000	TRUE if the mechanism can be used with C_WrapKey
CKF_UNWRAP	0x00040000	TRUE if the mechanism can be used with C_UnwrapKey
CKF_DERIVE	0x00080000	TRUE if the mechanism can be used with C_DeriveKey
CKF_EXTENSION	0x80000000	TRUE if there is an extension to the flags; FALSE if no extensions. Must be FALSE for this version.

CK_MECHANISM_INFO_PTR is a pointer to a CK_MECHANISM_INFO.

9.6 Function types

Cryptoki represents information about functions with the following data types:

♦ CK RV

CK_RV is a value that identifies the return value of a Cryptoki function. It is defined as follows:

```
typedef CK_ULONG CK_RV;
```

Vendor defined values for this type may also be specified.

```
CKR_VENDOR_DEFINED
```

Section 11.1 defines the meaning of each **CK_RV** value. Return values **CKR_VENDOR_DEFINED** and above are permanently reserved for token vendors. For interoperability, vendors should register their return values through the PKCS process.

♦ CK NOTIFY

CK_NOTIFY is the type of a pointer to a function used by Cryptoki to perform notification callbacks. It is defined as follows:

```
typedef CK_CALLBACK_FUNCTION(CK_RV, CK_NOTIFY)(
   CK_SESSION_HANDLE hSession,
   CK_NOTIFICATION event,
   CK_VOID_PTR pApplication
);
```

The arguments to a notification callback function have the following meanings:

hSession The handle of the session performing the callback

event The type of notification callback

pApplication An application-defined value. This is the same value

as was passed to C OpenSession to open the session

performing the callback

♦ CK C XXX

Cryptoki also defines an entire family of other function pointer types. For each function C_XXX in the Cryptoki API (see Section 10.12 for detailed information about each of them), Cryptoki defines a type CK_C_XXX, which is a pointer to a function with the same arguments and return value as C_XXX has. An appropriately-set variable of type CK C XXX may be used by an application to call the Cryptoki function C XXX.

◆ CK_FUNCTION_LIST; CK FUNCTION LIST PTR PTR

CK_FUNCTION_LIST_PTR;

CK_FUNCTION_LIST is a structure which contains a Cryptoki version and a function pointer to each function in the Cryptoki API. It is defined as follows:

```
typedef struct CK_FUNCTION_LIST {
  CK VERSION version;
 CK_C_Initialize C_Initialize;
  CK C Finalize C Finalize;
  CK_C_GetInfo C_GetInfo;
  CK_C_GetFunctionList C_GetFunctionList;
  CK_C_GetSlotList C_GetSlotList;
  CK C GetSlotInfo C GetSlotInfo;
  CK_C_GetTokenInfo C_GetTokenInfo;
  CK_C_GetMechanismList C_GetMechanismList;
  CK_C_GetMechanismInfo C_GetMechanismInfo;
  CK_C_InitToken C_InitToken;
  CK_C_InitPIN C_InitPIN;
  CK_C_SetPIN C_SetPIN;
  CK_C_OpenSession C_OpenSession;
  CK_C_CloseSession C_CloseSession;
  CK C CloseAllSessions C CloseAllSessions;
  CK_C_GetSessionInfo C_GetSessionInfo;
  CK_C_GetOperationState C_GetOperationState;
  CK_C_SetOperationState C_SetOperationState;
  CK_C_Login C_Login;
  CK C Logout C Logout;
  CK_C_CreateObject C_CreateObject;
  CK_C_CopyObject C_CopyObject;
  CK_C_DestroyObject C_DestroyObject;
  CK_C_GetObjectSize C_GetObjectSize;
  CK_C_GetAttributeValue C_GetAttributeValue;
 CK_C_SetAttributeValue C_SetAttributeValue;
  CK_C_FindObjectsInit C_FindObjectsInit;
  CK_C_FindObjects C_FindObjects;
  CK_C_FindObjectsFinal C_FindObjectsFinal;
  CK_C_EncryptInit C_EncryptInit;
  CK_C_Encrypt C_Encrypt;
  CK_C_EncryptUpdate C_EncryptUpdate;
  CK_C_EncryptFinal C_EncryptFinal;
  CK_C_DecryptInit C_DecryptInit;
  CK_C_Decrypt C_Decrypt;
  CK_C_DecryptUpdate C_DecryptUpdate;
  CK_C_DecryptFinal C_DecryptFinal;
  CK C DigestInit C DigestInit;
  CK_C_Digest C_Digest;
  CK_C_DigestUpdate C_DigestUpdate;
  CK_C_DigestKey C_DigestKey;
```

```
CK C DigestFinal C DigestFinal;
  CK_C_SignInit C_SignInit;
  CK_C_Sign C_Sign;
  CK_C_SignUpdate C_SignUpdate;
  CK_C_SignFinal C_SignFinal;
  CK_C_SignRecoverInit C_SignRecoverInit;
  CK C SignRecover C SignRecover;
  CK_C_VerifyInit C_VerifyInit;
  CK_C_Verify C_Verify;
  CK_C_VerifyUpdate C_VerifyUpdate;
  CK_C_VerifyFinal C_VerifyFinal;
  CK_C_VerifyRecoverInit C_VerifyRecoverInit;
  CK_C_VerifyRecover C_VerifyRecover;
  CK_C_DigestEncryptUpdate C_DigestEncryptUpdate;
  CK_C_DecryptDigestUpdate C_DecryptDigestUpdate;
  CK C SignEncryptUpdate C SignEncryptUpdate;
  CK_C_DecryptVerifyUpdate C_DecryptVerifyUpdate;
  CK_C_GenerateKey C_GenerateKey;
  CK_C_GenerateKeyPair C_GenerateKeyPair;
  CK_C_WrapKey C_WrapKey;
  CK_C_UnwrapKey C_UnwrapKey;
  CK_C_DeriveKey C_DeriveKey;
  CK_C_SeedRandom C_SeedRandom;
 CK_C_GenerateRandom C_GenerateRandom;
  CK_C_GetFunctionStatus C_GetFunctionStatus;
 CK_C_CancelFunction C_CancelFunction;
  CK C WaitForSlotEvent C WaitForSlotEvent;
} CK_FUNCTION_LIST;
```

Each Cryptoki library has a static **CK_FUNCTION_LIST** structure, and a pointer to it (or to a copy of it which is also owned by the library) may be obtained by the **C_GetFunctionList** function (see Section 11.2). The value that this pointer points to can be used by an application to quickly find out where the executable code for each function in the Cryptoki API is located. *Every function in the Cryptoki API must have an entry point defined in the Cryptoki library's CK_FUNCTION_LIST structure. If a particular function in the Cryptoki API is not supported by a library, then the function pointer for that function in the library's CK_FUNCTION_LIST structure should point to a function stub which simply returns CKR_FUNCTION_NOT_SUPPORTED.*

An application may or may not be able to modify a Cryptoki library's static **CK_FUNCTION_LIST** structure. Whether or not it can, it should never attempt to do so.

CK_FUNCTION_LIST_PTR is a pointer to a CK_FUNCTION_LIST.

CK_FUNCTION_LIST_PTR_PTR is a pointer to a CK_FUNCTION_LIST_PTR.

9.7 Locking-related types

The types in this section are provided solely for applications which need to access Cryptoki from multiple threads simultaneously. *Applications which will not do this need not use any of these types*.

♦ CK_CREATEMUTEX

CK_CREATEMUTEX is the type of a pointer to an application-supplied function which creates a new mutex object and returns a pointer to it. It is defined as follows:

```
typedef CK_CALLBACK_FUNCTION(CK_RV, CK_CREATEMUTEX)(
    CK_VOID_PTR_PTR ppMutex
);
```

Calling a **CK_CREATEMUTEX** function returns the pointer to the new mutex object in the location pointed to by *ppMutex*. Such a function should return one of the following values: CKR_OK, CKR_GENERAL_ERROR, CKR_HOST_MEMORY.

♦ CK DESTROYMUTEX

CK_DESTROYMUTEX is the type of a pointer to an application-supplied function which destroys an existing mutex object. It is defined as follows:

```
typedef CK_CALLBACK_FUNCTION(CK_RV, CK_DESTROYMUTEX)(
    CK_VOID_PTR pMutex
);
```

The argument to a **CK_DESTROYMUTEX** function is a pointer to the mutex object to be destroyed. Such a function should return one of the following values: CKR_OK, CKR_GENERAL_ERROR, CKR_HOST_MEMORY, CKR_MUTEX_BAD.

♦ CK_LOCKMUTEX and CK_UNLOCKMUTEX

CK_LOCKMUTEX is the type of a pointer to an application-supplied function which locks an existing mutex object. **CK_UNLOCKMUTEX** is the type of a pointer to an application-supplied function which unlocks an existing mutex object. The proper behavior for these types of functions is as follows:

- If a CK_LOCKMUTEX function is called on a mutex which is not locked, the calling thread obtains a lock on that mutex and returns.
- If a CK_LOCKMUTEX function is called on a mutex which is locked by some thread other than the calling thread, the calling thread blocks and waits for that mutex to be unlocked.

- If a CK_LOCKMUTEX function is called on a mutex which is locked by the calling thread, the behavior of the function call is undefined.
- If a **CK_UNLOCKMUTEX** function is called on a mutex which is locked by the calling thread, that mutex is unlocked and the function call returns. Furthermore:
 - If exactly one thread was blocking on that particular mutex, then that thread stops blocking, obtains a lock on that mutex, and its **CK_LOCKMUTEX** call returns.
 - If more than one thread was blocking on that particular mutex, then exactly one of the blocking threads is selected somehow. That lucky thread stops blocking, obtains a lock on the mutex, and its **CK_LOCKMUTEX** call returns. All other threads blocking on that particular mutex continue to block.
- If a CK_UNLOCKMUTEX function is called on a mutex which is not locked, then the function call returns the error code CKR MUTEX NOT LOCKED.
- If a CK_UNLOCKMUTEX function is called on a mutex which is locked by some thread other than the calling thread, the behavior of the function call is undefined.

CK LOCKMUTEX is defined as follows:

```
typedef CK_CALLBACK_FUNCTION(CK_RV, CK_LOCKMUTEX)(
    CK_VOID_PTR pMutex
);
```

The argument to a **CK_LOCKMUTEX** function is a pointer to the mutex object to be locked. Such a function should return one of the following values: CKR_OK, CKR_GENERAL_ERROR, CKR_HOST_MEMORY, CKR_MUTEX_BAD.

CK_UNLOCKMUTEX is defined as follows:

```
typedef CK_CALLBACK_FUNCTION(CK_RV, CK_UNLOCKMUTEX)(
    CK_VOID_PTR pMutex
);
```

The argument to a **CK_UNLOCKMUTEX** function is a pointer to the mutex object to be unlocked. Such a function should return one of the following values: CKR_OK, CKR_GENERAL_ERROR, CKR_HOST_MEMORY, CKR_MUTEX_BAD, CKR_MUTEX_NOT_LOCKED.

♦ CK C INITIALIZE ARGS; CK C INITIALIZE ARGS PTR

CK_C_INITIALIZE_ARGS is a structure containing the optional arguments for the **C_Initialize** function. For this version of Cryptoki, these optional arguments are all concerned with the way the library deals with threads. **CK_C_INITIALIZE_ARGS** is defined as follows:

```
typedef struct CK_C_INITIALIZE_ARGS {
   CK_CREATEMUTEX CreateMutex;
   CK_DESTROYMUTEX DestroyMutex;
   CK_LOCKMUTEX LockMutex;
   CK_UNLOCKMUTEX UnlockMutex;
   CK_FLAGS flags;
   CK_VOID_PTR pReserved;
} CK_C_INITIALIZE_ARGS;
```

The fields of the structure have the following meanings:

CreateMutex pointer to a function to use for creating mutex objects *DestroyMutex* pointer to a function to use for destroying mutex objects *LockMutex* pointer to a function to use for locking mutex objects *UnlockMutex* pointer to a function to use for unlocking mutex objects bit flags specifying options for C Initialize; the flags flags are defined below pReserved reserved for future use. Should be NULL PTR for this version of Cryptoki

The following table defines the *flags* field:

Table 1414, C_Initialize Parameter Flags

Bit Flag	Mask	Meaning
CKF_LIBRARY_CANT_CREATE_OS_THREADS	0x00000001	TRUE if application threads which are executing calls to the library may not use native operating system calls to spawn new threads; FALSE if they may
CKF_OS_LOCKING_OK	0x00000002	TRUE if the library can use the native operation system threading model for locking; FALSE otherwise

CK_C_INITIALIZE_ARGS_PTR is a pointer to a CK_C_INITIALIZE_ARGS.

10 Objects

Cryptoki recognizes a number of classes of objects, as defined in the **CK_OBJECT_CLASS** data type. An object consists of a set of attributes, each of which has a given value. Each attribute that an object possesses has precisely one value. The following figure illustrates the high-level hierarchy of the Cryptoki objects and some of the attributes they support:

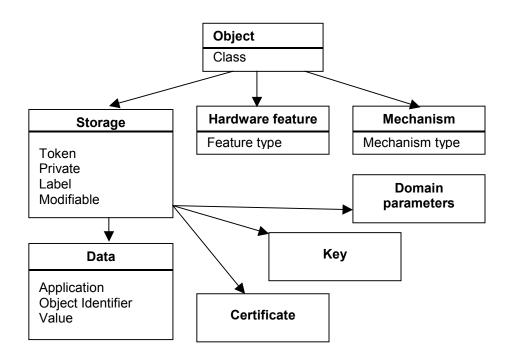


Figure 5, Object Attribute Hierarchy

Cryptoki provides functions for creating, destroying, and copying objects in general, and for obtaining and modifying the values of their attributes. Some of the cryptographic functions (e.g., C GenerateKey) also create key objects to hold their results.

Objects are always "well-formed" in Cryptoki—that is, an object always contains all required attributes, and the attributes are always consistent with one another from the time the object is created. This contrasts with some object-based paradigms where an object has no attributes other than perhaps a class when it is created, and is uninitialized for some time. In Cryptoki, objects are always initialized.

Tables throughout most of Section 10 define each Cryptoki attribute in terms of the data type of the attribute value and the meaning of the attribute, which may include a default initial value. Some of the data types are defined explicitly by Cryptoki (*e.g.*, **CK_OBJECT_CLASS**). Attribute values may also take the following types:

<u>109</u>. <u>OBJECTS</u>

Byte array an arbitrary string (array) of **CK BYTE**s

Big integer a string of CK BYTEs representing an unsigned

integer of arbitrary size, most-significant byte first (e.g., the integer 32768 is represented as the 2-byte

string 0x80 0x00)

Local string an unpadded string of **CK CHAR**s (see <u>Table 3Table</u>

3) with no null-termination

RFC2279 string an unpadded string of CK UTF8CHARs with no null-

termination

A token can hold several identical objects, *i.e.*, it is permissible for two or more objects to have exactly the same values for all their attributes.

In most cases each type of object in the Cryptoki specification possesses a completely well-defined set of Cryptoki attributes. Some of these attributes possess default values, and need not be specified when creating an object; some of these default values may even be the empty string (""). Nonetheless, the object possesses these attributes. A given object has a single value for each attribute it possesses, even if the attribute is a vendor-specific attribute whose meaning is outside the scope of Cryptoki.

In addition to possessing Cryptoki attributes, objects may possess additional vendorspecific attributes whose meanings and values are not specified by Cryptoki.

10.1 Creating, modifying, and copying objects

All Cryptoki functions that create, modify, or copy objects take a template as one of their arguments, where the template specifies attribute values. Cryptographic functions that create objects (see Section 11.14) may also contribute some additional attribute values themselves; which attributes have values contributed by a cryptographic function call depends on which cryptographic mechanism is being performed (see Section 12). In any case, all the required attributes supported by an object class that do not have default values must be specified when an object is created, either in the template or by the function itself.

10.1.1 Creating objects

Objects may be created with the Cryptoki functions C_CreateObject (see Section 11.7), C_GenerateKey, C_GenerateKeyPair, C_UnwrapKey, and C_DeriveKey (see Section 11.14). In addition, copying an existing object (with the function C_CopyObject) also creates a new object, but we consider this type of object creation separately in Section 10.1.3.

Attempting to create an object with any of these functions requires an appropriate template to be supplied.

- 1. If the supplied template specifies a value for an invalid attribute, then the attempt should fail with the error code CKR_ATTRIBUTE_TYPE_INVALID. An attribute is valid if it is either one of the attributes described in the Cryptoki specification or an additional vendor-specific attribute supported by the library and token.
- 2. If the supplied template specifies an invalid value for a valid attribute, then the attempt should fail with the error code CKR_ATTRIBUTE_VALUE_INVALID. The valid values for Cryptoki attributes are described in the Cryptoki specification.
- 3. If the supplied template specifies a value for a read-only attribute, then the attempt should fail with the error code CKR_ATTRIBUTE_READ_ONLY. Whether or not a given Cryptoki attribute is read-only is explicitly stated in the Cryptoki specification; however, a particular library and token may be even more restrictive than Cryptoki specifies. In other words, an attribute which Cryptoki says is not read-only may nonetheless be read-only under certain circumstances (*i.e.*, in conjunction with some combinations of other attributes) for a particular library and token. Whether or not a given non-Cryptoki attribute is read-only is obviously outside the scope of Cryptoki.
- 4. If the attribute values in the supplied template, together with any default attribute values and any attribute values contributed to the object by the object-creation function itself, are insufficient to fully specify the object to create, then the attempt should fail with the error code CKR_TEMPLATE_INCOMPLETE.
- 5. If the attribute values in the supplied template, together with any default attribute values and any attribute values contributed to the object by the object-creation function itself, are inconsistent, then the attempt should fail with the error code CKR_TEMPLATE_INCONSISTENT. A set of attribute values is inconsistent if not all of its members can be satisfied simultaneously by the token, although each value individually is valid in Cryptoki. One example of an inconsistent template would be using a template which specifies two different values for the same attribute. Another example would be trying to create a secret key object with an attribute which is appropriate for various types of public keys or private keys, but not for secret keys. A final example would be a template with an attribute that violates some token specific requirement. Note that this final example of an inconsistent template is token-dependent—on a different token, such a template might not be inconsistent.
- 6. If the supplied template specifies the same value for a particular attribute more than once (or the template specifies the same value for a particular attribute that the object-creation function itself contributes to the object), then the behavior of Cryptoki is not completely specified. The attempt to create an object can either succeed—thereby creating the same object that would have been created if the multiply-specified attribute had only appeared once—or it can fail with error code CKR_TEMPLATE_INCONSISTENT. Library developers are encouraged to make their libraries behave as though the attribute had only appeared once in the template;

<u>109</u>. <u>Objects</u>

application developers are strongly encouraged never to put a particular attribute into a particular template more than once.

If more than one of the situations listed above applies to an attempt to create an object, then the error code returned from the attempt can be any of the error codes from above that applies.

10.1.2 Modifying objects

Objects may be modified with the Cryptoki function **C_SetAttributeValue** (see Section 11.7). The template supplied to **C_SetAttributeValue** can contain new values for attributes which the object already possesses; values for attributes which the object does not yet possess; or both.

Some attributes of an object may be modified after the object has been created, and some may not. In addition, attributes which Cryptoki specifies are modifiable may actually *not* be modifiable on some tokens. That is, if a Cryptoki attribute is described as being modifiable, that really means only that it is modifiable *insofar as the Cryptoki specification is concerned*. A particular token might not actually support modification of some such attributes. Furthermore, whether or not a particular attribute of an object on a particular token is modifiable might depend on the values of certain attributes of the object. For example, a secret key object's **CKA_SENSITIVE** attribute can be changed from FALSE to TRUE, but not the other way around.

All the scenarios in Section 10.1.1—and the error codes they return—apply to modifying objects with **C_SetAttributeValue**, except for the possibility of a template being incomplete.

10.1.3 Copying objects

Objects may be copied with the Cryptoki function **C_CopyObject** (see Section 11.7). In the process of copying an object, **C_CopyObject** also modifies the attributes of the newly-created copy according to an application-supplied template.

The Cryptoki attributes which can be modified during the course of a C_CopyObject operation are the same as the Cryptoki attributes which are described as being modifiable, plus the three special attributes CKA_TOKEN, CKA_PRIVATE, and CKA_MODIFIABLE. To be more precise, these attributes are modifiable during the course of a C_CopyObject operation insofar as the Cryptoki specification is concerned. A particular token might not actually support modification of some such attributes during the course of a C_CopyObject operation. Furthermore, whether or not a particular attribute of an object on a particular token is modifiable during the course of a C_CopyObject operation might depend on the values of certain attributes of the object. For example, a secret key object's CKA_SENSITIVE attribute can be changed from

FALSE to TRUE during the course of a **C_CopyObject** operation, but not the other way around.

All the scenarios in Section 10.1.1—and the error codes they return—apply to copying objects with **C** CopyObject, except for the possibility of a template being incomplete.

10.2 Common attributes

Table 1515, Common footnotes for object attribute tables

- ¹ Must be specified when object is created with **C** CreateObject.
- ² Must *not* be specified when object is created with **C_CreateObject**.
- ³ Must be specified when object is generated with **C_GenerateKey** or **C_GenerateKeyPair**.
- ⁴ Must *not* be specified when object is generated with **C_GenerateKey** or **C_GenerateKeyPair**.
- ⁵ Must be specified when object is unwrapped with **C** UnwrapKey.
- ⁶ Must *not* be specified when object is unwrapped with **C** UnwrapKey.
- ⁷ Cannot be revealed if object has its **CKA_SENSITIVE** attribute set to TRUE or its **CKA_EXTRACTABLE** attribute set to FALSE.
- ⁸ May be modified after object is created with a **C_SetAttributeValue** call, or in the process of copying object with a **C_CopyObject** call. However, it is possible that a particular token may not permit modification of the attribute during the course of a **C_CopyObject** call.
- ⁹ Default value is token-specific, and may depend on the values of other attributes.
- ¹⁰ Can only be set to TRUE by the SO user.
- ¹¹ Attribute cannot be changed once set to TRUE. It becomes a read only attribute.
- ¹² Attribute cannot be changed once set to FALSE. It becomes a read only attribute.
- ¹³ Read only attribute, cannot be set by the application.

<u>109</u>. <u>Objects</u>

Table <u>16</u>16, Common Object Attributes

Attribute	Data Type	Meaning
CKA_CLASS ¹	CK_OBJECT_CLASS	Object class (type)

Refer to table <u>Table 15</u> for footnotes

The above table defines the attributes common to all objects.

10.3 Hardware Feature Objects

This section defines the base class only. Refer to section 1.1 for actual hardware feature objects.

10.3.1 Definitions

This section defines the following:

Object class CKO_HW_FEATURE for type CK_OBJECT_CLASS as used in the CKA CLASS attribute of objects.

Attributes CKA HW FEATURE TYPE.

10.3.2 Overview

Hardware feature objects (**CKO_HW_FEATURE**) represent features of the device. They provide an easily expandable method for introducing new value-based features to the cryptoki interface.

When searching for objects using **C_FindObjectsInit** and **C_FindObjects**, hardware feature objects are not returned unless the **CKA_CLASS** attribute in the template has the value **CKO_HW_FEATURE**. This protects applications written to previous versions of cryptoki from finding objects that they do not understand.

Table 1717, Hardware Feature Common Attributes

Attribute	Data Type	Meaning
CKA_HW_FEATURE_TYPE ¹	CK_HW_FEATURE	Hardware feature (type)

Refer to table Table 15 Table 15 for footnotes

10.3.3 Clock

10.3.3.1 Definition

The CKA HW FEATURE TYPE attribute takes the value CKH CLOCK of type CK HW FEATURE.

10.3.3.2 Description

Clock objects represent real-time clocks that exist on the device. This represents the same clock source as the **utcTime** field in the **CK TOKEN INFO** structure.

<u>109</u>. <u>OBJECTS</u>

Attribute	Data Type	Meaning
CKA_VALUE	CK_CHAR[16]	Current time as a character-string of length 16,
		represented in the format YYYYMMDDhhmmssxx
		(4 characters for the year; 2 characters each for the
		month, the day, the hour, the minute, and the
		second; and 2 additional reserved '0' characters).

The CKA VALUE attribute may be set using the C SetAttributeValue function if permitted by the device. The session used to set the time must be logged in. The device may require the SO to be the user logged in to modify the time value. C SetAttributeValue will return the error CKR USER NOT LOGGED IN to indicate that a different user type is required to set the value.

10.3.4 Monotonic Counter Objects

10.3.4.1 Definition

The CKA HW FEATURE TYPE attribute takes the value CKH MONOTONIC COUNTER of type CK HW FEATURE.

10.3.4.2 Description

Monotonic counter objects represent hardware counters that exist on the device. The counter is guaranteed to increase each time its value is read, but not necessarily by one. This might be used by an application for generating serial numbers to get some assurance of uniqueness per token.

Table 19, Monotonic Counter Attributes

Attribute	Data Type	Meaning
CKA_RESET_ON_INIT ¹	CK_BBOOL	The value of the counter will reset to a previously returned value if the token is initialized using C_InitializeToken .
CKA_HAS_RESET ¹	CK_BBOOL	The value of the counter has been reset at least once at some point in time.
CKA_VALUE ¹	Byte Array	The current version of the monotonic counter. The value is returned in big endian order.

¹Read Only

The CKA_VALUE attribute may not be set by the client.

10.3.5 User Interface Objects

10.3.5.1 Definition

The CKA HW FEATURE TYPE attribute takes the value CKH USER INTERFACE of type CK HW FEATURE.

10.3.5.2 Description

User interface objects represent the presentation capabilities of the device.

<u>109</u>. <u>Objects</u>

Table 20, User Interface Object Attributes

Attribute	Data type	Meaning
CKA_PIXEL_X	CK_ULONG	Screen resolution (in pixels) in X-axis
CKA PIXEL Y	CK ULONG	(e.g. 1280) Screen resolution (in pixels) in Y-axis
		(e.g. 1024)
CKA_RESOLUTION	<u>CK_ULONG</u>	DPI, pixels per inch
CKA_CHAR_ROWS	CK_ULONG	For character-oriented displays; number of character rows (e.g. 24)
CKA_CHAR_COLUMNS	CK_ULONG	For character-oriented displays: number of character columns (e.g. 80). If display is of proportional-font type, this is the width of the display in "em"-s (letter "M"), see CC/PP Struct.
CKA_COLOR	CK_BBOOL	<u>Color support</u>
CKA_BITS_PER_PIXEL	<u>CK_ULONG</u>	The number of bits of color or grayscale information per pixel.
CKA_CHAR_SETS	RFC 2279 string	String indicating supported character sets, as defined by IANA MIBenum sets (www.iana.org). Supported character sets are separated with ";". E.g. a token supporting iso-8859-1 and us-ascii would set the attribute value to "4; 3".
CKA_ENCODING_METHODS	RFC 2279 string	String indicating supported content transfer encoding methods, as defined by IANA (www.iana.org). Supported methods are separated with ";". E.g. a token supporting 7bit, 8bit and base64 could set the attribute value to "7bit;8bit;base64".
CKA_MIME_TYPES	RFC 2279 string	String indicating supported (presentable) MIME-types, as defined by IANA (www.iana.org). Supported types are separated with ";". E.g. a token supporting MIME types "a/b", "a/c" and "a/d" would set the attribute value to "a/b;a/c;a/d".

The selection of attributes, and associated data types, has been done in an attempt to stay as aligned with RFC 2534 and CC/PP Struct as possible. The special value

<u>CK_UNAVAILABLE_INFORMATION</u> may be used for <u>CK_ULONG-based attributes</u> when information is not available or applicable.

None of the attribute values may be set by an application.

The value of the CKA ENCODING METHODS attribute may be used when the application needs to send MIME objects with encoded content to the token.

<u>109</u>. <u>Objects</u>

10.4 Storage Objects

This is not an object class, hence no CKO_ definition is required. It is a category of object classes with common attributes for the object classes that follow.

Table 2118, Common Storage Object Attributes

Attribute	Data Type	Meaning
CKA_TOKEN	CK_BBOOL	TRUE if object is a token object; FALSE if object is a session object (default FALSE)
CKA_PRIVATE	CK_BBOOL	TRUE if object is a private object; FALSE if object is a public object. Default value is token-specific, and may depend on the values of other attributes of the object.
CKA_MODIFIABLE	CK_BBOOL	TRUE if object can be modified (default TRUE)
CKA_LABEL	RFC2279 string	Description of the object (default empty)

Only the **CKA_LABEL** attribute can be modified after the object is created. (The **CKA_TOKEN**, **CKA_PRIVATE**, and **CKA_MODIFIABLE** attributes can be changed in the process of copying an object, however.)

The **CKA_TOKEN** attribute identifies whether the object is a token object or a session object.

When the **CKA_PRIVATE** attribute is TRUE, a user may not access the object until the user has been authenticated to the token.

The value of the **CKA_MODIFIABLE** attribute determines whether or not an object is read-only. It may or may not be the case that an unmodifiable object can be deleted.

The CKA_LABEL attribute is intended to assist users in browsing.

10.5 Data objects

10.5.1 Definitions

This section defines the object class CKO_DATA for type CK_OBJECT_CLASS as used in the CKA_CLASS attribute of objects.

10.5.2 Overview

Data objects (object class **CKO_DATA**) hold information defined by an application. Other than providing access to it, Cryptoki does not attach any special meaning to a data object. The following table lists the attributes supported by data objects, in addition to the common attributes defined for this object class:

Table <u>22</u> 19	, Data (Object A	Attributes
---------------------------	----------	----------	------------

Attribute	Data type	Meaning
CKA_APPLICATION	RFC2279 string	Description of the application that manages the object (default empty)
CKA_OBJECT_ID	Byte Array	DER-encoding of the object identifier indicating the data object type (default empty)
CKA_VALUE	Byte array	Value of the object (default empty)

The **CKA_APPLICATION** attribute provides a means for applications to indicate ownership of the data objects they manage. Cryptoki does not provide a means of ensuring that only a particular application has access to a data object, however.

The **CKA_OBJECT_ID** attribute provides an application independent and expandable way to indicate the type of the data object value. Cryptoki does not provide a means of insuring that the data object identifier matches the data value.

The following is a sample template containing attributes for creating a data object:

```
CK_OBJECT_CLASS class = CKO_DATA;
CK_UTF8CHAR label[] = "A data object";
CK_UTF8CHAR application[] = "An application";
CK_BYTE data[] = "Sample data";
CK_BBOOL true = TRUE;
CK_ATTRIBUTE template[] = {
    {CKA_CLASS, &class, sizeof(class)},
    {CKA_TOKEN, &true, sizeof(true)},
    {CKA_LABEL, label, sizeof(label)-1},
    {CKA_APPLICATION, application, sizeof(application)-1},
    {CKA_VALUE, data, sizeof(data)}
};
```

<u>109</u>. <u>Objects</u>

10.6 Certificate objects

10.6.1 Definitions

This section defines the object class CKO_CERTIFICATE for type CK OBJECT CLASS as used in the CKA CLASS attribute of objects.

10.6.2 Overview

Certificate objects (object class **CKO_CERTIFICATE**) hold public-key or attribute certificates. Other than providing access to certificate objects, Cryptoki does not attach any special meaning to certificates. The following table defines the common certificate object attributes, in addition to the common attributes defined for this object class:

Table 2320, Common Certificate Object Attributes

Attribute	Data type	Meaning
CKA_CERTIFICATE_TYPE ¹	CK_CERTIFICATE_TYPE	Type of certificate
CKA_TRUSTED ¹⁰	CK_BBOOL	The certificate can be trusted for the application that it was created.
CKA_CERTIFICATE_CATEGORY	CK_ULONG	Categorization of the certificate: 0 = unspecified (default value), 1 = token user, 2 = authority, 3 = other entity
CKA_CHECK_VALUE	Byte array	Checksum
CKA_START_DATE	CK_DATE	Start date for the certificate (default empty)
CKA_END_DATE	CK_DATE	End date for the certificate (default empty

Refer to table Table 15 Table 15 for footnotes

The **CKA_CERTIFICATE_TYPE** attribute may not be modified after an object is created. This version of Cryptoki supports the following certificate types:

- X.509 public key certificate
- WTLS public key certificate
- X.509 attribute certificate

The **CKA_TRUSTED** attribute cannot be set to TRUE by an application. It must be set by a token initialization application or by the token's SO. Trusted certificates cannot be modified.

The CKA_CERTIFICATE_CATEGORY attribute is used to indicate if a stored certificate is a user certificate for which the corresponding private key is available on the token ("token user"), a CA certificate ("authority"), or an other end-entity certificate ("other entity"). This attribute may not be modified after an object is created.

The CKA_CERTIFICATE_CATEGORY and CKA_TRUSTED attributes will together be used to map to the categorization of the certificates. A certificate in the certificates CDF will be marked with category "token user". A certificate in the trustedCertificates CDF or in the usefulCertificates CDF will be marked with category "authority" or "other entity" depending on the CommonCertificateAttribute.authority attribute and the CKA_TRUSTED attribute indicates if it belongs to the trustedCertificates or usefulCertificates CDF.

CKA_CHECK_VALUE: The value of this attribute is derived from the certificate by taking the first three bytes of the SHA-1 hash of the certificate object's CKA_VALUE attribute.

The CKA_START_DATE and CKA_END_DATE attributes are for reference only; Cryptoki does not attach any special meaning to them. When present, the application is responsible to set them to values that match the certificate's encoded "not before" and "not after" fields (if any).

10.6.3 X.509 public key certificate objects

X.509 certificate objects (certificate type CKC X 509) hold X.509 public key certificates. The following table defines the X.509 certificate object attributes, in addition to the common attributes defined for this object class:

<u>109</u>. <u>Objects</u>

Table 2421, X.509 Certificate Object Attributes

<u>Attribute</u>	Data type	Meaning
CKA_SUBJECT ¹	Byte array	DER-encoding of the certificate subject name
CKA_ID	Byte array	Key identifier for public/private key pair (default empty)
CKA_ISSUER	Byte array	DER-encoding of the certificate issuer name (default empty)
CKA_SERIAL_NUMBER	Byte array	DER-encoding of the certificate serial number (default empty)
CKA_VALUE ¹	Byte array	BER-encoding of the certificate
CKA_URL ³	RFC2279 string	If not empty this attribute gives the URL where the complete certificate can be obtained (default empty)
CKA_HASH_OF_SUBJECT_ PUBLIC_KEY ⁴	Byte array	SHA-1 hash of the subject public key (default empty)
CKA_HASH_OF_ISSUER_PUBLI C_KEY ⁴	Byte array	SHA-1 hash of the issuer public key (default empty)
CKA JAVA MIDP SECURITY DOMAIN	CK ULONG	Java MIDP security domain: 0 = unspecified (default value), 1 = manufacturer, 2 = operator, 3 = third party

Must be specified when the object is created.

Only the CKA_ID, CKA_ISSUER, and CKA_SERIAL_NUMBER attributes may be modified after the object is created.

The **CKA ID** attribute is intended as a means of distinguishing multiple publickey/private-key pairs held by the same subject (whether stored in the same token or not). (Since the keys are distinguished by subject name as well as identifier, it is possible that keys for different subjects may have the same **CKA ID** value without introducing any ambiguity.)

It is intended in the interests of interoperability that the subject name and key identifier for a certificate will be the same as those for the corresponding public and private keys (though it is not required that all be stored in the same token). However, Cryptoki does

²Must be specified when the object is created. Must be non-empty if CKA URL is empty.

³Must be non-empty if CKA VALUE is empty.

⁴Can only be empty if CKA_URL is empty.

not enforce this association, or even the uniqueness of the key identifier for a given subject; in particular, an application may leave the key identifier empty.

The CKA ISSUER and CKA SERIAL NUMBER attributes are for compatibility with PKCS #7 and Privacy Enhanced Mail (RFC1421). Note that with the version 3 extensions to X.509 certificates, the key identifier may be carried in the certificate. It is intended that the CKA ID value be identical to the key identifier in such a certificate extension, although this will not be enforced by Cryptoki.

The CKA_URL attribute enables the support for storage of the URL where the certificate can be found instead of the certificate itself. Storage of a URL instead of the complete certificate is often used in mobile environments.

The CKA HASH OF SUBJECT PUBLIC KEY and CKA HASH OF ISSUER PUBLIC KEY attributes are used to store the hashes of the public keys of the subject and the issuer. They are particularly important when only the URL is available to be able to correlate a certificate with a private key and when searching for the certificate of the issuer.

The CKA JAVA MIDP SECURITY DOMAIN attribute associates a certificate with a Java MIDP security domain.

The following is a sample template for creating an X.509 certificate object:

10.6.4 WTLS public key certificate objects

WTLS certificate objects (certificate type **CKC_WTLS**) hold WTLS public key certificates. The following table defines the WTLS certificate object attributes, in addition to the common attributes defined for this object class.

<u>109</u>. <u>OBJECTS</u>

Attribute	Data type	Meaning
CKA_SUBJECT ¹	Byte array	WTLS-encoding (Identifier type)
		of the certificate subject
<u>CKA_ISSUER</u>	Byte array	WTLS-encoding (Identifier type)
		of the certificate issuer (default
		<u>empty</u>)
CKA_VALUE ²	Byte array	WTLS-encoding of the certificate
CKA_URL ³	RFC2279	If not empty this attribute gives
	<u>string</u>	the URL where the complete
		certificate can be obtained
CKA HASH OF SUBJECT	Byte array	SHA-1 hash of the subject public
_PUBLIC_KEY ⁴		key (default empty)
CKA HASH OF ISSUER P	Byte array	SHA-1 hash of the issuer public
<u>UBLIC_KEY</u> ⁴		key (default empty)

Must be specified when the object is created. Can only be empty if CKA VALUE is empty.

Only the **CKA ISSUER** attribute may be modified after the object has been created.

The encoding for the CKA_SUBJECT, CKA_ISSUER, and CKA_VALUE attributes can be found in [WTLS] (see References).

The CKA_URL attribute enables the support for storage of the URL where the certificate can be found instead of the certificate itself. Storage of a URL instead of the complete certificate is often used in mobile environments.

The CKA HASH OF SUBJECT PUBLIC KEY and CKA HASH OF ISSUER PUBLIC KEY attributes are used to store the hashes of the public keys of the subject and the issuer. They are particularly important when only the URL is available to be able to correlate a certificate with a private key and when searching for the certificate of the issuer.

The following is a sample template for creating a WTLS certificate object:

²Must be specified when the object is created. Must be non-empty if CKA_URL is empty.

³Must be non-empty if CKA_VALUE is empty.

⁴Can only be empty if CKA URL is empty.

```
{CKA_LABEL, label, sizeof(label)-1},
  {CKA_SUBJECT, subject, sizeof(subject)},
  {CKA_VALUE, certificate, sizeof(certificate)}
};
```

10.6.5 X.509 attribute certificate objects

X.509 attribute certificate objects (certificate type CKC X 509 ATTR CERT) hold X.509 attribute certificates. The following table defines the X.509 attribute certificate object attributes, in addition to the common attributes defined for this object class:

Table 2623, X.509 Attribute Certificate Object Attributes

<u>Attribute</u>	Data Type	<u>Meaning</u>
CKA_OWNER ¹	Byte Array	DER-encoding of the attribute certificate's
		subject field. This is distinct from the
		CKA_SUBJECT attribute contained in
		CKC_X_509 certificates because the ASN.1
		syntax and encoding are different.
CKA AC ISSUER	Byte Array	DER-encoding of the attribute certificate's
		issuer field. This is distinct from the
		CKA_ISSUER attribute contained in
		CKC_X_509 certificates because the ASN.1
		syntax and encoding are different. (default
		<u>empty)</u>
CKA SERIAL NUMBER	Byte Array	DER-encoding of the certificate serial number.
		(default empty)
CKA ATTR TYPES	Byte Array	BER-encoding of a sequence of object identifier
		values corresponding to the attribute types
		contained in the certificate. When present, this
		field offers an opportunity for applications to
		search for a particular attribute certificate
		without fetching and parsing the certificate
		itself. (default empty)
CKA_VALUE ¹	Byte Array	BER-encoding of the certificate.

¹Must be specified when the object is created

Only the CKA AC ISSUER, CKA SERIAL NUMBER and CKA ATTR TYPES attributes may be modified after the object is created.

The following is a sample template for creating an X.509 attribute certificate object:

```
CK_OBJECT_CLASS class = CKO_CERTIFICATE;
CK_CERTIFICATE_TYPE certType = CKC_X_509_ATTR_CERT;
CK_UTF8CHAR label[] = "An attribute certificate object";
CK_BYTE owner[] = {...};
```

<u>109</u>. <u>Objects</u>

10.7 Key objects

10.7.1 Definitions

There is no CKO_ definition for the base key object class, only for the key types derived from it.

This section defines the object class CKO_PUBLIC_KEY, CKO_PRIVATE_KEY and CKO_SECRET_KEY for type CK_OBJECT_CLASS as used in the CKA_CLASS attribute of objects.

10.7.2 Overview

Key objects hold encryption or authentication keys, which can be public keys, private keys, or secret keys. The following common footnotes apply to all the tables describing attributes of keys:

The following table defines the attributes common to public key, private key and secret key classes, in addition to the common attributes defined for this object class:

Attribute	Data Type	Meaning
CKA_KEY_TYPE ^{1,5}	CK_KEY_TYPE	Type of key
CKA_ID ⁸	Byte array	Key identifier for key (default empty)
CKA_START_DATE ⁸	CK_DATE	Start date for the key (default empty)
CKA_END_DATE ⁸	CK_DATE	End date for the key (default empty)
CKA_DERIVE ⁸	CK_BBOOL	TRUE if key supports key derivation (<i>i.e.</i> , if other keys can be derived from this one (default FALSE)
CKA_LOCAL ^{2,4,6}	CK_BBOOL	TRUE only if key was either • generated locally (<i>i.e.</i> , on the token) with a C GenerateKey or

Attribute	Data Type	Meaning
		 C_GenerateKeyPair call created with a C_CopyObject call as a copy of a key which had its CKA_LOCAL attribute set to TRUE
CKA_KEY_GEN MECHANISM ^{2,4,6}	CK_MECHANISM _TYPE	Identifier of the mechanism used to generate the key material.
CKA_ALLOWED_MECHANISMS	CK_MECHANISM _TYPE _PTR, pointer to a CK_MECHANISM _TYPE array	A list of mechanisms allowed to be used with this key. The number of mechanisms in the array is the ulValueLen component of the attribute divided by the size of CK_MECHANISM_TYPE. The number of mechanisms in the array is expressed by the ulValueLen component of the attribute.

Refer to table Table 15 Table 15 for footnotes

The CKA_ID field is intended to distinguish among multiple keys. In the case of public and private keys, this field assists in handling multiple keys held by the same subject; the key identifier for a public key and its corresponding private key should be the same. The key identifier should also be the same as for the corresponding certificate, if one exists. Cryptoki does not enforce these associations, however. (See Section 10.6 for further commentary.)

In the case of secret keys, the meaning of the **CKA ID** attribute is up to the application.

Note that the **CKA_START_DATE** and **CKA_END_DATE** attributes are for reference only; Cryptoki does not attach any special meaning to them. In particular, it does not restrict usage of a key according to the dates; doing this is up to the application.

The **CKA_DERIVE** attribute has the value TRUE if and only if it is possible to derive other keys from the key.

The **CKA_LOCAL** attribute has the value TRUE if and only if the value of the key was originally generated on the token by a **C GenerateKey** or **C GenerateKeyPair** call.

The CKA_KEY_GEN_MECHANISM attribute identifies the key generation mechanism used to generate the key material. It contains a valid value only if the CKA_LOCAL attribute has the value TRUE. If CKA_LOCAL has the value FALSE, the value of the attribute is CK_UNAVAILABLE_INFORMATION.

<u>109</u>. <u>Objects</u>

10.8 Public key objects

Public key objects (object class **CKO_PUBLIC_KEY**) hold public keys. The following table defines the attributes common to all public keys, in addition to the common attributes defined for this object class:

Table 2825, Common Public Key Attributes

Attribute	Data type	Meaning
CKA_SUBJECT ⁸	Byte array	DER-encoding of the key subject name (default empty)
CKA_ENCRYPT ⁸	CK_BBOOL	TRUE if key supports encryption ⁹
CKA_VERIFY ⁸	CK_BBOOL	TRUE if key supports verification where the signature is an appendix to the data ⁹
CKA_VERIFY_RECOVER ⁸	CK_BBOOL	TRUE if key supports verification where the data is recovered from the signature ⁹
CKA_WRAP ⁸	CK_BBOOL	TRUE if key supports wrapping (<i>i.e.</i> , can be used to wrap other keys) ⁹
CKA_TRUSTED ¹⁰	CK_BBOOL	The key can be trusted for the application that it was created. The wrapping key can be used to wrap keys with CKA_WRAP_WITH_TRUSTED = TRUE.
CKA_WRAP_TEMPLATE	CK_ATTRIBUTE_ PTR	For wrapping keys. The attribute template to match against any keys wrapped using this wrapping key. Keys that do not match cannot be wrapped. The number of attributes in the array is the <i>ulValueLen</i> component of the attribute divided by the size of CK_ATTRIBUTEThe number of attributes in the array is expressed by the <i>ulValueLen</i> component of the attribute.

Refer to table Table 15 Table 15 for footnotes

It is intended in the interests of interoperability that the subject name and key identifier for a public key will be the same as those for the corresponding certificate and private key. However, Cryptoki does not enforce this, and it is not required that the certificate and private key also be stored on the token.

To map between ISO/IEC 9594-8 (X.509) **keyUsage** flags for public keys and the PKCS #11 attributes for public keys, use the following table.

Table 2926, Mapping of X.509 key usage flags to cryptoki attributes for public keys

Key usage flags for public keys in X.509 public key certificates	Corresponding cryptoki attributes for public keys.
dataEncipherment	<u>CKA_ENCRYPT</u>
digitalSignature, keyCertSign, cRLSign	<u>CKA_VERIFY</u>
digitalSignature, keyCertSign, cRLSign	CKA_VERIFY_RECOVER
keyAgreement	<u>CKA_DERIVE</u>
keyEncipherment	<u>CKA_WRAP</u>
nonRepudiation	<u>CKA_VERIFY</u>
nonRepudiation	CKA_VERIFY_RECOVER

10.9 Private key objects

Private key objects (object class **CKO_PRIVATE_KEY**) hold private keys. The following table defines the attributes common to all private keys, in addition to the common attributes defined for this object class:

Table 3027, **Common Private Key Attributes**

Attribute	Data type	Meaning
CKA_SUBJECT ⁸	Byte array	DER-encoding of certificate subject name (default empty)
CKA_SENSITIVE ^{8,11}	CK_BBOOL	TRUE if key is sensitive ⁹
CKA_DECRYPT ⁸	CK_BBOOL	TRUE if key supports decryption ⁹
CKA_SIGN ⁸	CK_BBOOL	TRUE if key supports signatures where the signature is an appendix to the data ⁹
CKA_SIGN_RECOVER ⁸	CK_BBOOL	TRUE if key supports signatures where the data can be recovered from the signature ⁹
CKA_UNWRAP ⁸	CK_BBOOL	TRUE if key supports unwrapping (<i>i.e.</i> , can be used to unwrap other keys) ⁹
CKA_EXTRACTABLE ^{8,12}	CK_BBOOL	TRUE if key is extractable and can be wrapped 9
CKA_ALWAYS_SENSITIVE ^{2,4,6}	CK_BBOOL	TRUE if key has <i>always</i> had the CKA SENSITIVE

<u>109</u>. <u>Objects</u>

Attribute	Data type	Meaning
		attribute set to TRUE
CKA_NEVER_EXTRACTABLE ^{2,4,6}	CK_BBOOL	TRUE if key has <i>never</i> had the CKA_EXTRACTABLE attribute set to TRUE
CKA_WRAP_WITH_TRUSTED ¹¹	CK_BBOOL	TRUE if the key can only be wrapped with a wrapping key that has CKA_TRUSTED= TRUE. Default = FALSE.
CKA_UNWRAP_TEMPLATE	CK_ATTRIBUTE_ PTR	For wrapping keys. The attribute template to apply to any keys unwrapped using this wrapping key. Any user supplied template is applied after this template as if the object has already been created. The number of attributes in the array is the ulValueLen component of the attribute divided by the size of CK_ATTRIBUTEThe number of attributes in the array is expressed by the ulValueLen component of the attribute.
CKA_ALWAYS_AUTHENTICATE	CK_BBOOL	If TRUE, the user has to supply the PIN for each use (sign or decrypt) with the key (default FALSE).
CKA_AUTHENTICATED ¹³	CK_BBOOL	TRUE if the PIN has been supplied by the user.

Refer to table Table 15 Table 15 for footnotes

It is intended in the interests of interoperability that the subject name and key identifier for a private key will be the same as those for the corresponding certificate and public key. However, this is not enforced by Cryptoki, and it is not required that the certificate and public key also be stored on the token.

If the **CKA_SENSITIVE** attribute is TRUE, or if the **CKA_EXTRACTABLE** attribute is FALSE, then certain attributes of the private key cannot be revealed in plaintext outside the token. Which attributes these are is specified for each type of private key in the attribute table in the section describing that type of key.

The **CKA_ALWAYS_AUTHENTICATE** attribute can be used to force reauthentication (i.e. force the user to provide a PIN) for each use of <u>the a private key</u>. "Use" in this case means <u>sign or decrypta cryptographic</u> operation <u>such as sign or decrypt</u>. This attribute may only be set to TRUE when **CKA_PRIVATE** is also TRUE.

Re-authentication occurs by calling C Login with userType set to CKU CONTEXT SPECIFIC immediately after a cryptographic operation using the key has been initiated (e.g. after C SignInit). In this call, the actual user type is implicitly given by the usage requirements of the active key. If C Login returns CKR OK the user was successfully authenticated and this sets the active key in an authenticated state that lasts until the cryptographic operation has successfully or unsuccessfully been completed (e.g. by C Sign, C SignFinal,..). A return value CKR PIN INCORRECT from C Login means that the user was denied permission to use the key and continuing the cryptographic operation will result in a behavior as if C Login had not been called. In both of these cases the session state will remain the same, however repeated failed re-authentication attempts may cause the PIN to be locked. C Login returns in this case CKR PIN LOCKED and this also logs the user out Failing or omitting to from the token. re-authenticate CKA ALWAYS AUTHENTICATE is set to TRUE will result in CKR USER NOT LOGGED IN to be returned from calls using the key. C Login will return CKR OPERATION NOT INITIALIZED, but the active cryptographic operation will not be affected, if an attempt is made to re-authenticate when CKA ALWAYS AUTHENTICATE is set to FALSE.

The library or token handles the CKA_AUTHENTICATED attribute. Whenever the user successfully authenticates (logs in) this attribute is set to TRUE for all keys. It is changed to FALSE when the key has CKA_ALWAYS_AUTHENTICATE set to TRUE and the key has been used since the last authentication (log in). An application may check this attribute to see if re-authentication is required before key use. When CKA_ALWAYS_AUTHENTICATE is TRUE and CKA_AUTHENTICATED is FALSE the key cannot be used for sign or decrypt operations.

If multiple keys have their CKA_ALWAYS_AUTHENTICATE attribute set to TRUE it is up to the library or token security policy to handle re-authentication. Two possible choices may be:

(1)after the use of any of the keys all other keys also lose their CKA_AUTHENTICATED status meaning a new authentication (log-in) will be forced again; or

(2)each key is allowed to be used once after each successful authentication (log-in).

<u>109</u>. <u>Objects</u>

10.10 Secret key objects

Secret key objects (object class **CKO_SECRET_KEY**) hold secret keys. The following table defines the attributes common to all secret keys, in addition to the common attributes defined for this object class:

Table <u>31</u>28, Common Secret Key Attributes

Attribute	Data type	Meaning
CKA_SENSITIVE ^{8,11}	CK_BBOOL	TRUE if object is sensitive
		(default FALSE)
CKA_ENCRYPT ⁸	CK_BBOOL	TRUE if key supports encryption ⁹
CKA_DECRYPT ⁸	CK_BBOOL	TRUE if key supports decryption ⁹
CKA_SIGN ⁸	CK_BBOOL	TRUE if key supports signatures (<i>i.e.</i> , authentication codes) where the signature is an appendix to the data ⁹
CKA_VERIFY ⁸	CK_BBOOL	TRUE if key supports verification (<i>i.e.</i> , of authentication codes) where the signature is an appendix to the data ⁹
CKA_WRAP ⁸	CK_BBOOL	TRUE if key supports wrapping (<i>i.e.</i> , can be used to wrap other keys) ⁹
CKA_UNWRAP ⁸	CK_BBOOL	TRUE if key supports unwrapping (<i>i.e.</i> , can be used to unwrap other keys) ⁹
CKA_EXTRACTABLE ^{8,12}	CK_BBOOL	TRUE if key is extractable and can be wrapped ⁹
CKA_ALWAYS_SENSITIVE ^{2,4,6}	CK_BBOOL	TRUE if key has <i>always</i> had the CKA_SENSITIVE attribute set to TRUE
CKA_NEVER_EXTRACTABLE ^{2,4,}	CK_BBOOL	TRUE if key has <i>never</i> had the CKA_EXTRACTABLE attribute set to TRUE
CKA_CHECK_VALUE	Byte array	Key checksum
CKA_WRAP_WITH_TRUSTED ¹¹	CK_BBOOL	TRUE if the key can only be wrapped with a wrapping key that has CKA_TRUSTED= TRUE. Default = FALSE.
CKA_TRUSTED ¹⁰	CK_BBOOL	The wrapping key can be used to wrap keys with CKA_WRAP_WITH_TRUSTED = TRUE.
CKA_WRAP_TEMPLATE	CK_ATTRIBUTE_ PTR	For wrapping keys. The attribute template to match against any keys wrapped using this wrapping key. Keys that do not match cannot be wrapped. The number

<u>109</u>. <u>OBJECTS</u>

Attribute	Data type	Meaning
CKA_UNWRAP_TEMPLATE	CK_ATTRIBUTE_ PTR	of attributes in the array is the ulValueLen component of the attribute divided by the size of CK_ATTRIBUTEThe size is the number of attributes in the array. For wrapping keys. The attribute template to apply to any keys unwrapped using this wrapping key. Any user supplied template is applied after this template as if the object has already been created. The number of attributes in the array is the ulValueLen component of the attribute divided by the size of CK_ATTRIBUTEThe size is the number of attributes in the array.
		number of attributes in the array.

Refer to table Table 15 Table 15 for footnotes

If the **CKA_SENSITIVE** attribute is TRUE, or if the **CKA_EXTRACTABLE** attribute is FALSE, then certain attributes of the secret key cannot be revealed in plaintext outside the token. Which attributes these are is specified for each type of secret key in the attribute table in the section describing that type of key.

The key check value (KCV) attribute for symmetric key objects to be called CKA_CHECK_VALUE, of type byte array, length 3 bytes, operates like a fingerprint, or checksum of the key. They are intended to be used to cross-check symmetric keys against other systems where the same key is shared, and as a validity check after manual key entry or restore from backup. Refer to object definitions of specific key types for KCV algorithms.

Properties:

- 1. For two keys that are cryptographically identical the value of this attribute should be identical.
- 2. CKA CHECK VALUE should not be usable to obtain any part of the key value.
- 3. Non-uniqueness. Two different keys can have the same CKA_CHECK_VALUE. This is unlikely (the probability can easily be calculated) but possible.

The attribute is optional but if supported the value of the attribute is always supplied by the library regardless of how the key object is created or derived. It shall be supplied even if the encryption operation for the key is forbidden (CKA_ENCRYPT=FALSE).

If a value is supplied in the application template (allowed but never necessary) then, if supported, it must match what the library calculates it to be or the library returns a CKR_ATTRIBUTE_VALUE_INVALID. If the library does not support the attribute then it should ignore it. Allowing the attribute in the template this way does no harm and allows the attribute to be treated like any other attribute for the purposes of key wrap and unwrap where the attributes are preserved also.

The generation of the KCV may be prevented by the application supplying the attribute in the template as a no-value (0 length) entry. The application can query the value at any time like any other attribute using C_GetAttributeValue. C_SetAttributeValue may be used to destroy the attribute, by supplying no-value.

Unless otherwise specified for the object definition, the value of this attribute is derived from the key object by taking the first three bytes of an encryption of a single block of null (0x00) bytes, using the default cipher and mode (e.g. ECB) associated with the key type of the secret key object.

<u>109</u>. <u>OBJECTS</u> 91

10.11 Domain parameter objects

10.11.1Definitions

This section defines the object class CKO_DOMAIN_PARAMETERS for type CK_OBJECT_CLASS as used in the CKA_CLASS attribute of objects.

10.11.2Overview

This object class was created to support the storage of certain algorithm's extended parameters. DSA and DH both use domain parameters in the key-pair generation step. In particular, some libraries support the generation of domain parameters (originally out of scope for PKCS11) so the object class was added.

To use a domain parameter object you must extract the attributes into a template and supply them (still in the template) to the corresponding key-pair generation function.

Domain parameter objects (object class **CKO_DOMAIN_PARAMETERS**) hold public domain parameters.

The following table defines the attributes common to domain parameter objects in addition to the common attributes defined for this object class:

Table 3229, Common Domain Parameter Attributes

Attribute	Data Type	Meaning
CKA_KEY_TYPE ¹	CK_KEY_TYPE	Type of key the domain parameters can
		be used to generate.
CKA_LOCAL ^{2,4}	CK_BBOOL	TRUE only if domain parameters were either
		• generated locally (<i>i.e.</i> , on the token) with a C_GenerateKey
		• created with a C_CopyObject call as a copy of domain parameters which had its CKA_LOCAL attribute set to TRUE

Refer to table Table 15 Table 15 for footnotes

The **CKA_LOCAL** attribute has the value TRUE if and only if the value of the domain parameters were originally generated on the token by a **C_GenerateKey** call.

10.12 Mechanism objects

10.12.1Definitions

This section defines the object class CKO_MECHANISM for type CK_OBJECT_CLASS as used in the CKA_CLASS attribute of objects.

10.12.20 verview

Mechanism objects provide information about mechanisms supported by a device beyond that given by the **CK_MECHANISM_INFO** structure.

When searching for objects using C_FindObjectsInit and C_FindObjects, mechanism objects are not returned unless the CKA_CLASS attribute in the template has the value CKO_MECHANISM. This protects applications written to previous versions of cryptoki from finding objects that they do not understand.

Table 3330, Common Mechanism Attributes

Attribute	Data Type	Meaning
CKA_MECHANISM_TYPE	CK_MECHANISM_TYPE	The type of mechanism
		object

The CKA MECHANISM TYPE attribute may not be set.

<u>119. Functions</u> 93

11 Functions

Cryptoki's functions are organized into the following categories:

- general-purpose functions (4 functions)
- slot and token management functions (9 functions)
- session management functions (8 functions)
- object management functions (9 functions)
- encryption functions (4 functions)
- decryption functions (4 functions)
- message digesting functions (5 functions)
- signing and MACing functions (6 functions)
- functions for verifying signatures and MACs (6 functions)
- dual-purpose cryptographic functions (4 functions)
- key management functions (5 functions)
- random number generation functions (2 functions)
- parallel function management functions (2 functions)

In addition to these functions, Cryptoki can use application-supplied callback functions to notify an application of certain events, and can also use application-supplied functions to handle mutex objects for safe multi-threaded library access.

Execution of a Cryptoki function call is in general an all-or-nothing affair, *i.e.*, a function call accomplishes either its entire goal, or nothing at all.

- If a Cryptoki function executes successfully, it returns the value CKR OK.
- If a Cryptoki function does not execute successfully, it returns some value other than CKR_OK, and the token is in the same state as it was in prior to the function call. If the function call was supposed to modify the contents of certain memory addresses on the host computer, these memory addresses may have been modified, despite the failure of the function.

• In unusual (and extremely unpleasant!) circumstances, a function can fail with the return value CKR_GENERAL_ERROR. When this happens, the token and/or host computer may be in an inconsistent state, and the goals of the function may have been partially achieved.

There are a small number of Cryptoki functions whose return values do not behave precisely as described above; these exceptions are documented individually with the description of the functions themselves.

A Cryptoki library need not support every function in the Cryptoki API. However, even an unsupported function must have a "stub" in the library which simply returns the value CKR_FUNCTION_NOT_SUPPORTED. The function's entry in the library's CK_FUNCTION_LIST structure (as obtained by C_GetFunctionList) should point to this stub function (see Section 9.6).

11.1 Function return values

The Cryptoki interface possesses a large number of functions and return values. In Section 11.1, we enumerate the various possible return values for Cryptoki functions; most of the remainder of Section 10.12 details the behavior of Cryptoki functions, including what values each of them may return.

Because of the complexity of the Cryptoki specification, it is recommended that Cryptoki applications attempt to give some leeway when interpreting Cryptoki functions' return values. We have attempted to specify the behavior of Cryptoki functions as completely as was feasible; nevertheless, there are presumably some gaps. For example, it is possible that a particular error code which might apply to a particular Cryptoki function is unfortunately not actually listed in the description of that function as a possible error code. It is conceivable that the developer of a Cryptoki library might nevertheless permit his/her implementation of that function to return that error code. It would clearly be somewhat ungraceful if a Cryptoki application using that library were to terminate by abruptly dumping core upon receiving that error code for that function. It would be far preferable for the application to examine the function's return value, see that it indicates some sort of error (even if the application doesn't know precisely what kind of error), and behave accordingly.

See Section 11.1.8 for some specific details on how a developer might attempt to make an application that accommodates a range of behaviors from Cryptoki libraries.

11.1.1 Universal Cryptoki function return values

Any Cryptoki function can return any of the following values:

<u>119. Functions</u> 95

• CKR_GENERAL_ERROR: Some horrible, unrecoverable error has occurred. In the worst case, it is possible that the function only partially succeeded, and that the computer and/or token is in an inconsistent state.

- CKR_HOST_MEMORY: The computer that the Cryptoki library is running on has insufficient memory to perform the requested function.
- CKR_FUNCTION_FAILED: The requested function could not be performed, but detailed information about why not is not available in this error return. If the failed function uses a session, it is possible that the CK_SESSION_INFO structure that can be obtained by calling C_GetSessionInfo will hold useful information about what happened in its *ulDeviceError* field. In any event, although the function call failed, the situation is not necessarily totally hopeless, as it is likely to be when CKR_GENERAL_ERROR is returned. Depending on what the root cause of the error actually was, it is possible that an attempt to make the exact same function call again would succeed.
- CKR_OK: The function executed successfully. Technically, CKR_OK is not *quite* a "universal" return value; in particular, the legacy functions **C_GetFunctionStatus** and **C_CancelFunction** (see Section 11.16) cannot return CKR_OK.

The relative priorities of these errors are in the order listed above, *e.g.*, if either of CKR_GENERAL_ERROR or CKR_HOST_MEMORY would be an appropriate error return, then CKR_GENERAL_ERROR should be returned.

11.1.2 Cryptoki function return values for functions that use a session handle

Any Cryptoki function that takes a session handle as one of its arguments (*i.e.*, any Cryptoki function except for C_Initialize, C_Finalize, C_GetInfo, C_GetFunctionList, C_GetSlotList, C_GetSlotInfo, C_GetTokenInfo, C_WaitForSlotEvent, C_GetMechanismList, C_GetMechanismInfo, C_InitToken, C_OpenSession, and C_CloseAllSessions) can return the following values:

- CKR_SESSION_HANDLE_INVALID: The specified session handle was invalid *at* the time that the function was invoked. Note that this can happen if the session's token is removed before the function invocation, since removing a token closes all sessions with it.
- CKR_DEVICE_REMOVED: The token was removed from its slot *during the execution of the function*.
- CKR_SESSION_CLOSED: The session was closed *during the execution of the function*. Note that, as stated in Section 6.6.6, the behavior of Cryptoki is *undefined* if multiple threads of an application attempt to access a common Cryptoki session simultaneously. Therefore, there is actually no guarantee that a function invocation

could ever return the value CKR_SESSION_CLOSED—if one thread is using a session when another thread closes that session, that is an instance of multiple threads accessing a common session simultaneously.

The relative priorities of these errors are in the order listed above, *e.g.*, if either of CKR_SESSION_HANDLE_INVALID or CKR_DEVICE_REMOVED would be an appropriate error return, then CKR_SESSION_HANDLE_INVALID should be returned.

In practice, it is often not crucial (or possible) for a Cryptoki library to be able to make a distinction between a token being removed *before* a function invocation and a token being removed *during* a function execution.

11.1.3 Cryptoki function return values for functions that use a token

Any Cryptoki function that uses a particular token (*i.e.*, any Cryptoki function except for C_Initialize, C_Finalize, C_GetInfo, C_GetFunctionList, C_GetSlotList, C_GetSlotInfo, or C_WaitForSlotEvent) can return any of the following values:

- CKR_DEVICE_MEMORY: The token does not have sufficient memory to perform the requested function.
- CKR_DEVICE_ERROR: Some problem has occurred with the token and/or slot. This error code can be returned by more than just the functions mentioned above; in particular, it is possible for **C_GetSlotInfo** to return CKR_DEVICE_ERROR.
- CKR_TOKEN_NOT_PRESENT: The token was not present in its slot at the time that the function was invoked.
- CKR_DEVICE_REMOVED: The token was removed from its slot *during the execution of the function*.

The relative priorities of these errors are in the order listed above, *e.g.*, if either of CKR_DEVICE_MEMORY or CKR_DEVICE_ERROR would be an appropriate error return, then CKR_DEVICE_MEMORY should be returned.

In practice, it is often not critical (or possible) for a Cryptoki library to be able to make a distinction between a token being removed *before* a function invocation and a token being removed *during* a function execution.

11.1.4 Special return value for application-supplied callbacks

There is a special-purpose return value which is not returned by any function in the actual Cryptoki API, but which may be returned by an application-supplied callback function. It is:

<u>119. Functions</u> 97

• CKR_CANCEL: When a function executing in serial with an application decides to give the application a chance to do some work, it calls an application-supplied function with a CKN_SURRENDER callback (see Section 11.17). If the callback returns the value CKR_CANCEL, then the function aborts and returns CKR_FUNCTION_CANCELED.

11.1.5 Special return values for mutex-handling functions

There are two other special-purpose return values which are not returned by any actual Cryptoki functions. These values may be returned by application-supplied mutex-handling functions, and they may safely be ignored by application developers who are not using their own threading model. They are:

- CKR_MUTEX_BAD: This error code can be returned by mutex-handling functions who are passed a bad mutex object as an argument. Unfortunately, it is possible for such a function not to recognize a bad mutex object. There is therefore no guarantee that such a function will successfully detect bad mutex objects and return this value.
- CKR_MUTEX_NOT_LOCKED: This error code can be returned by mutex-unlocking functions. It indicates that the mutex supplied to the mutex-unlocking function was not locked.

11.1.6 All other Cryptoki function return values

Descriptions of the other Cryptoki function return values follow. Except as mentioned in the descriptions of particular error codes, there are in general no particular priorities among the errors listed below, *i.e.*, if more than one error code might apply to an execution of a function, then the function may return any applicable error code.

- CKR_ARGUMENTS_BAD: This is a rather generic error code which indicates that the arguments supplied to the Cryptoki function were in some way not appropriate.
- CKR_ATTRIBUTE_READ_ONLY: An attempt was made to set a value for an attribute which may not be set by the application, or which may not be modified by the application. See Section 10.1 for more information.
- CKR_ATTRIBUTE_SENSITIVE: An attempt was made to obtain the value of an attribute of an object which cannot be satisfied because the object is either sensitive or unextractable.
- CKR_ATTRIBUTE_TYPE_INVALID: An invalid attribute type was specified in a template. See Section 10.1 for more information.
- CKR_ATTRIBUTE_VALUE_INVALID: An invalid value was specified for a particular attribute in a template. See Section 10.1 for more information.

- CKR_BUFFER_TOO_SMALL: The output of the function is too large to fit in the supplied buffer.
- CKR_CANT_LOCK: This value can only be returned by C_Initialize. It means that the type of locking requested by the application for thread-safety is not available in this library, and so the application cannot make use of this library in the specified fashion.
- CKR_CRYPTOKI_ALREADY_INITIALIZED: This value can only be returned by C_Initialize. It means that the Cryptoki library has already been initialized (by a previous call to C_Initialize which did not have a matching C_Finalize call).
- CKR_CRYPTOKI_NOT_INITIALIZED: This value can be returned by any function other than C_Initialize and C_GetFunctionList. It indicates that the function cannot be executed because the Cryptoki library has not yet been initialized by a call to C Initialize.
- CKR_DATA_INVALID: The plaintext input data to a cryptographic operation is invalid. This return value has lower priority than CKR_DATA_LEN_RANGE.
- CKR_DATA_LEN_RANGE: The plaintext input data to a cryptographic operation has a bad length. Depending on the operation's mechanism, this could mean that the plaintext data is too short, too long, or is not a multiple of some particular blocksize. This return value has higher priority than CKR_DATA_INVALID.
- CKR_DOMAIN_PARAMS_INVALID: Invalid or unsupported domain parameters were supplied to the function. Which representation methods of domain parameters are supported by a given mechanism can vary from token to token.
- CKR_ENCRYPTED_DATA_INVALID: The encrypted input to a decryption operation has been determined to be invalid ciphertext. This return value has lower priority than CKR_ENCRYPTED_DATA_LEN_RANGE.
- CKR_ENCRYPTED_DATA_LEN_RANGE: The ciphertext input to a decryption operation has been determined to be invalid ciphertext solely on the basis of its length. Depending on the operation's mechanism, this could mean that the ciphertext is too short, too long, or is not a multiple of some particular blocksize. This return value has higher priority than CKR_ENCRYPTED_DATA_INVALID.
- CKR_FUNCTION_CANCELED: The function was canceled in mid-execution. This
 happens to a cryptographic function if the function makes a CKN_SURRENDER
 application callback which returns CKR_CANCEL (see CKR_CANCEL). It also
 happens to a function that performs PIN entry through a protected path. The method
 used to cancel a protected path PIN entry operation is device dependent.

<u>119. Functions</u> 99

• CKR_FUNCTION_NOT_PARALLEL: There is currently no function executing in parallel in the specified session. This is a legacy error code which is only returned by the legacy functions C_GetFunctionStatus and C_CancelFunction.

- CKR_FUNCTION_NOT_SUPPORTED: The requested function is not supported by this Cryptoki library. Even unsupported functions in the Cryptoki API should have a "stub" in the library; this stub should simply return the value CKR FUNCTION NOT SUPPORTED.
- CKR_FUNCTION_REJECTED: The signature request is rejected by the user.
- CKR_INFORMATION_SENSITIVE: The information requested could not be obtained because the token considers it sensitive, and is not able or willing to reveal it.
- CKR_KEY_CHANGED: This value is only returned by C_SetOperationState. It indicates that one of the keys specified is not the same key that was being used in the original saved session.
- CKR_KEY_FUNCTION_NOT_PERMITTED: An attempt has been made to use a key for a cryptographic purpose that the key's attributes are not set to allow it to do. For example, to use a key for performing encryption, that key must have its CKA_ENCRYPT attribute set to TRUE (the fact that the key must have a CKA_ENCRYPT attribute implies that the key cannot be a private key). This return value has lower priority than CKR_KEY_TYPE_INCONSISTENT.
- CKR_KEY_HANDLE_INVALID: The specified key handle is not valid. It may be the case that the specified handle is a valid handle for an object which is not a key. We reiterate here that 0 is never a valid key handle.
- CKR_KEY_INDIGESTIBLE: This error code can only be returned by C_DigestKey. It indicates that the value of the specified key cannot be digested for some reason (perhaps the key isn't a secret key, or perhaps the token simply can't digest this kind of key).
- CKR_KEY_NEEDED: This value is only returned by C_SetOperationState. It indicates that the session state cannot be restored because C_SetOperationState needs to be supplied with one or more keys that were being used in the original saved session.
- CKR_KEY_NOT_NEEDED: An extraneous key was supplied to C_SetOperationState. For example, an attempt was made to restore a session that had been performing a message digesting operation, and an encryption key was supplied.
- CKR_KEY_NOT_WRAPPABLE: Although the specified private or secret key does not have its CKA_UNEXTRACTABLE attribute set to TRUE, Cryptoki (or the

- token) is unable to wrap the key as requested (possibly the token can only wrap a given key with certain types of keys, and the wrapping key specified is not one of these types). Compare with CKR KEY UNEXTRACTABLE.
- CKR_KEY_SIZE_RANGE: Although the requested keyed cryptographic operation could in principle be carried out, this Cryptoki library (or the token) is unable to actually do it because the supplied key's size is outside the range of key sizes that it can handle.
- CKR_KEY_TYPE_INCONSISTENT: The specified key is not the correct type of key to use with the specified mechanism. This return value has a higher priority than CKR KEY FUNCTION NOT PERMITTED.
- CKR_KEY_UNEXTRACTABLE: The specified private or secret key can't be wrapped because its CKA_UNEXTRACTABLE attribute is set to TRUE. Compare with CKR_KEY_NOT_WRAPPABLE.
- CKR_MECHANISM_INVALID: An invalid mechanism was specified to the cryptographic operation. This error code is an appropriate return value if an unknown mechanism was specified or if the mechanism specified cannot be used in the selected token with the selected function.
- CKR_MECHANISM_PARAM_INVALID: Invalid parameters were supplied to the mechanism specified to the cryptographic operation. Which parameter values are supported by a given mechanism can vary from token to token.
- CKR_NEED_TO_CREATE_THREADS: This value can only be returned by C Initialize. It is returned when two conditions hold:
 - 1. The application called **C_Initialize** in a way which tells the Cryptoki library that application threads executing calls to the library cannot use native operating system methods to spawn new threads.
 - 2. The library cannot function properly without being able to spawn new threads in the above fashion.
- CKR_NO_EVENT: This value can only be returned by C_GetSlotEvent. It is returned when C_GetSlotEvent is called in non-blocking mode and there are no new slot events to return.
- CKR_OBJECT_HANDLE_INVALID: The specified object handle is not valid. We reiterate here that 0 is never a valid object handle.
- CKR_OPERATION_ACTIVE: There is already an active operation (or combination of active operations) which prevents Cryptoki from activating the specified operation. For example, an active object-searching operation would prevent Cryptoki from activating an encryption operation with C EncryptInit. Or, an active digesting

<u>119</u>. <u>Functions</u>

operation and an active encryption operation would prevent Cryptoki from activating a signature operation. Or, on a token which doesn't support simultaneous dual cryptographic operations session (see the description in a CKF DUAL CRYPTO OPERATIONS **CK TOKEN INFO** flag in the structure), an active signature operation would prevent Cryptoki from activating an encryption operation.

- CKR_OPERATION_NOT_INITIALIZED: There is no active operation of an appropriate type in the specified session. For example, an application cannot call C_Encrypt in a session without having called C_EncryptInit first to activate an encryption operation.
- CKR_PIN_EXPIRED: The specified PIN has expired, and the requested operation cannot be carried out unless C_SetPIN is called to change the PIN value. Whether or not the normal user's PIN on a token ever expires varies from token to token.
- CKR_PIN_INCORRECT: The specified PIN is incorrect, *i.e.*, does not match the PIN stored on the token. More generally-- when authentication to the token involves something other than a PIN-- the attempt to authenticate the user has failed.
- CKR_PIN_INVALID: The specified PIN has invalid characters in it. This return code only applies to functions which attempt to set a PIN.
- CKR_PIN_LEN_RANGE: The specified PIN is too long or too short. This return code only applies to functions which attempt to set a PIN.
- CKR_PIN_LOCKED: The specified PIN is "locked", and cannot be used. That is, because some particular number of failed authentication attempts has been reached, the token is unwilling to permit further attempts at authentication. Depending on the token, the specified PIN may or may not remain locked indefinitely.
- CKR_RANDOM_NO_RNG: This value can be returned by C_SeedRandom and C_GenerateRandom. It indicates that the specified token doesn't have a random number generator. This return value has higher priority than CKR RANDOM SEED NOT SUPPORTED.
- CKR_RANDOM_SEED_NOT_SUPPORTED: This value can only be returned by C_SeedRandom. It indicates that the token's random number generator does not accept seeding from an application. This return value has lower priority than CKR RANDOM NO RNG.
- CKR_SAVED_STATE_INVALID: This value can only be returned by C_SetOperationState. It indicates that the supplied saved cryptographic operations state is invalid, and so it cannot be restored to the specified session.
- CKR_SESSION_COUNT: This value can only be returned by C_OpenSession. It indicates that the attempt to open a session failed, either because the token has too

many sessions already open, or because the token has too many read/write sessions already open.

- CKR_SESSION_EXISTS: This value can only be returned by C_InitToken. It indicates that a session with the token is already open, and so the token cannot be initialized.
- CKR_SESSION_PARALLEL_NOT_SUPPORTED: The specified token does not support parallel sessions. This is a legacy error code—in Cryptoki Version 2.01 and up, no token supports parallel sessions. CKR_SESSION_PARALLEL_NOT_SUPPORTED can only be returned by C_OpenSession, and it is only returned when C_OpenSession is called in a particular [deprecated] way.
- CKR_SESSION_READ_ONLY: The specified session was unable to accomplish the desired action because it is a read-only session. This return value has lower priority than CKR_TOKEN_WRITE_PROTECTED.
- CKR_SESSION_READ_ONLY_EXISTS: A read-only session already exists, and so the SO cannot be logged in.
- CKR_SESSION_READ_WRITE_SO_EXISTS: A read/write SO session already exists, and so a read-only session cannot be opened.
- CKR_SIGNATURE_LEN_RANGE: The provided signature/MAC can be seen to be invalid solely on the basis of its length. This return value has higher priority than CKR_SIGNATURE_INVALID.
- CKR_SIGNATURE_INVALID: The provided signature/MAC is invalid. This return value has lower priority than CKR_SIGNATURE_LEN_RANGE.
- CKR_SLOT_ID_INVALID: The specified slot ID is not valid.
- CKR_STATE_UNSAVEABLE: The cryptographic operations state of the specified session cannot be saved for some reason (possibly the token is simply unable to save the current state). This return value has lower priority than CKR OPERATION NOT INITIALIZED.
- CKR_TEMPLATE_INCOMPLETE: The template specified for creating an object is incomplete, and lacks some necessary attributes. See Section 10.1 for more information.
- CKR_TEMPLATE_INCONSISTENT: The template specified for creating an object has conflicting attributes. See Section 10.1 for more information.
- CKR_TOKEN_NOT_RECOGNIZED: The Cryptoki library and/or slot does not recognize the token in the slot.

<u>119. FUNCTIONS</u>

• CKR_TOKEN_WRITE_PROTECTED: The requested action could not be performed because the token is write-protected. This return value has higher priority than CKR_SESSION_READ_ONLY.

- CKR_UNWRAPPING_KEY_HANDLE_INVALID: This value can only be returned by C_UnwrapKey. It indicates that the key handle specified to be used to unwrap another key is not valid.
- CKR_UNWRAPPING_KEY_SIZE_RANGE: This value can only be returned by C_UnwrapKey. It indicates that although the requested unwrapping operation could in principle be carried out, this Cryptoki library (or the token) is unable to actually do it because the supplied key's size is outside the range of key sizes that it can handle.
- CKR_UNWRAPPING_KEY_TYPE_INCONSISTENT: This value can only be returned by C_UnwrapKey. It indicates that the type of the key specified to unwrap another key is not consistent with the mechanism specified for unwrapping.
- CKR_USER_ALREADY_LOGGED_IN: This value can only be returned by C_Login. It indicates that the specified user cannot be logged into the session, because it is already logged into the session. For example, if an application has an open SO session, and it attempts to log the SO into it, it will receive this error code.
- CKR_USER_ANOTHER_ALREADY_LOGGED_IN: This value can only be returned by C_Login. It indicates that the specified user cannot be logged into the session, because another user is already logged into the session. For example, if an application has an open SO session, and it attempts to log the normal user into it, it will receive this error code.
- CKR_USER_NOT_LOGGED_IN: The desired action cannot be performed because the appropriate user (or *an* appropriate user) is not logged in. One example is that a session cannot be logged out unless it is logged in. Another example is that a private object cannot be created on a token unless the session attempting to create it is logged in as the normal user. A final example is that cryptographic operations on certain tokens cannot be performed unless the normal user is logged in.
- CKR_USER_PIN_NOT_INITIALIZED: This value can only be returned by C_Login. It indicates that the normal user's PIN has not yet been initialized with C InitPIN.
- CKR_USER_TOO_MANY_TYPES: An attempt was made to have more distinct users simultaneously logged into the token than the token and/or library permits. For example, if some application has an open SO session, and another application attempts to log the normal user into a session, the attempt may return this error. It is not required to, however. Only if the simultaneous distinct users cannot be supported does C_Login have to return this value. Note that this error code generalizes to true multi-user tokens.

- CKR_USER_TYPE_INVALID: An invalid value was specified as a CK_USER_TYPE. Valid types are CKU_SO—_and CKU_USER-, and CKU_CONTEXT_SPECIFIC.
- CKR_WRAPPED_KEY_INVALID: This value can only be returned by C_UnwrapKey. It indicates that the provided wrapped key is not valid. If a call is made to C_UnwrapKey to unwrap a particular type of key (*i.e.*, some particular key type is specified in the template provided to C_UnwrapKey), and the wrapped key provided to C_UnwrapKey is recognizably not a wrapped key of the proper type, then C_UnwrapKey should return CKR_WRAPPED_KEY_INVALID. This return value has lower priority than CKR_WRAPPED_KEY_LEN_RANGE.
- CKR_WRAPPED_KEY_LEN_RANGE: This value can only be returned by C_UnwrapKey. It indicates that the provided wrapped key can be seen to be invalid solely on the basis of its length. This return value has higher priority than CKR WRAPPED KEY INVALID.
- CKR_WRAPPING_KEY_HANDLE_INVALID: This value can only be returned by C_WrapKey. It indicates that the key handle specified to be used to wrap another key is not valid.
- CKR_WRAPPING_KEY_SIZE_RANGE: This value can only be returned by C_WrapKey. It indicates that although the requested wrapping operation could in principle be carried out, this Cryptoki library (or the token) is unable to actually do it because the supplied wrapping key's size is outside the range of key sizes that it can handle.
- CKR_WRAPPING_KEY_TYPE_INCONSISTENT: This value can only be returned by C_WrapKey. It indicates that the type of the key specified to wrap another key is not consistent with the mechanism specified for wrapping.

11.1.7 More on relative priorities of Cryptoki errors

In general, when a Cryptoki call is made, error codes from Section 11.1.1 (other than CKR_OK) take precedence over error codes from Section 11.1.2, which take precedence over error codes from Section 11.1.3, which take precedence over error codes from Section 11.1.6. One minor implication of this is that functions that use a session handle (*i.e.*, *most* functions!) never return the error code CKR_TOKEN_NOT_PRESENT (they return CKR_SESSION_HANDLE_INVALID instead). Other than these precedences, if more than one error code applies to the result of a Cryptoki call, any of the applicable error codes may be returned. Exceptions to this rule will be explicitly mentioned in the descriptions of functions.

<u>119</u>. <u>Functions</u>

11.1.8 Error code "gotchas"

Here is a short list of a few particular things about return values that Cryptoki developers might want to be aware of:

- 1. As mentioned in Sections 11.1.2 and 11.1.3, a Cryptoki library may not be able to make a distinction between a token being removed *before* a function invocation and a token being removed *during* a function invocation.
- 2. As mentioned in Section 11.1.2, an application should never count on getting a CKR_SESSION_CLOSED error.
- 3. The difference between CKR_DATA_INVALID and CKR_DATA_LEN_RANGE can be somewhat subtle. Unless an application *needs* to be able to distinguish between these return values, it is best to always treat them equivalently.
- 4. Similarly, the difference between CKR_ENCRYPTED_DATA_INVALID and CKR_ENCRYPTED_DATA_LEN_RANGE, and between CKR_WRAPPED_KEY_INVALID and CKR_WRAPPED_KEY_LEN_RANGE, can be subtle, and it may be best to treat these return values equivalently.
- 5. Even with the guidance of Section 10.1, it can be difficult for a Cryptoki library developer to know which of CKR_ATTRIBUTE_VALUE_INVALID, CKR_TEMPLATE_INCOMPLETE, or CKR_TEMPLATE_INCONSISTENT to return. When possible, it is recommended that application developers be generous in their interpretations of these error codes.

11.2 Conventions for functions returning output in a variable-length buffer

A number of the functions defined in Cryptoki return output produced by some cryptographic mechanism. The amount of output returned by these functions is returned in a variable-length application-supplied buffer. An example of a function of this sort is **C_Encrypt**, which takes some plaintext as an argument, and outputs a buffer full of ciphertext.

These functions have some common calling conventions, which we describe here. Two of the arguments to the function are a pointer to the output buffer (say pBuf) and a pointer to a location which will hold the length of the output produced (say pulBufLen). There are two ways for an application to call such a function:

1. If *pBuf* is NULL_PTR, then all that the function does is return (in **pulBufLen*) a number of bytes which would suffice to hold the cryptographic output produced from the input to the function. This number may somewhat exceed the precise number of bytes needed, but should not exceed it by a large amount. CKR_OK is returned by the function.

2. If pBuf is not NULL_PTR, then *pulBufLen must contain the size in bytes of the buffer pointed to by pBuf. If that buffer is large enough to hold the cryptographic output produced from the input to the function, then that cryptographic output is placed there, and CKR_OK is returned by the function. If the buffer is not large enough, then CKR_BUFFER_TOO_SMALL is returned. In either case, *pulBufLen is set to hold the exact number of bytes needed to hold the cryptographic output produced from the input to the function.

All functions which use the above convention will explicitly say so.

Cryptographic functions which return output in a variable-length buffer should always return as much output as can be computed from what has been passed in to them thus far. As an example, consider a session which is performing a multiple-part decryption operation with DES in cipher-block chaining mode with PKCS padding. Suppose that, initially, 8 bytes of ciphertext are passed to the C_DecryptUpdate function. The blocksize of DES is 8 bytes, but the PKCS padding makes it unclear at this stage whether the ciphertext was produced from encrypting a 0-byte string, or from encrypting some string of length at least 8 bytes. Hence the call to C_DecryptUpdate should return 0 bytes of plaintext. If a single additional byte of ciphertext is supplied by a subsequent call to C_DecryptUpdate, then that call should return 8 bytes of plaintext (one full DES block).

11.3 Disclaimer concerning sample code

For the remainder of this section, we enumerate the various functions defined in Cryptoki. Most functions will be shown in use in at least one sample code snippet. For the sake of brevity, sample code will frequently be somewhat incomplete. In particular, sample code will generally ignore possible error returns from C library functions, and also will not deal with Cryptoki error returns in a realistic fashion.

<u>119. Functions</u>

11.4 General-purpose functions

Cryptoki provides the following general-purpose functions:

♦ C Initialize

```
CK_DEFINE_FUNCTION(CK_RV, C_Initialize)(
   CK_VOID_PTR pInitArgs
);
```

C_Initialize initializes the Cryptoki library. *pInitArgs* either has the value NULL_PTR or points to a **CK_C_INITIALIZE_ARGS** structure containing information on how the library should deal with multi-threaded access. If an application will not be accessing Cryptoki through multiple threads simultaneously, it can generally supply the value NULL_PTR to **C_Initialize** (the consequences of supplying this value will be explained below).

If *plnitArgs* is non-NULL_PTR, **C_Initialize** should cast it to a **CK_C_INITIALIZE_ARGS_PTR** and then dereference the resulting pointer to obtain the **CK_C_INITIALIZE_ARGS** fields *CreateMutex*, *DestroyMutex*, *LockMutex*, *UnlockMutex*, *flags*, and *pReserved*. For this version of Cryptoki, the value of *pReserved* thereby obtained must be NULL_PTR; if it's not, then **C_Initialize** should return with the value CKR_ARGUMENTS_BAD.

If the CKF_LIBRARY_CANT_CREATE_OS_THREADS flag in the *flags* field is set, that indicates that application threads which are executing calls to the Cryptoki library are not permitted to use the native operation system calls to spawn off new threads. In other words, the library's code may not create its own threads. If the library is unable to function properly under this restriction, C_Initialize should return with the value CKR_NEED_TO_CREATE_THREADS.

A call to **C_Initialize** specifies one of four different ways to support multi-threaded access via the value of the **CKF_OS_LOCKING_OK** flag in the *flags* field and the values of the *CreateMutex*, *DestroyMutex*, *LockMutex*, and *UnlockMutex* function pointer fields:

- 1. If the flag *isn't* set, and the function pointer fields *aren't* supplied (*i.e.*, they all have the value NULL_PTR), that means that the application *won't* be accessing the Cryptoki library from multiple threads simultaneously.
- 2. If the flag *is* set, and the function pointer fields *aren't* supplied (*i.e.*, they all have the value NULL_PTR), that means that the application *will* be performing multi-threaded Cryptoki access, and the library needs to use the native operating system primitives to ensure safe multi-threaded access. If the library is unable to do this, **C_Initialize** should return with the value CKR CANT LOCK.

- 3. If the flag *isn't* set, and the function pointer fields *are* supplied (*i.e.*, they all have non-NULL_PTR values), that means that the application *will* be performing multithreaded Cryptoki access, and the library needs to use the supplied function pointers for mutex-handling to ensure safe multi-threaded access. If the library is unable to do this, **C_Initialize** should return with the value CKR_CANT_LOCK.
- 4. If the flag *is* set, and the function pointer fields *are* supplied (*i.e.*, they all have non-NULL_PTR values), that means that the application *will* be performing multi-threaded Cryptoki access, and the library needs to use either the native operating system primitives or the supplied function pointers for mutex-handling to ensure safe multi-threaded access. If the library is unable to do this, **C_Initialize** should return with the value CKR CANT LOCK.

If some, but not all, of the supplied function pointers to **C_Initialize** are non-NULL_PTR, then **C_Initialize** should return with the value CKR_ARGUMENTS_BAD.

A call to **C_Initialize** with *pInitArgs* set to NULL_PTR is treated like a call to **C_Initialize** with *pInitArgs* pointing to a **CK_C_INITIALIZE_ARGS** which has the *CreateMutex*, *DestroyMutex*, *LockMutex*, *UnlockMutex*, and *pReserved* fields set to NULL PTR, and has the *flags* field set to 0.

C_Initialize should be the first Cryptoki call made by an application, except for calls to **C_GetFunctionList**. What this function actually does is implementation-dependent; typically, it might cause Cryptoki to initialize its internal memory buffers, or any other resources it requires.

If several applications are using Cryptoki, each one should call **C_Initialize**. Every call to **C_Initialize** should (eventually) be succeeded by a single call to **C_Finalize**. See Section 6.5 for more details.

```
Return values: CKR_ARGUMENTS_BAD, CKR_CANT_LOCK, CKR_CRYPTOKI_ALREADY_INITIALIZED, CKR_FUNCTION_FAILED, CKR_GENERAL_ERROR, CKR_HOST_MEMORY, CKR_NEED_TO_CREATE_THREADS, CKR_OK.
```

Example: see C GetInfo.

♦ C Finalize

```
CK_DEFINE_FUNCTION(CK_RV, C_Finalize)(
   CK_VOID_PTR pReserved
);
```

C_Finalize is called to indicate that an application is finished with the Cryptoki library. It should be the last Cryptoki call made by an application. The *pReserved* parameter is reserved for future versions; for this version, it should be set to NULL PTR (if

<u>119</u>. <u>Functions</u>

C_Finalize is called with a non-NULL_PTR value for *pReserved*, it should return the value CKR_ARGUMENTS_BAD.

If several applications are using Cryptoki, each one should call **C_Finalize**. Each application's call to **C_Finalize** should be preceded by a single call to **C_Initialize**; in between the two calls, an application can make calls to other Cryptoki functions. See Section 6.5 for more details.

Despite the fact that the parameters supplied to **C_Initialize** can in general allow for safe multi-threaded access to a Cryptoki library, the behavior of **C_Finalize** is nevertheless undefined if it is called by an application while other threads of the application are making Cryptoki calls. The exception to this exceptional behavior of **C_Finalize** occurs when a thread calls **C_Finalize** while another of the application's threads is blocking on Cryptoki's **C_WaitForSlotEvent** function. When this happens, the blocked thread becomes unblocked and returns the value CKR_CRYPTOKI_NOT_INITIALIZED. See **C_WaitForSlotEvent** for more information.

Return values: CKR_ARGUMENTS_BAD, CKR_CRYPTOKI_NOT_INITIALIZED, CKR_FUNCTION_FAILED, CKR_GENERAL_ERROR, CKR_HOST_MEMORY, CKR_OK.

Example: see C GetInfo.

♦ C_GetInfo

```
CK_DEFINE_FUNCTION(CK_RV, C_GetInfo)(
   CK_INFO_PTR pInfo
);
```

C_GetInfo returns general information about Cryptoki. *pInfo* points to the location that receives the information.

Return values: CKR_ARGUMENTS_BAD, CKR_CRYPTOKI_NOT_INITIALIZED, CKR_FUNCTION_FAILED, CKR_GENERAL_ERROR, CKR_HOST_MEMORY, CKR_OK.

Example:

```
CK_INFO info;
CK_RV rv;
CK_C_INITIALIZE_ARGS InitArgs;

InitArgs.CreateMutex = &MyCreateMutex;
InitArgs.DestroyMutex = &MyDestroyMutex;
InitArgs.LockMutex = &MyLockMutex;
InitArgs.UnlockMutex = &MyUnlockMutex;
InitArgs.flags = CKF_OS_LOCKING_OK;
InitArgs.pReserved = NULL_PTR;
```

```
rv = C_Initialize((CK_VOID_PTR)&InitArgs);
assert(rv == CKR_OK);

rv = C_GetInfo(&info);
assert(rv == CKR_OK);
if(info.version.major == 2) {
   /* Do lots of interesting cryptographic things with the token */
   .
   .
}

rv = C_Finalize(NULL_PTR);
assert(rv == CKR_OK);
```

♦ C GetFunctionList

```
CK_DEFINE_FUNCTION(CK_RV, C_GetFunctionList)(
    CK_FUNCTION_LIST_PTR_PTR ppFunctionList
);
```

C_GetFunctionList obtains a pointer to the Cryptoki library's list of function pointers. *ppFunctionList* points to a value which will receive a pointer to the library's **CK_FUNCTION_LIST** structure, which in turn contains function pointers for all the Cryptoki API routines in the library. *The pointer thus obtained may point into memory which is owned by the Cryptoki library, and which may or may not be writable.* Whether or not this is the case, no attempt should be made to write to this memory.

C_GetFunctionList is the only Cryptoki function which an application may call before calling **C_Initialize**. It is provided to make it easier and faster for applications to use shared Cryptoki libraries and to use more than one Cryptoki library simultaneously.

Return values: CKR_ARGUMENTS_BAD, CKR_FUNCTION_FAILED, CKR GENERAL ERROR, CKR HOST MEMORY, CKR OK.

Example:

<u>119. Functions</u>

11.5 Slot and token management functions

Cryptoki provides the following functions for slot and token management:

♦ C GetSlotList

```
CK_DEFINE_FUNCTION(CK_RV, C_GetSlotList)(
   CK_BBOOL tokenPresent,
   CK_SLOT_ID_PTR pSlotList,
   CK_ULONG_PTR pulCount
);
```

C_GetSlotList is used to obtain a list of slots in the system. *tokenPresent* indicates whether the list obtained includes only those slots with a token present (TRUE), or all slots (FALSE); *pulCount* points to the location that receives the number of slots.

There are two ways for an application to call **C GetSlotList**:

- 1. If *pSlotList* is NULL_PTR, then all that **C_GetSlotList** does is return (in **pulCount*) the number of slots, without actually returning a list of slots. The contents of the buffer pointed to by *pulCount* on entry to **C_GetSlotList** has no meaning in this case, and the call returns the value CKR_OK.
- 2. If *pSlotList* is not NULL_PTR, then **pulCount* must contain the size (in terms of CK_SLOT_ID elements) of the buffer pointed to by *pSlotList*. If that buffer is large enough to hold the list of slots, then the list is returned in it, and CKR_OK is returned. If not, then the call to C_GetSlotList returns the value CKR_BUFFER_TOO_SMALL. In either case, the value **pulCount* is set to hold the number of slots.

Because **C_GetSlotList** does not allocate any space of its own, an application will often call **C_GetSlotList** twice (or sometimes even more times—if an application is trying to get a list of all slots with a token present, then the number of such slots can (unfortunately) change between when the application asks for how many such slots there are and when the application asks for the slots themselves). However, multiple calls to **C_GetSlotList** are by no means *required*.

All slots which **C_GetSlotList** reports must be able to be queried as valid slots by **C_GetSlotInfo**. Furthermore, the set of slots accessible through a Cryptoki library is checked at the time that **C_GetSlotList**, for list length prediction (NULL pSlotList argument) is called. If an application calls **C_GetSlotList** with a non-NULL pSlotList, and *then* the user adds or removes a hardware device, the changed slot list will only be visible and effective if **C_GetSlotList** is called again with NULL. Even if **C_GetSlotList** is successfully called this way, it may or may not be the case that the changed slot list will be successfully recognized depending on the library implementation. On some platforms, or earlier PKCS11 compliant libraries, it may be necessary to successfully call **C_Initialize** or to restart the entire system.

Return values: CKR_ARGUMENTS_BAD, CKR_BUFFER_TOO_SMALL, CKR_CRYPTOKI_NOT_INITIALIZED, CKR_FUNCTION_FAILED, CKR_GENERAL_ERROR, CKR_HOST_MEMORY, CKR_OK.

Example:

```
CK ULONG ulSlotCount, ulSlotWithTokenCount;
CK_SLOT_ID_PTR pSlotList, pSlotWithTokenList;
CK RV rv;
/* Get list of all slots */
rv = C_GetSlotList(FALSE, NULL_PTR, &ulSlotCount);
if (rv == CKR OK) {
 pSlotList =
    (CK_SLOT_ID_PTR)
       malloc(ulSlotCount*sizeof(CK_SLOT_ID));
  rv = C_GetSlotList(FALSE, pSlotList, &ulSlotCount);
  if (rv == CKR_OK) {
    /* Now use that list of all slots */
  }
  free(pSlotList);
/* Get list of all slots with a token present */
pSlotWithTokenList = (CK SLOT ID PTR) malloc(0);
ulSlotWithTokenCount = 0;
while (1) {
  rv = C GetSlotList(
    TRUE, pSlotWithTokenList, ulSlotWithTokenCount);
  if (rv != CKR BUFFER TOO SMALL)
  pSlotWithTokenList = realloc(
    pSlotWithTokenList,
    ulSlotWithTokenList*sizeof(CK_SLOT_ID));
}
if (rv == CKR_OK) {
  /* Now use that list of all slots with a token present
free(pSlotWithTokenList);
```

<u>119</u>. <u>Functions</u>

♦ C GetSlotInfo

```
CK_DEFINE_FUNCTION(CK_RV, C_GetSlotInfo)(
   CK_SLOT_ID slotID,
   CK_SLOT_INFO_PTR pInfo
);
```

C_GetSlotInfo obtains information about a particular slot in the system. *slotID* is the ID of the slot; *pInfo* points to the location that receives the slot information.

Return values: CKR_ARGUMENTS_BAD, CKR_CRYPTOKI_NOT_INITIALIZED, CKR_DEVICE_ERROR, CKR_FUNCTION_FAILED, CKR_GENERAL_ERROR, CKR_HOST_MEMORY, CKR_OK, CKR_SLOT_ID_INVALID.

Example: see C GetTokenInfo.

♦ C GetTokenInfo

```
CK_DEFINE_FUNCTION(CK_RV, C_GetTokenInfo)(
   CK_SLOT_ID slotID,
   CK_TOKEN_INFO_PTR pInfo
);
```

C_GetTokenInfo obtains information about a particular token in the system. *slotID* is the ID of the token's slot; *pInfo* points to the location that receives the token information.

Return values: CKR_CRYPTOKI_NOT_INITIALIZED, CKR_DEVICE_ERROR, CKR_DEVICE_MEMORY, CKR_DEVICE_REMOVED, CKR_FUNCTION_FAILED, CKR_GENERAL_ERROR, CKR_HOST_MEMORY, CKR_OK, CKR_SLOT_ID_INVALID, CKR_TOKEN_NOT_PRESENT, CKR_TOKEN_NOT_RECOGNIZED, CKR_ARGUMENTS_BAD.

Example:

```
CK_ULONG ulCount;
CK_SLOT_ID_PTR pSlotList;
CK_SLOT_INFO slotInfo;
CK_TOKEN_INFO tokenInfo;
CK_RV rv;

rv = C_GetSlotList(FALSE, NULL_PTR, &ulCount);
if ((rv == CKR_OK) && (ulCount > 0)) {
   pSlotList = (CK_SLOT_ID_PTR)
        malloc(ulCount*sizeof(CK_SLOT_ID));
   rv = C_GetSlotList(FALSE, pSlotList, &ulCount);
   assert(rv == CKR_OK);

/* Get slot information for first slot */
   rv = C_GetSlotInfo(pSlotList[0], &slotInfo);
```

```
assert(rv == CKR_OK);

/* Get token information for first slot */
rv = C_GetTokenInfo(pSlotList[0], &tokenInfo);
if (rv == CKR_TOKEN_NOT_PRESENT) {
    .
    .
}
.
free(pSlotList);
}
```

♦ C_WaitForSlotEvent

```
CK_DEFINE_FUNCTION(CK_RV, C_WaitForSlotEvent)(
   CK_FLAGS flags,
   CK_SLOT_ID_PTR pSlot,
   CK_VOID_PTR pReserved
);
```

C_WaitForSlotEvent waits for a slot event, such as token insertion or token removal, to occur. *flags* determines whether or not the **C_WaitForSlotEvent** call blocks (*i.e.*, waits for a slot event to occur); *pSlot* points to a location which will receive the ID of the slot that the event occurred in. *pReserved* is reserved for future versions; for this version of Cryptoki, it should be NULL PTR.

At present, the only flag defined for use in the *flags* argument is **CKF_DONT_BLOCK**:

Internally, each Cryptoki application has a flag for each slot which is used to track whether or not any unrecognized events involving that slot have occurred. When an application initially calls **C_Initialize**, every slot's event flag is cleared. Whenever a slot event occurs, the flag corresponding to the slot in which the event occurred is set.

- If **C_WaitForSlotEvent** is called with the **CKF_DONT_BLOCK** flag set in the *flags* argument, and some slot's event flag is set, then that event flag is cleared, and the call returns with the ID of that slot in the location pointed to by *pSlot*. If more than one slot's event flag is set at the time of the call, one such slot is chosen by the library to have its event flag cleared and to have its slot ID returned.
- If **C_WaitForSlotEvent** is called with the **CKF_DONT_BLOCK** flag set in the *flags* argument, and no slot's event flag is set, then the call returns with the value CKR_NO_EVENT. In this case, the contents of the location pointed to by *pSlot* when **C_WaitForSlotEvent** are undefined.
- If C_WaitForSlotEvent is called with the CKF_DONT_BLOCK flag clear in the *flags* argument, then the call behaves as above, except that it will block. That is, if no slot's event flag is set at the time of the call, C_WaitForSlotEvent will wait until some slot's event flag becomes set. If a thread of an application has a C_WaitForSlotEvent call

blocking when another thread of that application calls **C_Finalize**, the **C_WaitForSlotEvent** call returns with the value CKR CRYPTOKI NOT INITIALIZED.

Although the parameters supplied to **C_Initialize** can in general allow for safe multithreaded access to a Cryptoki library, **C_WaitForSlotEvent** is exceptional in that the behavior of Cryptoki is undefined if multiple threads of a single application make simultaneous calls to **C WaitForSlotEvent**.

Return values: CKR_ARGUMENTS_BAD, CKR_CRYPTOKI_NOT_INITIALIZED, CKR_FUNCTION_FAILED, CKR_GENERAL_ERROR, CKR_HOST_MEMORY, CKR_NO_EVENT, CKR_OK.

Example:

```
CK_FLAGS flags = 0;
CK_SLOT_ID slotID;
CK_SLOT_INFO slotInfo;

.
    /* Block and wait for a slot event */
rv = C_WaitForSlotEvent(flags, &slotID, NULL_PTR);
assert(rv == CKR_OK);

/* See what's up with that slot */
rv = C_GetSlotInfo(slotID, &slotInfo);
assert(rv == CKR_OK);
.
```

♦ C_GetMechanismList

```
CK_DEFINE_FUNCTION(CK_RV, C_GetMechanismList)(
   CK_SLOT_ID slotID,
   CK_MECHANISM_TYPE_PTR pMechanismList,
   CK_ULONG_PTR pulCount
);
```

C_GetMechanismList is used to obtain a list of mechanism types supported by a token. *SlotID* is the ID of the token's slot; *pulCount* points to the location that receives the number of mechanisms.

There are two ways for an application to call **C_GetMechanismList**:

1. If *pMechanismList* is NULL_PTR, then all that **C_GetMechanismList** does is return (in **pulCount*) the number of mechanisms, without actually returning a list of mechanisms. The contents of **pulCount* on entry to **C_GetMechanismList** has no meaning in this case, and the call returns the value CKR_OK.

2. If pMechanismList is not NULL_PTR, then *pulCount must contain the size (in terms of CK_MECHANISM_TYPE elements) of the buffer pointed to by pMechanismList. If that buffer is large enough to hold the list of mechanisms, then the list is returned in it, and CKR_OK is returned. If not, then the call to C_GetMechanismList returns the value CKR_BUFFER_TOO_SMALL. In either case, the value *pulCount* is set to hold the number of mechanisms.

Because **C_GetMechanismList** does not allocate any space of its own, an application will often call **C_GetMechanismList** twice. However, this behavior is by no means required.

```
Return values: CKR_BUFFER_TOO_SMALL,
CKR_CRYPTOKI_NOT_INITIALIZED, CKR_DEVICE_ERROR,
CKR_DEVICE_MEMORY, CKR_DEVICE_REMOVED, CKR_FUNCTION_FAILED,
CKR_GENERAL_ERROR, CKR_HOST_MEMORY, CKR_OK,
CKR_SLOT_ID_INVALID, CKR_TOKEN_NOT_PRESENT,
CKR_TOKEN_NOT_RECOGNIZED, CKR_ARGUMENTS_BAD.
```

♦ C GetMechanismInfo

```
CK_DEFINE_FUNCTION(CK_RV, C_GetMechanismInfo)(
   CK_SLOT_ID slotID,
   CK_MECHANISM_TYPE type,
   CK_MECHANISM_INFO_PTR pInfo
);
```

C_GetMechanismInfo obtains information about a particular mechanism possibly supported by a token. *slotID* is the ID of the token's slot; *type* is the type of mechanism; *pInfo* points to the location that receives the mechanism information.

Return values: CKR_CRYPTOKI_NOT_INITIALIZED, CKR_DEVICE_ERROR, CKR_DEVICE_MEMORY, CKR_DEVICE_REMOVED, CKR_FUNCTION_FAILED, CKR_GENERAL_ERROR, CKR_HOST_MEMORY, CKR_MECHANISM_INVALID, CKR_OK, CKR_SLOT_ID_INVALID, CKR_TOKEN_NOT_PRESENT, CKR_TOKEN_NOT_RECOGNIZED, CKR_ARGUMENTS_BAD.

Example:

```
CK_SLOT_ID slotID;
CK_MECHANISM_INFO info;
CK_RV rv;

.
.
/* Get information about the CKM_MD2 mechanism for this token */
rv = C_GetMechanismInfo(slotID, CKM_MD2, &info);
if (rv == CKR_OK) {
   if (info.flags & CKF_DIGEST) {
     .
   }
}
```

♦ C InitToken

```
CK_DEFINE_FUNCTION(CK_RV, C_InitToken)(
   CK_SLOT_ID slotID,
   CK_UTF8CHAR_PTR pPin,
   CK_ULONG ulPinLen,
   CK_UTF8CHAR_PTR pLabel
);
```

C_InitToken initializes a token. *slotID* is the ID of the token's slot; *pPin* points to the SO's initial PIN (which need *not* be null-terminated); *ulPinLen* is the length in bytes of the PIN; *pLabel* points to the 32-byte label of the token (which must be padded with blank characters, and which must *not* be null-terminated). This standard allows PIN values to contain any valid UTF8 character, but the token may impose subset restrictions.

If the token has not been initialized (i.e. new from the factory), then the *pPin* parameter becomes the initial value of the SO PIN. If the token is being reinitialized, the *pPin* parameter is checked against the existing SO PIN to authorize the initialization operation. In both cases, the SO PIN is the value *pPin* after the function completes successfully. If the SO PIN is lost, then the card must be reinitialized using a mechanism outside the scope of this standard. The **CKF_TOKEN_INITIALIZED** flag in the **CK_TOKEN_INFO** structure indicates the action that will result from calling **C_InitToken**. If set, the token will be reinitialized, and the client must supply the existing SO password in *pPin*.

When a token is initialized, all objects that can be destroyed are destroyed (*i.e.*, all except for "indestructible" objects such as keys built into the token). Also, access by the normal user is disabled until the SO sets the normal user's PIN. Depending on the token, some "default" objects may be created, and attributes of some objects may be set to default values.

If the token has a "protected authentication path", as indicated by the **CKF_PROTECTED_AUTHENTICATION_PATH** flag in its **CK_TOKEN_INFO** being set, then that means that there is some way for a user to be authenticated to the token without having the application send a PIN through the Cryptoki library. One such possibility is that the user enters a PIN on a PINpad on the token itself, or on the slot device. To initialize a token with such a protected authentication path, the *pPin* parameter to **C_InitToken** should be NULL_PTR. During the execution of **C_InitToken**, the SO's PIN will be entered through the protected authentication path.

If the token has a protected authentication path other than a PINpad, then it is token-dependent whether or not C InitToken can be used to initialize the token.

A token cannot be initialized if Cryptoki detects that *any* application has an open session with it; when a call to **C_InitToken** is made under such circumstances, the call fails with error CKR_SESSION_EXISTS. Unfortunately, it may happen when **C_InitToken** is called that some other application *does* have an open session with the token, but Cryptoki cannot detect this, because it cannot detect anything about other applications using the token. If this is the case, then the consequences of the **C_InitToken** call are undefined.

The **C_InitToken** function may not be sufficient to properly initialize complex tokens. In these situations, an initialization mechanism outside the scope of Cryptoki must be employed. The definition of "complex token" is product specific.

Return values: CKR_CRYPTOKI_NOT_INITIALIZED, CKR_DEVICE_ERROR, CKR_DEVICE_MEMORY, CKR_DEVICE_REMOVED, CKR_FUNCTION_CANCELED, CKR_FUNCTION_FAILED, CKR_GENERAL_ERROR, CKR_HOST_MEMORY, CKR_OK, CKR_PIN_INCORRECT, CKR_PIN_LOCKED, CKR_SESSION_EXISTS, CKR_SLOT_ID_INVALID, CKR_TOKEN_NOT_PRESENT, CKR_TOKEN_NOT_RECOGNIZED, CKR_TOKEN_WRITE_PROTECTED, CKR_ARGUMENTS_BAD.

Example:

```
CK_SLOT_ID slotID;
CK_UTF8CHAR_PTR pin = "MyPIN";
CK_UTF8CHAR label[32];
CK_RV rv;

.
memset(label, ' ', sizeof(label));
memcpy(label, "My first token", strlen("My first token"));
rv = C_InitToken(slotID, pin, strlen(pin), label);
if (rv == CKR_OK) {
    .
}
```

♦ C InitPIN

```
CK_DEFINE_FUNCTION(CK_RV, C_InitPIN)(
   CK_SESSION_HANDLE hSession,
   CK_UTF8CHAR_PTR pPin,
   CK_ULONG ulPinLen
);
```

C_InitPIN initializes the normal user's PIN. *hSession* is the session's handle; *pPin* points to the normal user's PIN; *ulPinLen* is the length in bytes of the PIN. This standard allows PIN values to contain any valid UTF8 character, but the token may impose subset restrictions.

C_InitPIN can only be called in the "R/W SO Functions" state. An attempt to call it from a session in any other state fails with error CKR USER NOT LOGGED IN.

If the token has a "protected authentication path", as indicated by the CKF_PROTECTED_AUTHENTICATION_PATH flag in its **CK_TOKEN_INFO** being set, then that means that there is some way for a user to be authenticated to the token without having the application send a PIN through the Cryptoki library. One such possibility is that the user enters a PIN on a PINpad on the token itself, or on the slot device. To initialize the normal user's PIN on a token with such a protected authentication path, the *pPin* parameter to **C_InitPIN** should be NULL_PTR. During the execution of **C_InitPIN**, the SO will enter the new PIN through the protected authentication path.

If the token has a protected authentication path other than a PINpad, then it is token-dependent whether or not **C_InitPIN** can be used to initialize the normal user's token access.

Return values: CKR_CRYPTOKI_NOT_INITIALIZED, CKR_DEVICE_ERROR, CKR_DEVICE_MEMORY, CKR_DEVICE_REMOVED, CKR_FUNCTION_CANCELED, CKR_FUNCTION_FAILED, CKR_GENERAL_ERROR, CKR_HOST_MEMORY, CKR_OK, CKR_PIN_INVALID, CKR_PIN_LEN_RANGE, CKR_SESSION_CLOSED, CKR_SESSION_READ_ONLY, CKR_SESSION_HANDLE_INVALID, CKR_TOKEN_WRITE_PROTECTED, CKR_USER_NOT_LOGGED_IN, CKR_ARGUMENTS_BAD.

Example:

```
CK_SESSION_HANDLE hSession;
CK_UTF8CHAR newPin[]= {"NewPIN"};
CK_RV rv;

rv = C_InitPIN(hSession, newPin, sizeof(newPin));
if (rv == CKR_OK) {
    .
    .
}
```

♦ C SetPIN

```
CK_DEFINE_FUNCTION(CK_RV, C_SetPIN)(
   CK_SESSION_HANDLE hSession,
   CK_UTF8CHAR_PTR pOldPin,
   CK_ULONG uloldLen,
   CK_UTF8CHAR_PTR pNewPin,
   CK_ULONG ulnewLen
);
```

C_SetPIN modifies the PIN of the user that is currently logged in, or the CKU_USER PIN if the session is not logged in. *hSession* is the session's handle; *pOldPin* points to the old PIN; *ulOldLen* is the length in bytes of the old PIN; *pNewPin* points to the new PIN; *ulNewLen* is the length in bytes of the new PIN. This standard allows PIN values to contain any valid UTF8 character, but the token may impose subset restrictions.

C_SetPIN can only be called in the "R/W Public Session" state, "R/W SO Functions" state, or "R/W User Functions" state. An attempt to call it from a session in any other state fails with error CKR SESSION READ ONLY.

If the token has a "protected authentication path", as indicated by the CKF_PROTECTED_AUTHENTICATION_PATH flag in its **CK_TOKEN_INFO** being set, then that means that there is some way for a user to be authenticated to the token without having the application send a PIN through the Cryptoki library. One such possibility is that the user enters a PIN on a PINpad on the token itself, or on the slot device. To modify the current user's PIN on a token with such a protected authentication path, the *pOldPin* and *pNewPin* parameters to **C_SetPIN** should be NULL_PTR. During the execution of **C SetPIN**, the current user will enter the old PIN and the new PIN

through the protected authentication path. It is not specified how the PINpad should be used to enter *two* PINs; this varies.

If the token has a protected authentication path other than a PINpad, then it is token-dependent whether or not C SetPIN can be used to modify the current user's PIN.

```
Return values: CKR_CRYPTOKI_NOT_INITIALIZED, CKR_DEVICE_ERROR, CKR_DEVICE_MEMORY, CKR_DEVICE_REMOVED, CKR_FUNCTION_CANCELED, CKR_FUNCTION_FAILED, CKR_GENERAL_ERROR, CKR_HOST_MEMORY, CKR_OK, CKR_PIN_INCORRECT, CKR_PIN_INVALID, CKR_PIN_LEN_RANGE, CKR_PIN_LOCKED, CKR_SESSION_CLOSED, CKR_SESSION_HANDLE_INVALID, CKR_SESSION_READ_ONLY, CKR_TOKEN_WRITE_PROTECTED, CKR_ARGUMENTS_BAD.
```

11.6 Session management functions

A typical application might perform the following series of steps to make use of a token (note that there are other reasonable sequences of events that an application might perform):

- 1. Select a token.
- 2. Make one or more calls to **C_OpenSession** to obtain one or more sessions with the token.
- 3. Call **C_Login** to log the user into the token. Since all sessions an application has with a token have a shared login state, **C_Login** only needs to be called for one of the sessions.
- 4. Perform cryptographic operations using the sessions with the token.
- 5. Call **C_CloseSession** once for each session that the application has with the token, or call **C_CloseAllSessions** to close all the application's sessions simultaneously.

As has been observed, an application may have concurrent sessions with more than one token. It is also possible for a token to have concurrent sessions with more than one application.

Cryptoki provides the following functions for session management:

♦ C OpenSession

```
CK_DEFINE_FUNCTION(CK_RV, C_OpenSession)(
   CK_SLOT_ID slotID,
   CK_FLAGS flags,
   CK_VOID_PTR pApplication,
   CK_NOTIFY Notify,
   CK_SESSION_HANDLE_PTR phSession
);
```

C_OpenSession opens a session between an application and a token in a particular slot. *slotID* is the slot's ID; *flags* indicates the type of session; *pApplication* is an application-defined pointer to be passed to the notification callback; *Notify* is the address of the notification callback function (see Section 11.17); *phSession* points to the location that receives the handle for the new session.

When opening a session with **C_OpenSession**, the *flags* parameter consists of the logical OR of zero or more bit flags defined in the **CK_SESSION_INFO** data type. For legacy reasons, the **CKF_SERIAL_SESSION** bit must always be set; if a call to **C_OpenSession** does not have this bit set, the call should return unsuccessfully with the error code CKR PARALLEL NOT SUPPORTED.

<u>119. FUNCTIONS</u>

There may be a limit on the number of concurrent sessions an application may have with the token, which may depend on whether the session is "read-only" or "read/write". An attempt to open a session which does not succeed because there are too many existing sessions of some type should return CKR_SESSION_COUNT.

If the token is write-protected (as indicated in the **CK_TOKEN_INFO** structure), then only read-only sessions may be opened with it.

If the application calling **C_OpenSession** already has a R/W SO session open with the token, then any attempt to open a R/O session with the token fails with error code CKR_SESSION_READ_WRITE_SO_EXISTS (see Section 6.6.7).

The *Notify* callback function is used by Cryptoki to notify the application of certain events. If the application does not wish to support callbacks, it should pass a value of NULL_PTR as the *Notify* parameter. See Section 11.17 for more information about application callbacks.

Return values: CKR_CRYPTOKI_NOT_INITIALIZED, CKR_DEVICE_ERROR, CKR_DEVICE_MEMORY, CKR_DEVICE_REMOVED, CKR_FUNCTION_FAILED, CKR_GENERAL_ERROR, CKR_HOST_MEMORY, CKR_OK, CKR_SESSION_COUNT, CKR_SESSION_PARALLEL_NOT_SUPPORTED, CKR_SESSION_READ_WRITE_SO_EXISTS, CKR_SLOT_ID_INVALID, CKR_TOKEN_NOT_PRESENT, CKR_TOKEN_NOT_RECOGNIZED, CKR_TOKEN_WRITE_PROTECTED, CKR_ARGUMENTS_BAD.

Example: see C CloseSession.

♦ C CloseSession

```
CK_DEFINE_FUNCTION(CK_RV, C_CloseSession)(
   CK_SESSION_HANDLE hSession
);
```

C_CloseSession closes a session between an application and a token. *hSession* is the session's handle.

When a session is closed, all session objects created by the session are destroyed automatically, even if the application has other sessions "using" the objects (see Sections 6.6.5-6.6.7 for more details).

If this function is successful and it closes the last session between the application and the token, the login state of the token for the application returns to public sessions. Any new sessions to the token opened by the application will be either R/O Public or R/W Public sessions.

Depending on the token, when the last open session any application has with the token is closed, the token may be "ejected" from its reader (if this capability exists).

Despite the fact this **C_CloseSession** is supposed to close a session, the return value CKR_SESSION_CLOSED is an *error* return. It actually indicates the (probably somewhat unlikely) event that while this function call was executing, another call was made to **C_CloseSession** to close this particular session, and that call finished executing first. Such uses of sessions are a bad idea, and Cryptoki makes little promise of what will occur in general if an application indulges in this sort of behavior.

Return values: CKR_CRYPTOKI_NOT_INITIALIZED, CKR_DEVICE_ERROR, CKR_DEVICE_MEMORY, CKR_DEVICE_REMOVED, CKR_FUNCTION_FAILED, CKR_GENERAL_ERROR, CKR_HOST_MEMORY, CKR_OK, CKR_SESSION_CLOSED, CKR_SESSION_HANDLE_INVALID.

Example:

♦ C_CloseAllSessions

```
CK_DEFINE_FUNCTION(CK_RV, C_CloseAllSessions)(
    CK_SLOT_ID slotID
);
```

C_CloseAllSessions closes all sessions an application has with a token. *slotID* specifies the token's slot.

When a session is closed, all session objects created by the session are destroyed automatically.

After successful execution of this function, the login state of the token for the application returns to public sessions. Any new sessions to the token opened by the application will be either R/O Public or R/W Public sessions.

Depending on the token, when the last open session any application has with the token is closed, the token may be "ejected" from its reader (if this capability exists).

Return values: CKR_CRYPTOKI_NOT_INITIALIZED, CKR_DEVICE_ERROR, CKR_DEVICE_MEMORY, CKR_DEVICE_REMOVED, CKR_FUNCTION_FAILED, CKR_GENERAL_ERROR, CKR_HOST_MEMORY, CKR_OK, CKR_SLOT_ID_INVALID, CKR_TOKEN_NOT_PRESENT.

Example:

```
CK_SLOT_ID slotID;
CK_RV rv;
.
.
rv = C CloseAllSessions(slotID);
```

♦ C GetSessionInfo

```
CK_DEFINE_FUNCTION(CK_RV, C_GetSessionInfo)(
    CK_SESSION_HANDLE hSession,
    CK_SESSION_INFO_PTR pInfo
);
```

C_GetSessionInfo obtains information about a session. *hSession* is the session's handle; *pInfo* points to the location that receives the session information.

Return values: CKR_CRYPTOKI_NOT_INITIALIZED, CKR_DEVICE_ERROR, CKR_DEVICE_MEMORY, CKR_DEVICE_REMOVED, CKR_FUNCTION_FAILED, CKR_GENERAL_ERROR, CKR_HOST_MEMORY, CKR_OK, CKR_SESSION_CLOSED, CKR_SESSION_HANDLE_INVALID, CKR_ARGUMENTS_BAD.

```
CK_SESSION_HANDLE hSession;
CK_SESSION_INFO info;
CK_RV rv;

.
.
rv = C_GetSessionInfo(hSession, &info);
if (rv == CKR_OK) {
  if (info.state == CKS_RW_USER_FUNCTIONS) {
    .
  }
  .
}
.
}
```

♦ C_GetOperationState

```
CK_DEFINE_FUNCTION(CK_RV, C_GetOperationState)(
   CK_SESSION_HANDLE hSession,
   CK_BYTE_PTR pOperationState,
   CK_ULONG_PTR pulOperationStateLen
);
```

C_GetOperationState obtains a copy of the cryptographic operations state of a session, encoded as a string of bytes. *hSession* is the session's handle; *pOperationState* points to the location that receives the state; *pulOperationStateLen* points to the location that receives the length in bytes of the state.

Although the saved state output by **C_GetOperationState** is not really produced by a "cryptographic mechanism", **C_GetOperationState** nonetheless uses the convention described in Section 11.2 on producing output.

Precisely what the "cryptographic operations state" this function saves is varies from token to token; however, this state is what is provided as input to **C_SetOperationState** to restore the cryptographic activities of a session.

Consider a session which is performing a message digest operation using SHA-1 (*i.e.*, the session is using the CKM_SHA_1 mechanism). Suppose that the message digest operation was initialized properly, and that precisely 80 bytes of data have been supplied so far as input to SHA-1. The application now wants to "save the state" of this digest operation, so that it can continue it later. In this particular case, since SHA-1 processes 512 bits (64 bytes) of input at a time, the cryptographic operations state of the session most likely consists of three distinct parts: the state of SHA-1's 160-bit internal chaining variable; the 16 bytes of unprocessed input data; and some administrative data indicating that this saved state comes from a session which was performing SHA-1 hashing. Taken together, these three pieces of information suffice to continue the current hashing operation at a later time.

Consider next a session which is performing an encryption operation with DES (a block cipher with a block size of 64 bits) in CBC (cipher-block chaining) mode (*i.e.*, the session is using the **CKM_DES_CBC** mechanism). Suppose that precisely 22 bytes of data (in addition to an IV for the CBC mode) have been supplied so far as input to DES, which means that the first two 8-byte blocks of ciphertext have already been produced and output. In this case, the cryptographic operations state of the session most likely consists of three or four distinct parts: the second 8-byte block of ciphertext (this will be used for cipher-block chaining to produce the next block of ciphertext); the 6 bytes of data still awaiting encryption; some administrative data indicating that this saved state comes from a session which was performing DES encryption in CBC mode; and possibly the DES key being used for encryption (see **C_SetOperationState** for more information on whether or not the key is present in the saved state).

If a session is performing two cryptographic operations simultaneously (see Section 11.13), then the cryptographic operations state of the session will contain all the necessary information to restore both operations.

An attempt to save the cryptographic operations state of a session which does not currently have some active savable cryptographic operation(s) (encryption, decryption, digesting, signing without message recovery, verification without message recovery, or some legal combination of two of these) should fail with the error CKR OPERATION NOT INITIALIZED.

An attempt to save the cryptographic operations state of a session which is performing an appropriate cryptographic operation (or two), but which cannot be satisfied for any of various reasons (certain necessary state information and/or key information can't leave the token, for example) should fail with the error CKR_STATE_UNSAVEABLE.

```
Return values: CKR_BUFFER_TOO_SMALL,
CKR_CRYPTOKI_NOT_INITIALIZED, CKR_DEVICE_ERROR,
CKR_DEVICE_MEMORY, CKR_DEVICE_REMOVED, CKR_FUNCTION_FAILED,
CKR_GENERAL_ERROR, CKR_HOST_MEMORY, CKR_OK,
CKR_OPERATION_NOT_INITIALIZED, CKR_SESSION_CLOSED,
CKR_SESSION_HANDLE_INVALID, CKR_STATE_UNSAVEABLE,
CKR_ARGUMENTS_BAD.
```

Example: see C SetOperationState.

♦ C_SetOperationState

```
CK_DEFINE_FUNCTION(CK_RV, C_SetOperationState)(
    CK_SESSION_HANDLE hSession,
    CK_BYTE_PTR pOperationState,
    CK_ULONG ulOperationStateLen,
    CK_OBJECT_HANDLE hEncryptionKey,
    CK_OBJECT_HANDLE hAuthenticationKey
);
```

C_SetOperationState restores the cryptographic operations state of a session from a string of bytes obtained with **C_GetOperationState**. *hSession* is the session's handle; *pOperationState* points to the location holding the saved state; *ulOperationStateLen* holds the length of the saved state; *hEncryptionKey* holds a handle to the key which will be used for an ongoing encryption or decryption operation in the restored session (or 0 if no encryption or decryption key is needed, either because no such operation is ongoing in the stored session or because all the necessary key information is present in the saved state); *hAuthenticationKey* holds a handle to the key which will be used for an ongoing signature, MACing, or verification operation in the restored session (or 0 if no such key is needed, either because no such operation is ongoing in the stored session or because all the necessary key information is present in the saved state).

The state need not have been obtained from the same session (the "source session") as it is being restored to (the "destination session"). However, the source session and destination session should have a common session state (e.g., CKS_RW_USER_FUNCTIONS), and should be with a common token. There is also no guarantee that cryptographic operations state may be carried across logins, or across different Cryptoki implementations.

If **C_SetOperationState** is supplied with alleged saved cryptographic operations state which it can determine is not valid saved state (or is cryptographic operations state from a session with a different session state, or is cryptographic operations state from a different token), it fails with the error CKR_SAVED_STATE_INVALID.

Saved state obtained from calls to **C_GetOperationState** may or may not contain information about keys in use for ongoing cryptographic operations. If a saved cryptographic operations state has an ongoing encryption or decryption operation, and the key in use for the operation is not saved in the state, then it must be supplied to **C_SetOperationState** in the *hEncryptionKey* argument. If it is not, then **C_SetOperationState** will fail and return the error CKR_KEY_NEEDED. If the key in use for the operation *is* saved in the state, then it *can* be supplied in the *hEncryptionKey* argument, but this is not required.

Similarly, if a saved cryptographic operations state has an ongoing signature, MACing, or verification operation, and the key in use for the operation is not saved in the state, then it must be supplied to **C_SetOperationState** in the *hAuthenticationKey* argument. If it is not, then **C_SetOperationState** will fail with the error CKR_KEY_NEEDED. If the key in use for the operation *is* saved in the state, then it *can* be supplied in the *hAuthenticationKey* argument, but this is not required.

If an *irrelevant* key is supplied to **C_SetOperationState** call (*e.g.*, a nonzero key handle is submitted in the *hEncryptionKey* argument, but the saved cryptographic operations state supplied does not have an ongoing encryption or decryption operation, then **C_SetOperationState** fails with the error CKR_KEY_NOT_NEEDED.

If a key is supplied as an argument to **C_SetOperationState**, and **C_SetOperationState** can somehow detect that this key was not the key being used in the source session for the supplied cryptographic operations state (it may be able to detect this if the key or a hash of the key is present in the saved state, for example), then **C_SetOperationState** fails with the error CKR KEY CHANGED.

An application can look at the CKF_RESTORE_KEY_NOT_NEEDED flag in the flags field of the CK_TOKEN_INFO field for a token to determine whether or not it needs to supply key handles to C_SetOperationState calls. If this flag is TRUE, then a call to C_SetOperationState never needs a key handle to be supplied to it. If this flag is FALSE, then at least some of the time, C_SetOperationState requires a key handle, and so the application should probably always pass in any relevant key handles when restoring cryptographic operations state to a session.

C_SetOperationState can successfully restore cryptographic operations state to a session even if that session has active cryptographic or object search operations when **C SetOperationState** is called (the ongoing operations are abruptly cancelled).

Return values: CKR_CRYPTOKI_NOT_INITIALIZED, CKR_DEVICE_ERROR, CKR_DEVICE_MEMORY, CKR_DEVICE_REMOVED, CKR_FUNCTION_FAILED, CKR_GENERAL_ERROR, CKR_HOST_MEMORY, CKR_KEY_CHANGED, CKR_KEY_NEEDED, CKR_KEY_NOT_NEEDED, CKR_OK, CKR_SAVED_STATE_INVALID, CKR_SESSION_CLOSED, CKR_SESSION_HANDLE INVALID, CKR_ARGUMENTS_BAD.

```
CK SESSION HANDLE hSession;
CK MECHANISM digestMechanism;
CK ULONG ulStateLen;
CK BYTE data1[] = \{0x01, 0x03, 0x05, 0x07\};
CK_BYTE data2[] = \{0x02, 0x04, 0x08\};
CK_BYTE data3[] = \{0x10, 0x0F, 0x0E, 0x0D, 0x0C\};
CK BYTE pDigest[20];
CK_ULONG ulDigestLen;
CK_RV rv;
/* Initialize hash operation */
rv = C DigestInit(hSession, &digestMechanism);
assert(rv == CKR_OK);
/* Start hashing */
rv = C DigestUpdate(hSession, data1, sizeof(data1));
assert(rv == CKR_OK);
/* Find out how big the state might be */
rv = C_GetOperationState(hSession, NULL_PTR,
        &ulStateLen);
assert(rv == CKR OK);
/* Allocate some memory and then get the state */
pState = (CK BYTE PTR) malloc(ulStateLen);
rv = C_GetOperationState(hSession, pState, &ulStateLen);
/* Continue hashing */
rv = C_DigestUpdate(hSession, data2, sizeof(data2));
assert(rv == CKR_OK);
/* Restore state. No key handles needed */
rv = C_SetOperationState(hSession, pState, ulStateLen, 0,
        0);
```

♦ C Login

```
CK_DEFINE_FUNCTION(CK_RV, C_Login)(
   CK_SESSION_HANDLE hSession,
   CK_USER_TYPE userType,
   CK_UTF8CHAR_PTR pPin,
   CK_ULONG ulPinLen
);
```

C_Login logs a user into a token. *hSession* is a session handle; *userType* is the user type; *pPin* points to the user's PIN; *ulPinLen* is the length of the PIN. This standard allows PIN values to contain any valid UTF8 character, but the token may impose subset restrictions.

When the user type is either CKU_SO or CKU_USER, if the call succeeds, each of the application's sessions will enter either the "R/W SO Functions" state, the "R/W User Functions" state, or the "R/O User Functions" state. If the user type is CKU_CONTEXT_SPECIFIC, the behavior of C_Login depends on the context in which it is called. Improper use of this user type will result in a return value CKR_OPERATION_NOT_INITIALIZED_Depending on the user type, if the call succeeds, each of the application's sessions will enter either the "R/W SO Functions" state, the "R/W User Functions" state, or the "R/O User Functions" state.

If the token has a "protected authentication path", as indicated by the CKF_PROTECTED_AUTHENTICATION_PATH flag in its CK_TOKEN_INFO being set, then that means that there is some way for a user to be authenticated to the token without having the application send a PIN through the Cryptoki library. One such possibility is that the user enters a PIN on a PINpad on the token itself, or on the slot device. Or the user might not even use a PIN—authentication could be achieved by some fingerprint-reading device, for example. To log into a token with a protected authentication path, the *pPin* parameter to C_Login should be NULL_PTR. When C_Login returns, whatever authentication method supported by the token will have been performed; a return value of CKR OK means that the user was successfully

authenticated, and a return value of CKR_PIN_INCORRECT means that the user was denied access.

If there are any active cryptographic or object finding operations in an application's session, and then **C_Login** is successfully executed by that application, it may or may not be the case that those operations are still active. Therefore, before logging in, any active operations should be finished.

If the application calling **C_Login** has a R/O session open with the token, then it will be unable to log the SO into a session (see Section 6.6.7). An attempt to do this will result in the error code CKR SESSION READ ONLY EXISTS.

C_Login may be called repeatedly, without intervening C_Logout calls, if (and only if) a key with the CKA_ALWAYS_AUTHENTICATE attribute set to TRUE exists, and the user needs to do cryptographic operation on this key. See further Section 10.9.

Return values: CKR_ARGUMENTS_BAD, CKR_CRYPTOKI_NOT_INITIALIZED, CKR_DEVICE_ERROR, CKR_DEVICE_MEMORY, CKR_DEVICE_REMOVED, CKR_FUNCTION_CANCELED, CKR_FUNCTION_FAILED, CKR_GENERAL_ERROR, CKR_HOST_MEMORY, CKR_OK, CKR_OPERATION_NOT_INITIALIZED, CKR_PIN_INCORRECT, CKR_PIN_LOCKED, CKR_SESSION_CLOSED, CKR_SESSION_HANDLE_INVALID, CKR_SESSION_READ_ONLY_EXISTS, CKR_USER_ALREADY_LOGGED_IN, CKR_USER_ANOTHER_ALREADY_LOGGED_IN, CKR_USER_PIN_NOT_INITIALIZED, CKR_USER_TOO_MANY_TYPES, CKR_USER_TYPE_INVALID.

Example: see C Logout.

♦ C Logout

```
CK_DEFINE_FUNCTION(CK_RV, C_Logout)(
   CK_SESSION_HANDLE hSession
);
```

C Logout logs a user out from a token. hSession is the session's handle.

Depending on the current user type, if the call succeeds, each of the application's sessions will enter either the "R/W Public Session" state or the "R/O Public Session" state.

When **C_Logout** successfully executes, any of the application's handles to private objects become invalid (even if a user is later logged back into the token, those handles remain invalid). In addition, all private session objects from sessions belonging to the application are destroyed.

If there are any active cryptographic or object-finding operations in an application's session, and then **C_Logout** is successfully executed by that application, it may or may not be the case that those operations are still active. Therefore, before logging out, any active operations should be finished.

Return values: CKR_CRYPTOKI_NOT_INITIALIZED, CKR_DEVICE_ERROR, CKR_DEVICE_MEMORY, CKR_DEVICE_REMOVED, CKR_FUNCTION_FAILED, CKR_GENERAL_ERROR, CKR_HOST_MEMORY, CKR_OK, CKR_SESSION_CLOSED, CKR_SESSION_HANDLE_INVALID, CKR_USER_NOT_LOGGED_IN.

11.7 Object management functions

Cryptoki provides the following functions for managing objects. Additional functions provided specifically for managing key objects are described in Section 11.14.

♦ C CreateObject

```
CK_DEFINE_FUNCTION(CK_RV, C_CreateObject)(
   CK_SESSION_HANDLE hSession,
   CK_ATTRIBUTE_PTR pTemplate,
   CK_ULONG ulCount,
   CK_OBJECT_HANDLE_PTR phObject
);
```

C_CreateObject creates a new object. *hSession* is the session's handle; *pTemplate* points to the object's template; *ulCount* is the number of attributes in the template; *phObject* points to the location that receives the new object's handle.

If a call to **C_CreateObject** cannot support the precise template supplied to it, it will fail and return without creating any object.

If C_CreateObject is used to create a key object, the key object will have its CKA_LOCAL attribute set to FALSE. If that key object is a secret or private key then the new key will have the CKA_ALWAYS_SENSITIVE attribute set to FALSE, and the CKA_NEVER_EXTRACTABLE attribute set to FALSE.

Only session objects can be created during a read-only session. Only public objects can be created unless the normal user is logged in.

```
Return values: CKR_ARGUMENTS_BAD, CKR_ATTRIBUTE_READ_ONLY, CKR_ATTRIBUTE_TYPE_INVALID, CKR_ATTRIBUTE_VALUE_INVALID, CKR_CRYPTOKI_NOT_INITIALIZED, CKR_DEVICE_ERROR, CKR_DEVICE_MEMORY, CKR_DEVICE_REMOVED, CKR_DOMAIN_PARAMS_INVALID, CKR_FUNCTION_FAILED, CKR_GENERAL_ERROR, CKR_HOST_MEMORY, CKR_OK, CKR_PIN_EXPIRED, CKR_SESSION_CLOSED, CKR_SESSION_HANDLE_INVALID, CKR_SESSION_READ_ONLY, CKR_TEMPLATE_INCOMPLETE, CKR_TEMPLATE_INCOMSISTENT, CKR_TOKEN_WRITE_PROTECTED, CKR_USER_NOT_LOGGED_IN.
```

```
CK_SESSION_HANDLE hSession;
CK_OBJECT_HANDLE
  hData,
  hCertificate,
  hKey;
CK_OBJECT_CLASS
```

```
dataClass = CKO DATA,
  certificateClass = CKO CERTIFICATE,
  keyClass = CKO_PUBLIC_KEY;
CK_KEY_TYPE keyType = CKK_RSA;
CK_CHAR application[] = {"My Application"};
CK_BYTE dataValue[] = {...};
CK_BYTE subject[] = {...};
CK_BYTE id[] = {...};
CK_BYTE certificateValue[] = {...};
CK_BYTE modulus[] = {...};
CK_BYTE exponent[] = {...};
CK_BYTE true = TRUE;
CK_ATTRIBUTE dataTemplate[] = {
  {CKA_CLASS, &dataClass, sizeof(dataClass)},
  {CKA_TOKEN, &true, sizeof(true)},
  {CKA APPLICATION, application, sizeof(application)},
  {CKA_VALUE, dataValue, sizeof(dataValue)}
};
CK_ATTRIBUTE certificateTemplate[] = {
  {CKA_CLASS, &certificateClass,
        sizeof(certificateClass)},
  {CKA_TOKEN, &true, sizeof(true)},
  {CKA_SUBJECT, subject, sizeof(subject)},
  {CKA_ID, id, sizeof(id)},
  {CKA_VALUE, certificateValue, sizeof(certificateValue)}
CK ATTRIBUTE keyTemplate[] = {
  {CKA_CLASS, &keyClass, sizeof(keyClass)},
  {CKA_KEY_TYPE, &keyType, sizeof(keyType)},
  {CKA_WRAP, &true, sizeof(true)},
  {CKA_MODULUS, modulus, sizeof(modulus)},
  {CKA_PUBLIC_EXPONENT, exponent, sizeof(exponent)}
};
CK_RV rv;
/* Create a data object */
rv = C_CreateObject(hSession, &dataTemplate, 4, &hData);
if (rv == CKR_OK) {
/* Create a certificate object */
rv = C_CreateObject(
 hSession, &certificateTemplate, 5, &hCertificate);
if (rv == CKR OK) {
```

```
/* Create an RSA public key object */
rv = C_CreateObject(hSession, &keyTemplate, 5, &hKey);
if (rv == CKR_OK) {
    .
}
```

♦ C CopyObject

```
CK_DEFINE_FUNCTION(CK_RV, C_CopyObject)(
    CK_SESSION_HANDLE hSession,
    CK_OBJECT_HANDLE hObject,
    CK_ATTRIBUTE_PTR pTemplate,
    CK_ULONG ulCount,
    CK_OBJECT_HANDLE_PTR phNewObject
);
```

C_CopyObject copies an object, creating a new object for the copy. *hSession* is the session's handle; *hObject* is the object's handle; *pTemplate* points to the template for the new object; *ulCount* is the number of attributes in the template; *phNewObject* points to the location that receives the handle for the copy of the object.

The template may specify new values for any attributes of the object that can ordinarily be modified (e.g., in the course of copying a secret key, a key's CKA_EXTRACTABLE attribute may be changed from TRUE to FALSE, but not the other way around. If this change is made, the new key's CKA_NEVER_EXTRACTABLE attribute will have the value FALSE. Similarly, the template may specify that the new key's CKA_SENSITIVE attribute be TRUE; the new key will have the same value for its CKA_ALWAYS_SENSITIVE attribute as the original key). It may also specify new values of the CKA_TOKEN and CKA_PRIVATE attributes (e.g., to copy a session object to a token object). If the template specifies a value of an attribute which is incompatible with other existing attributes of the object, the call fails with the return code CKR_TEMPLATE_INCONSISTENT.

If a call to **C_CopyObject** cannot support the precise template supplied to it, it will fail and return without creating any object.

Only session objects can be created during a read-only session. Only public objects can be created unless the normal user is logged in.

```
Return values: CKR_ARGUMENTS_BAD, CKR_ATTRIBUTE_READ_ONLY, CKR_ATTRIBUTE_TYPE_INVALID, CKR_ATTRIBUTE_VALUE_INVALID, CKR_CRYPTOKI_NOT_INITIALIZED, CKR_DEVICE_ERROR, CKR_DEVICE_MEMORY, CKR_DEVICE_REMOVED, CKR_FUNCTION_FAILED, CKR_GENERAL_ERROR, CKR_HOST_MEMORY, CKR_OBJECT_HANDLE_INVALID, CKR_OK, CKR_PIN_EXPIRED,
```

CKR_SESSION_CLOSED, CKR_SESSION_HANDLE_INVALID, CKR_SESSION_READ_ONLY, CKR_TEMPLATE_INCONSISTENT, CKR_TOKEN_WRITE_PROTECTED, CKR_USER_NOT_LOGGED_IN.

Example:

```
CK_SESSION_HANDLE hSession;
CK_OBJECT_HANDLE hKey, hNewKey;
CK OBJECT CLASS keyClass = CKO SECRET KEY;
CK_KEY_TYPE keyType = CKK_DES;
CK_BYTE id[] = {...};
CK_BYTE keyValue[] = {...};
CK_BYTE false = FALSE;
CK BYTE true = TRUE;
CK ATTRIBUTE keyTemplate[] = {
  {CKA_CLASS, &keyClass, sizeof(keyClass)},
  {CKA KEY TYPE, &keyType, sizeof(keyType)},
  {CKA_TOKEN, &false, sizeof(false)},
  {CKA_ID, id, sizeof(id)},
  {CKA VALUE, keyValue, sizeof(keyValue)}
};
CK_ATTRIBUTE copyTemplate[] = {
  {CKA_TOKEN, &true, sizeof(true)}
CK_RV rv;
/* Create a DES secret key session object */
rv = C_CreateObject(hSession, &keyTemplate, 5, &hKey);
if (rv == CKR_OK) {
  /* Create a copy which is a token object */
  rv = C_CopyObject(hSession, hKey, &copyTemplate, 1,
        &hNewKey);
}
```

♦ C_DestroyObject

```
CK_DEFINE_FUNCTION(CK_RV, C_DestroyObject)(
   CK_SESSION_HANDLE hSession,
   CK_OBJECT_HANDLE hObject
);
```

C_DestroyObject destroys an object. *hSession* is the session's handle; and *hObject* is the object's handle.

Only session objects can be destroyed during a read-only session. Only public objects can be destroyed unless the normal user is logged in.

Return values: CKR_CRYPTOKI_NOT_INITIALIZED, CKR_DEVICE_ERROR, CKR_DEVICE_MEMORY, CKR_DEVICE_REMOVED, CKR_FUNCTION_FAILED, CKR_GENERAL_ERROR, CKR_HOST_MEMORY, CKR_OBJECT_HANDLE_INVALID, CKR_OK, CKR_PIN_EXPIRED, CKR_SESSION_CLOSED, CKR_SESSION_HANDLE_INVALID, CKR_SESSION_READ_ONLY, CKR_TOKEN_WRITE_PROTECTED.

Example: see C GetObjectSize.

♦ C GetObjectSize

```
CK_DEFINE_FUNCTION(CK_RV, C_GetObjectSize)(
   CK_SESSION_HANDLE hSession,
   CK_OBJECT_HANDLE hObject,
   CK_ULONG_PTR pulSize
);
```

C_GetObjectSize gets the size of an object in bytes. *hSession* is the session's handle; *hObject* is the object's handle; *pulSize* points to the location that receives the size in bytes of the object.

Cryptoki does not specify what the precise meaning of an object's size is. Intuitively, it is some measure of how much token memory the object takes up. If an application deletes (say) a private object of size S, it might be reasonable to assume that the *ulFreePrivateMemory* field of the token's **CK_TOKEN_INFO** structure increases by approximately S.

Return values: CKR_ARGUMENTS_BAD, CKR_CRYPTOKI_NOT_INITIALIZED, CKR_DEVICE_ERROR, CKR_DEVICE_MEMORY, CKR_DEVICE_REMOVED, CKR_FUNCTION_FAILED, CKR_GENERAL_ERROR, CKR_HOST_MEMORY, CKR_INFORMATION_SENSITIVE, CKR_OBJECT_HANDLE_INVALID, CKR_OK, CKR_SESSION_CLOSED, CKR_SESSION_HANDLE_INVALID.

```
CK_ULONG ulsize;
CK_RV rv;

.
.
rv = C_CreateObject(hSession, &template, 4, &hObject);
if (rv == CKR_OK) {
  rv = C_GetObjectSize(hSession, hObject, &ulSize);
  if (rv != CKR_INFORMATION_SENSITIVE) {
    .
    .
}

rv = C_DestroyObject(hSession, hObject);
    .
.
}
```

♦ C GetAttributeValue

```
CK_DEFINE_FUNCTION(CK_RV, C_GetAttributeValue)(
   CK_SESSION_HANDLE hSession,
   CK_OBJECT_HANDLE hObject,
   CK_ATTRIBUTE_PTR pTemplate,
   CK_ULONG ulCount
);
```

C_GetAttributeValue obtains the value of one or more attributes of an object. *hSession* is the session's handle; *hObject* is the object's handle; *pTemplate* points to a template that specifies which attribute values are to be obtained, and receives the attribute values; *ulCount* is the number of attributes in the template.

For each (type, pValue, ulValueLen) triple in the template, C_GetAttributeValue performs the following algorithm:

- 1. If the specified attribute (*i.e.*, the attribute specified by the *type* field) for the object cannot be revealed because the object is sensitive or unextractable, then the *ulValueLen* field in that triple is modified to hold the value -1 (*i.e.*, when it is cast to a CK_LONG, it holds -1).
- 2. Otherwise, if the specified attribute for the object is invalid (the object does not possess such an attribute), then the *ulValueLen* field in that triple is modified to hold the value -1.
- 3. Otherwise, if the *pValue* field has the value NULL_PTR, then the *ulValueLen* field is modified to hold the exact length of the specified attribute for the object.
- 4. Otherwise, if the length specified in *ulValueLen* is large enough to hold the value of the specified attribute for the object, then that attribute is copied into the buffer

located at *pValue*, and the *ulValueLen* field is modified to hold the exact length of the attribute.

5. Otherwise, the *ulValueLen* field is modified to hold the value -1.

If case 1 applies to any of the requested attributes, then the call should return the value CKR_ATTRIBUTE_SENSITIVE. If case 2 applies to any of the requested attributes, then the call should return the value CKR_ATTRIBUTE_TYPE_INVALID. If case 5 applies to any of the requested attributes, then the call should return the value CKR_BUFFER_TOO_SMALL. As usual, if more than one of these error codes is applicable, Cryptoki may return any of them. Only if none of them applies to any of the requested attributes will CKR_OK be returned.

In the special case of an attribute whose value is an array of attributes, for example CKA WRAP TEMPLATE, where it is passed in with pValue not NULL, then if the pValue of elements within the array is NULL PTR then the ulValueLen of elements within the array will be set to the required length. If the pValue of elements within the array is not NULL PTR, then the ulValueLen element of attributes within the array must reflect the space that the corresponding pValue points to, and pValue is filled in if there is sufficient room. Therefore it is important to initialize the contents of a buffer before calling C GetAttributeValue to get such an array value. If any ulValueLen within the array isn't large enough, it will be set to -1 and the function will return CKR BUFFER TOO SMALL, as it does if an attribute in the pTemplate argument has ulValueLen too small. Note that any attribute whose value is an array of attributes is identifiable by virtue of the attribute type having the CKF ARRAY ATTRIBUTE bit set.

Note that the error codes CKR_ATTRIBUTE_SENSITIVE, CKR_ATTRIBUTE_TYPE_INVALID, and CKR_BUFFER_TOO_SMALL do not denote true errors for C_GetAttributeValue. If a call to C_GetAttributeValue returns any of these three values, then the call must nonetheless have processed *every* attribute in the template supplied to C_GetAttributeValue. Each attribute in the template whose value *can be* returned by the call to C_GetAttributeValue *will be* returned by the call to C_GetAttributeValue.

Return values: CKR_ARGUMENTS_BAD, CKR_ATTRIBUTE_SENSITIVE, CKR_ATTRIBUTE_TYPE_INVALID, CKR_BUFFER_TOO_SMALL, CKR_CRYPTOKI_NOT_INITIALIZED, CKR_DEVICE_ERROR, CKR_DEVICE_MEMORY, CKR_DEVICE_REMOVED, CKR_FUNCTION_FAILED, CKR_GENERAL_ERROR, CKR_HOST_MEMORY, CKR_OBJECT_HANDLE_INVALID, CKR_OK, CKR_SESSION_CLOSED, CKR_SESSION_HANDLE_INVALID.

Example:

CK_SESSION_HANDLE hSession; CK_OBJECT_HANDLE hObject;

```
CK BYTE PTR pModulus, pExponent;
CK_ATTRIBUTE template[] = {
  {CKA_MODULUS, NULL_PTR, 0},
  {CKA_PUBLIC_EXPONENT, NULL_PTR, 0}
};
CK_RV rv;
rv = C_GetAttributeValue(hSession, hObject, &template,
        2);
if (rv == CKR_OK) {
  pModulus = (CK_BYTE_PTR)
        malloc(template[0].ulValueLen);
  template[0].pValue = pModulus;
  /* template[0].ulValueLen was set by
        C GetAttributeValue */
  pExponent = (CK_BYTE_PTR)
        malloc(template[1].ulValueLen);
  template[1].pValue = pExponent;
  /* template[1].ulValueLen was set by
        C GetAttributeValue */
  rv = C_GetAttributeValue(hSession, hObject, &template,
        2);
  if (rv == CKR OK) {
  free(pModulus);
  free(pExponent);
```

♦ C SetAttributeValue

```
CK_DEFINE_FUNCTION(CK_RV, C_SetAttributeValue)(
   CK_SESSION_HANDLE hSession,
   CK_OBJECT_HANDLE hObject,
   CK_ATTRIBUTE_PTR pTemplate,
   CK_ULONG ulCount
);
```

C_SetAttributeValue modifies the value of one or more attributes of an object. *hSession* is the session's handle; *hObject* is the object's handle; *pTemplate* points to a template that specifies which attribute values are to be modified and their new values; *ulCount* is the number of attributes in the template.

Only session objects can be modified during a read-only session.

The template may specify new values for any attributes of the object that can be modified. If the template specifies a value of an attribute which is incompatible with other existing attributes of the object, the call fails with the return code CKR TEMPLATE INCONSISTENT.

Not all attributes can be modified; see Section 9.7 for more details.

Return values: CKR_ARGUMENTS_BAD, CKR_ATTRIBUTE_READ_ONLY, CKR_ATTRIBUTE_TYPE_INVALID, CKR_ATTRIBUTE_VALUE_INVALID, CKR_CRYPTOKI_NOT_INITIALIZED, CKR_DEVICE_ERROR, CKR_DEVICE_MEMORY, CKR_DEVICE_REMOVED, CKR_FUNCTION_FAILED, CKR_GENERAL_ERROR, CKR_HOST_MEMORY, CKR_OBJECT_HANDLE_INVALID, CKR_OK, CKR_SESSION_CLOSED, CKR_SESSION_HANDLE_INVALID, CKR_SESSION_READ_ONLY, CKR_TEMPLATE_INCONSISTENT, CKR_TOKEN_WRITE_PROTECTED, CKR_USER_NOT_LOGGED_IN.

Example:

♦ C FindObjectsInit

```
CK_DEFINE_FUNCTION(CK_RV, C_FindObjectsInit)(
   CK_SESSION_HANDLE hSession,
   CK_ATTRIBUTE_PTR pTemplate,
   CK_ULONG ulCount
);
```

C_FindObjectsInit initializes a search for token and session objects that match a template. *hSession* is the session's handle; *pTemplate* points to a search template that specifies the attribute values to match; *ulCount* is the number of attributes in the search template. The matching criterion is an exact byte-for-byte match with all attributes in the template. To find all objects, set *ulCount* to 0.

After calling **C_FindObjectsInit**, the application may call **C_FindObjects** one or more times to obtain handles for objects matching the template, and then eventually call **C_FindObjectsFinal** to finish the active search operation. At most one search operation may be active at a given time in a given session.

The object search operation will only find objects that the session can view. For example, an object search in an "R/W Public Session" will not find any private objects (even if one of the attributes in the search template specifies that the search is for private objects).

If a search operation is active, and objects are created or destroyed which fit the search template for the active search operation, then those objects may or may not be found by the search operation. Note that this means that, under these circumstances, the search operation may return invalid object handles.

Even though **C_FindObjectsInit** can return the values CKR_ATTRIBUTE_TYPE_INVALID and CKR_ATTRIBUTE_VALUE_INVALID, it is not required to. For example, if it is given a search template with nonexistent attributes in it, it can return CKR_ATTRIBUTE_TYPE_INVALID, or it can initialize a search operation which will match no objects and return CKR_OK.

Return values: CKR_ARGUMENTS_BAD, CKR_ATTRIBUTE_TYPE_INVALID, CKR_ATTRIBUTE_VALUE_INVALID, CKR_CRYPTOKI_NOT_INITIALIZED, CKR_DEVICE_ERROR, CKR_DEVICE_MEMORY, CKR_DEVICE_REMOVED, CKR_FUNCTION_FAILED, CKR_GENERAL_ERROR, CKR_HOST_MEMORY, CKR_OK, CKR_OPERATION_ACTIVE, CKR_PIN_EXPIRED, CKR_SESSION_CLOSED, CKR_SESSION_HANDLE_INVALID.

Example: see C FindObjectsFinal.

♦ C FindObjects

```
CK_DEFINE_FUNCTION(CK_RV, C_FindObjects)(
   CK_SESSION_HANDLE hSession,
   CK_OBJECT_HANDLE_PTR phObject,
   CK_ULONG ulMaxObjectCount,
   CK_ULONG_PTR pulObjectCount
);
```

C_FindObjects continues a search for token and session objects that match a template, obtaining additional object handles. *hSession* is the session's handle; *phObject* points to the location that receives the list (array) of additional object handles; *ulMaxObjectCount* is the maximum number of object handles to be returned; *pulObjectCount* points to the location that receives the actual number of object handles returned.

If there are no more objects matching the template, then the location that *pulObjectCount* points to receives the value 0.

The search must have been initialized with **C** FindObjectsInit.

Return values: CKR_ARGUMENTS_BAD, CKR_CRYPTOKI_NOT_INITIALIZED, CKR_DEVICE_ERROR, CKR_DEVICE_MEMORY, CKR_DEVICE_REMOVED, CKR_FUNCTION_FAILED, CKR_GENERAL_ERROR, CKR_HOST_MEMORY, CKR_OK, CKR_OPERATION_NOT_INITIALIZED, CKR_SESSION_CLOSED, CKR_SESSION_HANDLE INVALID.

Example: see C FindObjectsFinal.

♦ C FindObjectsFinal

```
CK_DEFINE_FUNCTION(CK_RV, C_FindObjectsFinal)(
    CK_SESSION_HANDLE hSession
);
```

C_FindObjectsFinal terminates a search for token and session objects. *hSession* is the session's handle.

Return values: CKR_CRYPTOKI_NOT_INITIALIZED, CKR_DEVICE_ERROR, CKR_DEVICE_MEMORY, CKR_DEVICE_REMOVED, CKR_FUNCTION_FAILED, CKR_GENERAL_ERROR, CKR_HOST_MEMORY, CKR_OK, CKR_OPERATION_NOT_INITIALIZED, CKR_SESSION_CLOSED, CKR_SESSION_HANDLE INVALID.

11.8 Encryption functions

Cryptoki provides the following functions for encrypting data:

♦ C_EncryptInit

```
CK_DEFINE_FUNCTION(CK_RV, C_EncryptInit)(
   CK_SESSION_HANDLE hSession,
   CK_MECHANISM_PTR pMechanism,
   CK_OBJECT_HANDLE hKey
);
```

C_EncryptInit initializes an encryption operation. hSession is the session's handle; pMechanism points to the encryption mechanism; hKey is the handle of the encryption key.

The **CKA_ENCRYPT** attribute of the encryption key, which indicates whether the key supports encryption, must be TRUE.

After calling **C_EncryptInit**, the application can either call **C_Encrypt** to encrypt data in a single part; or call **C_EncryptUpdate** zero or more times, followed by **C_EncryptFinal**, to encrypt data in multiple parts. The encryption operation is active until the application uses a call to **C_Encrypt** or **C_EncryptFinal** to actually obtain the final piece of ciphertext. To process additional data (in single or multiple parts), the application must call **C_EncryptInit** again.

Return values: CKR_CRYPTOKI_NOT_INITIALIZED, CKR_DEVICE_ERROR, CKR_DEVICE_MEMORY, CKR_DEVICE_REMOVED, CKR_FUNCTION_CANCELED, CKR_FUNCTION_FAILED, CKR_GENERAL_ERROR, CKR_HOST_MEMORY, CKR_KEY_FUNCTION_NOT_PERMITTED, CKR_KEY_HANDLE_INVALID, CKR_KEY_SIZE_RANGE, CKR_KEY_TYPE_INCONSISTENT, CKR_MECHANISM_INVALID, CKR_MECHANISM_PARAM_INVALID, CKR_OPERATION_ACTIVE, CKR_PIN_EXPIRED, CKR_SESSION_CLOSED, CKR_SESSION_HANDLE_INVALID, CKR_USER_NOT_LOGGED_IN.

Example: see C EncryptFinal.

♦ C Encrypt

```
CK_DEFINE_FUNCTION(CK_RV, C_Encrypt)(
   CK_SESSION_HANDLE hSession,
   CK_BYTE_PTR pData,
   CK_ULONG ulDataLen,
   CK_BYTE_PTR pEncryptedData,
   CK_ULONG_PTR pulEncryptedDataLen
);
```

C_Encrypt encrypts single-part data. *hSession* is the session's handle; *pData* points to the data; *ulDataLen* is the length in bytes of the data; *pEncryptedData* points to the location that receives the encrypted data; *pulEncryptedDataLen* points to the location that holds the length in bytes of the encrypted data.

C_Encrypt uses the convention described in Section 11.2 on producing output.

The encryption operation must have been initialized with C_EncryptInit. A call to C_Encrypt always terminates the active encryption operation unless it returns CKR_BUFFER_TOO_SMALL or is a successful call (*i.e.*, one which returns CKR_OK) to determine the length of the buffer needed to hold the ciphertext.

C_Encrypt can not be used to terminate a multi-part operation, and must be called after C_EncryptInit without intervening C_EncryptUpdate calls.

For some encryption mechanisms, the input plaintext data has certain length constraints (either because the mechanism can only encrypt relatively short pieces of plaintext, or because the mechanism's input data must consist of an integral number of blocks). If these constraints are not satisfied, then **C_Encrypt** will fail with return code CKR DATA LEN RANGE.

The plaintext and ciphertext can be in the same place, *i.e.*, it is OK if *pData* and *pEncryptedData* point to the same location.

For most mechanisms, C_Encrypt is equivalent to a sequence of C_EncryptUpdate operations followed by C_EncryptFinal.

Return values: CKR_ARGUMENTS_BAD, CKR_BUFFER_TOO_SMALL, CKR_CRYPTOKI_NOT_INITIALIZED, CKR_DATA_INVALID, CKR_DATA_LEN_RANGE, CKR_DEVICE_ERROR, CKR_DEVICE_MEMORY, CKR_DEVICE_REMOVED, CKR_FUNCTION_CANCELED, CKR_FUNCTION_FAILED, CKR_GENERAL_ERROR, CKR_HOST_MEMORY, CKR_OK, CKR_OPERATION_NOT_INITIALIZED, CKR_SESSION_CLOSED, CKR_SESSION_HANDLE_INVALID.

Example: see C EncryptFinal for an example of similar functions.

♦ C EncryptUpdate

```
CK_DEFINE_FUNCTION(CK_RV, C_EncryptUpdate)(
   CK_SESSION_HANDLE hSession,
   CK_BYTE_PTR pPart,
   CK_ULONG ulPartLen,
   CK_BYTE_PTR pEncryptedPart,
   CK_ULONG_PTR pulEncryptedPartLen
);
```

C_EncryptUpdate continues a multiple-part encryption operation, processing another data part. *hSession* is the session's handle; *pPart* points to the data part; *ulPartLen* is the length of the data part; *pEncryptedPart* points to the location that receives the encrypted data part; *pulEncryptedPartLen* points to the location that holds the length in bytes of the encrypted data part.

C EncryptUpdate uses the convention described in Section 11.2 on producing output.

The encryption operation must have been initialized with **C_EncryptInit**. This function may be called any number of times in succession. A call to **C_EncryptUpdate** which results in an error other than CKR_BUFFER_TOO_SMALL terminates the current encryption operation.

The plaintext and ciphertext can be in the same place, *i.e.*, it is OK if *pPart* and *pEncryptedPart* point to the same location.

```
Return values: CKR_ARGUMENTS_BAD, CKR_BUFFER_TOO_SMALL, CKR_CRYPTOKI_NOT_INITIALIZED, CKR_DATA_LEN_RANGE, CKR_DEVICE_ERROR, CKR_DEVICE_MEMORY, CKR_DEVICE_REMOVED, CKR_FUNCTION_CANCELED, CKR_FUNCTION_FAILED, CKR_GENERAL_ERROR, CKR_HOST_MEMORY, CKR_OK, CKR_OPERATION_NOT_INITIALIZED, CKR_SESSION_CLOSED, CKR_SESSION_HANDLE_INVALID.
```

Example: see C EncryptFinal.

♦ C_EncryptFinal

```
CK_DEFINE_FUNCTION(CK_RV, C_EncryptFinal)(
   CK_SESSION_HANDLE hSession,
   CK_BYTE_PTR pLastEncryptedPart,
   CK_ULONG_PTR pulLastEncryptedPartLen
);
```

C_EncryptFinal finishes a multiple-part encryption operation. *hSession* is the session's handle; *pLastEncryptedPart* points to the location that receives the last encrypted data part, if any; *pulLastEncryptedPartLen* points to the location that holds the length of the last encrypted data part.

C EncryptFinal uses the convention described in Section 11.2 on producing output.

The encryption operation must have been initialized with **C_EncryptInit**. A call to **C_EncryptFinal** always terminates the active encryption operation unless it returns CKR_BUFFER_TOO_SMALL or is a successful call (*i.e.*, one which returns CKR_OK) to determine the length of the buffer needed to hold the ciphertext.

For some multi-part encryption mechanisms, the input plaintext data has certain length constraints, because the mechanism's input data must consist of an integral number of blocks. If these constraints are not satisfied, then **C_EncryptFinal** will fail with return code CKR DATA LEN RANGE.

Return values: CKR_ARGUMENTS_BAD, CKR_BUFFER_TOO_SMALL, CKR_CRYPTOKI_NOT_INITIALIZED, CKR_DATA_LEN_RANGE, CKR_DEVICE_ERROR, CKR_DEVICE_MEMORY, CKR_DEVICE_REMOVED, CKR_FUNCTION_CANCELED, CKR_FUNCTION_FAILED, CKR_GENERAL_ERROR, CKR_HOST_MEMORY, CKR_OK, CKR_OPERATION_NOT_INITIALIZED, CKR_SESSION_CLOSED, CKR_SESSION_HANDLE_INVALID.

```
#define PLAINTEXT_BUF_SZ 200
#define CIPHERTEXT_BUF_SZ 256
CK ULONG firstPieceLen, secondPieceLen;
CK_SESSION_HANDLE hSession;
CK_OBJECT_HANDLE hKey;
CK_BYTE iv[8];
CK MECHANISM mechanism = {
  CKM DES CBC PAD, iv, sizeof(iv)
};
CK_BYTE data[PLAINTEXT_BUF_SZ];
CK BYTE encryptedData[CIPHERTEXT BUF SZ];
CK_ULONG ulEncryptedData1Len;
CK_ULONG ulEncryptedData2Len;
CK_ULONG ulEncryptedData3Len;
CK_RV rv;
firstPieceLen = 90;
secondPieceLen = PLAINTEXT_BUF_SZ-firstPieceLen;
rv = C_EncryptInit(hSession, &mechanism, hKey);
if (rv == CKR_OK) {
  /* Encrypt first piece */
  ulEncryptedDatalLen = sizeof(encryptedData);
  rv = C_EncryptUpdate(
    hSession,
```

```
&data[0], firstPieceLen,
  &encryptedData[0], &ulEncryptedData1Len);
if (rv != CKR_OK) {
}
/* Encrypt second piece */
ulEncryptedData2Len = sizeof(encryptedData)-
     ulEncryptedDatalLen;
rv = C_EncryptUpdate(
 hSession,
  &data[firstPieceLen], secondPieceLen,
  &encryptedData[ulEncryptedData1Len],
      &ulEncryptedData2Len);
if (rv != CKR_OK) {
}
/* Get last little encrypted bit */
ulEncryptedData3Len =
  sizeof(encryptedData)-ulEncryptedData1Len-
      ulEncryptedData2Len;
rv = C_EncryptFinal(
 hSession,
      &encryptedData[ulEncryptedData1Len+ulEncryptedDat
      a2Len],
  &ulEncryptedData3Len);
if (rv != CKR_OK) {
}
```

11.9 Decryption functions

Cryptoki provides the following functions for decrypting data:

♦ C_DecryptInit

```
CK_DEFINE_FUNCTION(CK_RV, C_DecryptInit)(
   CK_SESSION_HANDLE hSession,
   CK_MECHANISM_PTR pMechanism,
   CK_OBJECT_HANDLE hKey
);
```

C_DecryptInit initializes a decryption operation. hSession is the session's handle; pMechanism points to the decryption mechanism; hKey is the handle of the decryption key.

The **CKA_DECRYPT** attribute of the decryption key, which indicates whether the key supports decryption, must be TRUE.

After calling **C_DecryptInit**, the application can either call **C_Decrypt** to decrypt data in a single part; or call **C_DecryptUpdate** zero or more times, followed by **C_DecryptFinal**, to decrypt data in multiple parts. The decryption operation is active until the application uses a call to **C_Decrypt** or **C_DecryptFinal** to actually obtain the final piece of plaintext. To process additional data (in single or multiple parts), the application must call **C_DecryptInit** again

Return values: CKR_ARGUMENTS_BAD, CKR_CRYPTOKI_NOT_INITIALIZED, CKR_DEVICE_ERROR, CKR_DEVICE_MEMORY, CKR_DEVICE_REMOVED, CKR_FUNCTION_CANCELED, CKR_FUNCTION_FAILED, CKR_GENERAL_ERROR, CKR_HOST_MEMORY, CKR_KEY_FUNCTION_NOT_PERMITTED, CKR_KEY_HANDLE_INVALID, CKR_KEY_SIZE_RANGE, CKR_KEY_TYPE_INCONSISTENT, CKR_MECHANISM_INVALID, CKR_MECHANISM_PARAM_INVALID, CKR_OK, CKR_OPERATION_ACTIVE, CKR_PIN_EXPIRED, CKR_SESSION_CLOSED, CKR_SESSION_HANDLE_INVALID, CKR_USER_NOT_LOGGED_IN.

Example: see C DecryptFinal.

♦ C Decrypt

```
CK_DEFINE_FUNCTION(CK_RV, C_Decrypt)(
   CK_SESSION_HANDLE hSession,
   CK_BYTE_PTR pEncryptedData,
   CK_ULONG ulEncryptedDataLen,
   CK_BYTE_PTR pData,
   CK_ULONG_PTR pulDataLen
);
```

C_Decrypt decrypts encrypted data in a single part. *hSession* is the session's handle; *pEncryptedData* points to the encrypted data; *ulEncryptedDataLen* is the length of the encrypted data; *pData* points to the location that receives the recovered data; *pulDataLen* points to the location that holds the length of the recovered data.

C_Decrypt uses the convention described in Section 11.2 on producing output.

The decryption operation must have been initialized with **C_DecryptInit**. A call to **C_Decrypt** always terminates the active decryption operation unless it returns CKR_BUFFER_TOO_SMALL or is a successful call (*i.e.*, one which returns CKR_OK) to determine the length of the buffer needed to hold the plaintext.

C_Decrypt can not be used to terminate a multi-part operation, and must be called after C_DecryptInit without intervening C_DecryptUpdate calls.

The ciphertext and plaintext can be in the same place, *i.e.*, it is OK if *pEncryptedData* and *pData* point to the same location.

If the input ciphertext data cannot be decrypted because it has an inappropriate length, then either CKR_ENCRYPTED_DATA_INVALID or CKR_ENCRYPTED_DATA_LEN_RANGE may be returned.

For most mechanisms, **C_Decrypt** is equivalent to a sequence of **C_DecryptUpdate** operations followed by **C_DecryptFinal**.

```
Return values: CKR_ARGUMENTS_BAD, CKR_BUFFER_TOO_SMALL, CKR_CRYPTOKI_NOT_INITIALIZED, CKR_DEVICE_ERROR, CKR_DEVICE_MEMORY, CKR_DEVICE_REMOVED, CKR_ENCRYPTED_DATA_INVALID, CKR_ENCRYPTED_DATA_LEN_RANGE, CKR_FUNCTION_CANCELED, CKR_FUNCTION_FAILED, CKR_GENERAL_ERROR, CKR_HOST_MEMORY, CKR_OK, CKR_OPERATION_NOT_INITIALIZED, CKR_SESSION_CLOSED, CKR_SESSION_HANDLE_INVALID, CKR_USER_NOT_LOGGED_IN.
```

Example: see C **DecryptFinal** for an example of similar functions.

<u>119. Functions</u>

♦ C DecryptUpdate

```
CK_DEFINE_FUNCTION(CK_RV, C_DecryptUpdate)(
   CK_SESSION_HANDLE hSession,
   CK_BYTE_PTR pEncryptedPart,
   CK_ULONG ulEncryptedPartLen,
   CK_BYTE_PTR pPart,
   CK_ULONG_PTR pulPartLen
);
```

C_DecryptUpdate continues a multiple-part decryption operation, processing another encrypted data part. *hSession* is the session's handle; *pEncryptedPart* points to the encrypted data part; *ulEncryptedPartLen* is the length of the encrypted data part; *pPart* points to the location that receives the recovered data part; *pulPartLen* points to the location that holds the length of the recovered data part.

C DecryptUpdate uses the convention described in Section 11.2 on producing output.

The decryption operation must have been initialized with **C_DecryptInit**. This function may be called any number of times in succession. A call to **C_DecryptUpdate** which results in an error other than CKR_BUFFER_TOO_SMALL terminates the current decryption operation.

The ciphertext and plaintext can be in the same place, *i.e.*, it is OK if *pEncryptedPart* and *pPart* point to the same location.

```
Return values: CKR_ARGUMENTS_BAD, CKR_BUFFER_TOO_SMALL, CKR_CRYPTOKI_NOT_INITIALIZED, CKR_DEVICE_ERROR, CKR_DEVICE_MEMORY, CKR_DEVICE_REMOVED, CKR_ENCRYPTED_DATA_INVALID, CKR_ENCRYPTED_DATA_LEN_RANGE, CKR_FUNCTION_CANCELED, CKR_FUNCTION_FAILED, CKR_GENERAL_ERROR, CKR_HOST_MEMORY, CKR_OK, CKR_OPERATION_NOT_INITIALIZED, CKR_SESSION_CLOSED, CKR_SESSION_HANDLE_INVALID, CKR_USER_NOT_LOGGED_IN.
```

Example: See C DecryptFinal.

♦ C_DecryptFinal

```
CK_DEFINE_FUNCTION(CK_RV, C_DecryptFinal)(
   CK_SESSION_HANDLE hSession,
   CK_BYTE_PTR pLastPart,
   CK_ULONG_PTR pulLastPartLen
);
```

C_DecryptFinal finishes a multiple-part decryption operation. *hSession* is the session's handle; *pLastPart* points to the location that receives the last recovered data part, if any; *pulLastPartLen* points to the location that holds the length of the last recovered data part.

C DecryptFinal uses the convention described in Section 11.2 on producing output.

The decryption operation must have been initialized with **C_DecryptInit**. A call to **C_DecryptFinal** always terminates the active decryption operation unless it returns CKR_BUFFER_TOO_SMALL or is a successful call (*i.e.*, one which returns CKR_OK) to determine the length of the buffer needed to hold the plaintext.

If the input ciphertext data cannot be decrypted because it has an inappropriate length, then either CKR_ENCRYPTED_DATA_INVALID or CKR_ENCRYPTED_DATA_LEN_RANGE may be returned.

```
Return values: CKR_ARGUMENTS_BAD, CKR_BUFFER_TOO_SMALL, CKR_CRYPTOKI_NOT_INITIALIZED, CKR_DEVICE_ERROR, CKR_DEVICE_MEMORY, CKR_DEVICE_REMOVED, CKR_ENCRYPTED_DATA_INVALID, CKR_ENCRYPTED_DATA_LEN_RANGE, CKR_FUNCTION_CANCELED, CKR_FUNCTION_FAILED, CKR_GENERAL_ERROR, CKR_HOST_MEMORY, CKR_OK, CKR_OPERATION_NOT_INITIALIZED, CKR_SESSION_CLOSED, CKR_SESSION_HANDLE_INVALID, CKR_USER_NOT_LOGGED_IN.
```

```
#define CIPHERTEXT_BUF_SZ 256
#define PLAINTEXT_BUF_SZ 256
CK_ULONG firstEncryptedPieceLen, secondEncryptedPieceLen;
CK_SESSION_HANDLE hSession;
CK_OBJECT_HANDLE hKey;
CK_BYTE iv[8];
CK MECHANISM mechanism = {
  CKM DES CBC PAD, iv, sizeof(iv)
};
CK_BYTE data[PLAINTEXT_BUF_SZ];
CK_BYTE encryptedData[CIPHERTEXT_BUF_SZ];
CK_ULONG ulData1Len, ulData2Len, ulData3Len;
CK_RV rv;
firstEncryptedPieceLen = 90;
secondEncryptedPieceLen = CIPHERTEXT BUF SZ-
        firstEncryptedPieceLen;
rv = C_DecryptInit(hSession, &mechanism, hKey);
if (rv == CKR_OK) {
  /* Decrypt first piece */
  ulData1Len = sizeof(data);
  rv = C_DecryptUpdate(
    hSession,
    &encryptedData[0], firstEncryptedPieceLen,
```

```
&data[0], &ulData1Len);
if (rv != CKR_OK) {
}
/* Decrypt second piece */
ulData2Len = sizeof(data)-ulData1Len;
rv = C_DecryptUpdate(
 hSession,
  &encryptedData[firstEncryptedPieceLen],
  secondEncryptedPieceLen,
  &data[ulData1Len], &ulData2Len);
if (rv != CKR_OK) {
}
/* Get last little decrypted bit */
ulData3Len = sizeof(data)-ulData1Len-ulData2Len;
rv = C_DecryptFinal(
 hSession,
  &data[ulData1Len+ulData2Len], &ulData3Len);
if (rv != CKR_OK) {
```

11.10 Message digesting functions

Cryptoki provides the following functions for digesting data:

♦ C_DigestInit

```
CK_DEFINE_FUNCTION(CK_RV, C_DigestInit)(
   CK_SESSION_HANDLE hSession,
   CK_MECHANISM_PTR pMechanism
);
```

C_DigestInit initializes a message-digesting operation. *hSession* is the session's handle; *pMechanism* points to the digesting mechanism.

After calling **C_DigestInit**, the application can either call **C_Digest** to digest data in a single part; or call **C_DigestUpdate** zero or more times, followed by **C_DigestFinal**, to digest data in multiple parts. The message-digesting operation is active until the application uses a call to **C_Digest** or **C_DigestFinal** to actually obtain the message digest. To process additional data (in single or multiple parts), the application must call **C_DigestInit** again.

Return values: CKR_ARGUMENTS_BAD, CKR_CRYPTOKI_NOT_INITIALIZED, CKR_DEVICE_ERROR, CKR_DEVICE_MEMORY, CKR_DEVICE_REMOVED, CKR_FUNCTION_CANCELED, CKR_FUNCTION_FAILED, CKR_GENERAL_ERROR, CKR_HOST_MEMORY, CKR_MECHANISM_INVALID, CKR_MECHANISM_PARAM_INVALID, CKR_OK, CKR_OPERATION_ACTIVE, CKR_PIN_EXPIRED, CKR_SESSION_CLOSED, CKR_SESSION_HANDLE INVALID, CKR_USER_NOT_LOGGED_IN.

Example: see C DigestFinal.

♦ C Digest

```
CK_DEFINE_FUNCTION(CK_RV, C_Digest)(
   CK_SESSION_HANDLE hSession,
   CK_BYTE_PTR pData,
   CK_ULONG ulDataLen,
   CK_BYTE_PTR pDigest,
   CK_ULONG_PTR pulDigestLen
);
```

C_Digest digests data in a single part. *hSession* is the session's handle, *pData* points to the data; *ulDataLen* is the length of the data; *pDigest* points to the location that receives the message digest; *pulDigestLen* points to the location that holds the length of the message digest.

C_Digest uses the convention described in Section 11.2 on producing output.

<u>119. Functions</u> 155

The digest operation must have been initialized with **C_DigestInit**. A call to **C_Digest** always terminates the active digest operation unless it returns CKR_BUFFER_TOO_SMALL or is a successful call (*i.e.*, one which returns CKR_OK) to determine the length of the buffer needed to hold the message digest.

C_Digest can not be used to terminate a multi-part operation, and must be called after **C_DigestInit** without intervening **C_DigestUpdate** calls.

The input data and digest output can be in the same place, *i.e.*, it is OK if *pData* and *pDigest* point to the same location.

C_Digest is equivalent to a sequence of **C_DigestUpdate** operations followed by **C_DigestFinal**.

```
Return values: CKR_ARGUMENTS_BAD, CKR_BUFFER_TOO_SMALL, CKR_CRYPTOKI_NOT_INITIALIZED, CKR_DEVICE_ERROR, CKR_DEVICE_MEMORY, CKR_DEVICE_REMOVED, CKR_FUNCTION_CANCELED, CKR_FUNCTION_FAILED, CKR_GENERAL_ERROR, CKR_HOST_MEMORY, CKR_OK, CKR_OPERATION_NOT_INITIALIZED, CKR_SESSION_CLOSED, CKR_SESSION_HANDLE_INVALID.
```

Example: see **C_DigestFinal** for an example of similar functions.

♦ C_DigestUpdate

```
CK_DEFINE_FUNCTION(CK_RV, C_DigestUpdate)(
   CK_SESSION_HANDLE hSession,
   CK_BYTE_PTR pPart,
   CK_ULONG ulPartLen
);
```

C_DigestUpdate continues a multiple-part message-digesting operation, processing another data part. *hSession* is the session's handle, *pPart* points to the data part; *ulPartLen* is the length of the data part.

The message-digesting operation must have been initialized with **C_DigestInit**. Calls to this function and **C_DigestKey** may be interspersed any number of times in any order. A call to **C_DigestUpdate** which results in an error terminates the current digest operation.

Return values: CKR_ARGUMENTS_BAD, CKR_CRYPTOKI_NOT_INITIALIZED, CKR_DEVICE_ERROR, CKR_DEVICE_MEMORY, CKR_DEVICE_REMOVED, CKR_FUNCTION_CANCELED, CKR_FUNCTION_FAILED, CKR_GENERAL_ERROR, CKR_HOST_MEMORY, CKR_OK, CKR_OPERATION_NOT_INITIALIZED, CKR_SESSION_CLOSED, CKR_SESSION_HANDLE_INVALID.

Example: see C DigestFinal.

♦ C DigestKey

```
CK_DEFINE_FUNCTION(CK_RV, C_DigestKey)(
   CK_SESSION_HANDLE hSession,
   CK_OBJECT_HANDLE hKey
);
```

C_DigestKey continues a multiple-part message-digesting operation by digesting the value of a secret key. hSession is the session's handle; hKey is the handle of the secret key to be digested.

The message-digesting operation must have been initialized with **C_DigestInit**. Calls to this function and **C_DigestUpdate** may be interspersed any number of times in any order.

If the value of the supplied key cannot be digested purely for some reason related to its length, **C DigestKey** should return the error code CKR KEY SIZE RANGE.

```
Return values: CKR_CRYPTOKI_NOT_INITIALIZED, CKR_DEVICE_ERROR, CKR_DEVICE_MEMORY, CKR_DEVICE_REMOVED, CKR_FUNCTION_CANCELED, CKR_FUNCTION_FAILED, CKR_GENERAL_ERROR, CKR_HOST_MEMORY, CKR_KEY_HANDLE_INVALID, CKR_KEY_INDIGESTIBLE, CKR_KEY_SIZE_RANGE, CKR_OK, CKR_OPERATION_NOT_INITIALIZED, CKR_SESSION_CLOSED, CKR_SESSION_HANDLE_INVALID.
```

Example: see C DigestFinal.

♦ C DigestFinal

```
CK_DEFINE_FUNCTION(CK_RV, C_DigestFinal)(
   CK_SESSION_HANDLE hSession,
   CK_BYTE_PTR pDigest,
   CK_ULONG_PTR pulDigestLen
);
```

C_DigestFinal finishes a multiple-part message-digesting operation, returning the message digest. *hSession* is the session's handle; *pDigest* points to the location that receives the message digest; *pulDigestLen* points to the location that holds the length of the message digest.

C_DigestFinal uses the convention described in Section 11.2 on producing output.

The digest operation must have been initialized with C_DigestInit. A call to C_DigestFinal always terminates the active digest operation unless it returns

<u>119. Functions</u>

CKR_BUFFER_TOO_SMALL or is a successful call (*i.e.*, one which returns CKR_OK) to determine the length of the buffer needed to hold the message digest.

Return values: CKR_ARGUMENTS_BAD, CKR_BUFFER_TOO_SMALL, CKR_CRYPTOKI_NOT_INITIALIZED, CKR_DEVICE_ERROR, CKR_DEVICE_MEMORY, CKR_DEVICE_REMOVED, CKR_FUNCTION_CANCELED, CKR_FUNCTION_FAILED, CKR_GENERAL_ERROR, CKR_HOST_MEMORY, CKR_OK, CKR_OPERATION_NOT_INITIALIZED, CKR_SESSION_CLOSED, CKR_SESSION_HANDLE INVALID.

```
CK SESSION HANDLE hSession;
CK_MECHANISM mechanism = {
 CKM_MD5, NULL_PTR, 0
CK_BYTE data[] = {...};
CK_BYTE digest[16];
CK_ULONG ulDigestLen;
CK_RV rv;
rv = C_DigestInit(hSession, &mechanism);
if (rv != CKR_OK) {
}
rv = C_DigestUpdate(hSession, data, sizeof(data));
if (rv != CKR_OK) {
}
rv = C DigestKey(hSession, hKey);
if (rv != CKR_OK) {
ulDigestLen = sizeof(digest);
rv = C_DigestFinal(hSession, digest, &ulDigestLen);
```

11.11 Signing and MACing functions

Cryptoki provides the following functions for signing data (for the purposes of Cryptoki, these operations also encompass message authentication codes):

♦ C SignInit

```
CK_DEFINE_FUNCTION(CK_RV, C_SignInit)(
   CK_SESSION_HANDLE hSession,
   CK_MECHANISM_PTR pMechanism,
   CK_OBJECT_HANDLE hKey
);
```

C_SignInit initializes a signature operation, where the signature is an appendix to the data. hSession is the session's handle; pMechanism points to the signature mechanism; hKey is the handle of the signature key.

The **CKA_SIGN** attribute of the signature key, which indicates whether the key supports signatures with appendix, must be TRUE.

After calling **C_SignInit**, the application can either call **C_Sign** to sign in a single part; or call **C_SignUpdate** one or more times, followed by **C_SignFinal**, to sign data in multiple parts. The signature operation is active until the application uses a call to **C_Sign** or **C_SignFinal** to actually obtain the signature. To process additional data (in single or multiple parts), the application must call **C SignInit** again.

Return values: CKR_ARGUMENTS_BAD, CKR_CRYPTOKI_NOT_INITIALIZED, CKR_DEVICE_ERROR, CKR_DEVICE_MEMORY, CKR_DEVICE_REMOVED, CKR_FUNCTION_CANCELED, CKR_FUNCTION_FAILED, CKR_GENERAL_ERROR, CKR_HOST_MEMORY, CKR_KEY_FUNCTION_NOT_PERMITTED, CKR_KEY_HANDLE_INVALID, CKR_KEY_SIZE_RANGE, CKR_KEY_TYPE_INCONSISTENT, CKR_MECHANISM_INVALID, CKR_MECHANISM_PARAM_INVALID, CKR_OK, CKR_OPERATION_ACTIVE, CKR_PIN_EXPIRED, CKR_SESSION_CLOSED, CKR_SESSION_HANDLE_INVALID, CKR_USER_NOT_LOGGED_IN.

Example: see C SignFinal.

♦ C Sign

```
CK_DEFINE_FUNCTION(CK_RV, C_Sign)(
   CK_SESSION_HANDLE hSession,
   CK_BYTE_PTR pData,
   CK_ULONG ulDataLen,
   CK_BYTE_PTR pSignature,
   CK_ULONG_PTR pulSignatureLen
);
```

C_Sign signs data in a single part, where the signature is an appendix to the data. *hSession* is the session's handle; *pData* points to the data; *ulDataLen* is the length of the data; *pSignature* points to the location that receives the signature; *pulSignatureLen* points to the location that holds the length of the signature.

C_Sign uses the convention described in Section 11.2 on producing output.

The signing operation must have been initialized with **C_SignInit**. A call to **C_Sign** always terminates the active signing operation unless it returns CKR_BUFFER_TOO_SMALL or is a successful call (*i.e.*, one which returns CKR_OK) to determine the length of the buffer needed to hold the signature.

C_Sign can not be used to terminate a multi-part operation, and must be called after C_SignInit without intervening C_SignUpdate calls.

For most mechanisms, **C_Sign** is equivalent to a sequence of **C_SignUpdate** operations followed by **C_SignFinal**.

```
Return values: CKR_ARGUMENTS_BAD, CKR_BUFFER_TOO_SMALL, CKR_CRYPTOKI_NOT_INITIALIZED, CKR_DATA_INVALID, CKR_DATA_LEN_RANGE, CKR_DEVICE_ERROR, CKR_DEVICE_MEMORY, CKR_DEVICE_REMOVED, CKR_FUNCTION_CANCELED, CKR_FUNCTION_FAILED, CKR_GENERAL_ERROR, CKR_HOST_MEMORY, CKR_OK, CKR_OPERATION_NOT_INITIALIZED, CKR_SESSION_CLOSED, CKR_SESSION_HANDLE_INVALID, CKR_USER_NOT_LOGGED_IN, CKR_FUNCTION_REJECTED.
```

Example: see C SignFinal for an example of similar functions.

♦ C SignUpdate

```
CK_DEFINE_FUNCTION(CK_RV, C_SignUpdate)(
   CK_SESSION_HANDLE hSession,
   CK_BYTE_PTR pPart,
   CK_ULONG ulPartLen
);
```

C_SignUpdate continues a multiple-part signature operation, processing another data part. *hSession* is the session's handle, *pPart* points to the data part; *ulPartLen* is the length of the data part.

The signature operation must have been initialized with **C_SignInit**. This function may be called any number of times in succession. A call to **C_SignUpdate** which results in an error terminates the current signature operation.

Return values: CKR_ARGUMENTS_BAD, CKR_CRYPTOKI_NOT_INITIALIZED, CKR_DATA_LEN_RANGE, CKR_DEVICE_ERROR, CKR_DEVICE_MEMORY, CKR_DEVICE_REMOVED, CKR_FUNCTION_CANCELED, CKR_FUNCTION_FAILED, CKR_GENERAL_ERROR, CKR_HOST_MEMORY, CKR_OK, CKR_OPERATION_NOT_INITIALIZED, CKR_SESSION_CLOSED, CKR_SESSION_HANDLE_INVALID, CKR_USER_NOT_LOGGED_IN.

Example: see **C_SignFinal**.

♦ C_SignFinal

```
CK_DEFINE_FUNCTION(CK_RV, C_SignFinal)(
   CK_SESSION_HANDLE hSession,
   CK_BYTE_PTR pSignature,
   CK_ULONG_PTR pulSignatureLen
);
```

C_SignFinal finishes a multiple-part signature operation, returning the signature. *hSession* is the session's handle; *pSignature* points to the location that receives the signature; *pulSignatureLen* points to the location that holds the length of the signature.

C_SignFinal uses the convention described in Section 11.2 on producing output.

The signing operation must have been initialized with **C_SignInit**. A call to **C_SignFinal** always terminates the active signing operation unless it returns CKR_BUFFER_TOO_SMALL or is a successful call (*i.e.*, one which returns CKR_OK) to determine the length of the buffer needed to hold the signature.

Return values: CKR_ARGUMENTS_BAD, CKR_BUFFER_TOO_SMALL, CKR_CRYPTOKI_NOT_INITIALIZED, CKR_DATA_LEN_RANGE, CKR_DEVICE_ERROR, CKR_DEVICE_MEMORY, CKR_DEVICE_REMOVED, CKR_FUNCTION_CANCELED, CKR_FUNCTION_FAILED,

<u>119. Functions</u>

CKR_GENERAL_ERROR, CKR_HOST_MEMORY, CKR_OK, CKR_OPERATION_NOT_INITIALIZED, CKR_SESSION_CLOSED, CKR_SESSION_HANDLE_INVALID, CKR_USER_NOT_LOGGED_IN, CKR_FUNCTION_REJECTED.

Example:

```
CK_SESSION_HANDLE hSession;
CK_OBJECT_HANDLE hKey;
CK_MECHANISM mechanism = {
    CKM_DES_MAC, NULL_PTR, 0
};
CK_BYTE data[] = {...};
CK_BYTE mac[4];
CK_ULONG ulMacLen;
CK_RV rv;

.
.
.
rv = C_SignInit(hSession, &mechanism, hKey);
if (rv == CKR_OK) {
    rv = C_SignUpdate(hSession, data, sizeof(data));
    .
.
    ulMacLen = sizeof(mac);
    rv = C_SignFinal(hSession, mac, &ulMacLen);
    .
.
}
```

♦ C_SignRecoverInit

```
CK_DEFINE_FUNCTION(CK_RV, C_SignRecoverInit)(
   CK_SESSION_HANDLE hSession,
   CK_MECHANISM_PTR pMechanism,
   CK_OBJECT_HANDLE hKey
);
```

C_SignRecoverInit initializes a signature operation, where the data can be recovered from the signature. *hSession* is the session's handle; *pMechanism* points to the structure that specifies the signature mechanism; *hKey* is the handle of the signature key.

The CKA_SIGN_RECOVER attribute of the signature key, which indicates whether the key supports signatures where the data can be recovered from the signature, must be TRUE.

After calling **C_SignRecoverInit**, the application may call **C_SignRecover** to sign in a single part. The signature operation is active until the application uses a call to

C_SignRecover *to actually obtain* the signature. To process additional data in a single part, the application must call **C SignRecoverInit** again.

```
Return values: CKR_ARGUMENTS_BAD, CKR_CRYPTOKI_NOT_INITIALIZED, CKR_DEVICE_ERROR, CKR_DEVICE_MEMORY, CKR_DEVICE_REMOVED, CKR_FUNCTION_CANCELED, CKR_FUNCTION_FAILED, CKR_GENERAL_ERROR, CKR_HOST_MEMORY, CKR_KEY_FUNCTION_NOT_PERMITTED, CKR_KEY_HANDLE_INVALID, CKR_KEY_SIZE_RANGE, CKR_KEY_TYPE_INCONSISTENT, CKR_MECHANISM_INVALID, CKR_MECHANISM_PARAM_INVALID, CKR_OK, CKR_OPERATION_ACTIVE, CKR_PIN_EXPIRED, CKR_SESSION_CLOSED, CKR_SESSION_HANDLE_INVALID, CKR_USER_NOT_LOGGED_IN.
```

Example: see C SignRecover.

♦ C_SignRecover

```
CK_DEFINE_FUNCTION(CK_RV, C_SignRecover)(
   CK_SESSION_HANDLE hSession,
   CK_BYTE_PTR pData,
   CK_ULONG ulDataLen,
   CK_BYTE_PTR pSignature,
   CK_ULONG_PTR pulSignatureLen
);
```

C_SignRecover signs data in a single operation, where the data can be recovered from the signature. *hSession* is the session's handle; *pData* points to the data; *uLDataLen* is the length of the data; *pSignature* points to the location that receives the signature; *pulSignatureLen* points to the location that holds the length of the signature.

C_SignRecover uses the convention described in Section 11.2 on producing output.

The signing operation must have been initialized with **C_SignRecoverInit**. A call to **C_SignRecover** always terminates the active signing operation unless it returns CKR_BUFFER_TOO_SMALL or is a successful call (*i.e.*, one which returns CKR_OK) to determine the length of the buffer needed to hold the signature.

```
Return values: CKR_ARGUMENTS_BAD, CKR_BUFFER_TOO_SMALL, CKR_CRYPTOKI_NOT_INITIALIZED, CKR_DATA_INVALID, CKR_DATA_LEN_RANGE, CKR_DEVICE_ERROR, CKR_DEVICE_MEMORY, CKR_DEVICE_REMOVED, CKR_FUNCTION_CANCELED, CKR_FUNCTION_FAILED, CKR_GENERAL_ERROR, CKR_HOST_MEMORY, CKR_OK, CKR_OPERATION_NOT_INITIALIZED, CKR_SESSION_CLOSED, CKR_SESSION_HANDLE_INVALID, CKR_USER_NOT_LOGGED_IN.
```

```
CK_SESSION_HANDLE hSession;
```

11.12 Functions for verifying signatures and MACs

Cryptoki provides the following functions for verifying signatures on data (for the purposes of Cryptoki, these operations also encompass message authentication codes):

♦ C VerifyInit

```
CK_DEFINE_FUNCTION(CK_RV, C_VerifyInit)(
   CK_SESSION_HANDLE hSession,
   CK_MECHANISM_PTR pMechanism,
   CK_OBJECT_HANDLE hKey
);
```

C_VerifyInit initializes a verification operation, where the signature is an appendix to the data. *hSession* is the session's handle; *pMechanism* points to the structure that specifies the verification mechanism; *hKey* is the handle of the verification key.

The **CKA_VERIFY** attribute of the verification key, which indicates whether the key supports verification where the signature is an appendix to the data, must be TRUE.

After calling **C_VerifyInit**, the application can either call **C_Verify** to verify a signature on data in a single part; or call **C_VerifyUpdate** one or more times, followed by **C_VerifyFinal**, to verify a signature on data in multiple parts. The verification operation is active until the application calls **C_Verify** or **C_VerifyFinal**. To process additional data (in single or multiple parts), the application must call **C_VerifyInit** again.

```
Return values: CKR_ARGUMENTS_BAD, CKR_CRYPTOKI_NOT_INITIALIZED, CKR_DEVICE_ERROR, CKR_DEVICE_MEMORY, CKR_DEVICE_REMOVED, CKR_FUNCTION_CANCELED, CKR_FUNCTION_FAILED, CKR_GENERAL_ERROR, CKR_HOST_MEMORY, CKR_KEY_FUNCTION_NOT_PERMITTED, CKR_KEY_HANDLE_INVALID, CKR_KEY_SIZE_RANGE, CKR_KEY_TYPE_INCONSISTENT, CKR_MECHANISM_INVALID, CKR_MECHANISM_PARAM_INVALID, CKR_OK, CKR_OPERATION_ACTIVE, CKR_PIN_EXPIRED, CKR_SESSION_CLOSED, CKR_SESSION_HANDLE_INVALID, CKR_USER_NOT_LOGGED_IN.
```

Example: see C VerifyFinal.

♦ C Verify

```
CK_DEFINE_FUNCTION(CK_RV, C_Verify)(
   CK_SESSION_HANDLE hSession,
   CK_BYTE_PTR pData,
   CK_ULONG ulDataLen,
   CK_BYTE_PTR pSignature,
   CK_ULONG ulSignatureLen
);
```

<u>119. Functions</u>

C_Verify verifies a signature in a single-part operation, where the signature is an appendix to the data. *hSession* is the session's handle; *pData* points to the data; *ulDataLen* is the length of the data; *pSignature* points to the signature; *ulSignatureLen* is the length of the signature.

The verification operation must have been initialized with **C_VerifyInit**. A call to **C Verify** always terminates the active verification operation.

A successful call to **C_Verify** should return either the value CKR_OK (indicating that the supplied signature is valid) or CKR_SIGNATURE_INVALID (indicating that the supplied signature is invalid). If the signature can be seen to be invalid purely on the basis of its length, then CKR_SIGNATURE_LEN_RANGE should be returned. In any of these cases, the active signing operation is terminated.

C_Verify can not be used to terminate a multi-part operation, and must be called after C_VerifyInit without intervening C_VerifyUpdate calls.

For most mechanisms, C_Verify is equivalent to a sequence of C_VerifyUpdate operations followed by C VerifyFinal.

```
Return values: CKR_ARGUMENTS_BAD, CKR_CRYPTOKI_NOT_INITIALIZED, CKR_DATA_INVALID, CKR_DATA_LEN_RANGE, CKR_DEVICE_ERROR, CKR_DEVICE_MEMORY, CKR_DEVICE_REMOVED, CKR_FUNCTION_CANCELED, CKR_FUNCTION_FAILED, CKR_GENERAL_ERROR, CKR_HOST_MEMORY, CKR_OK, CKR_OPERATION_NOT_INITIALIZED, CKR_SESSION_CLOSED, CKR_SESSION_HANDLE_INVALID, CKR_SIGNATURE_INVALID, CKR_SIGNATURE_LEN_RANGE.
```

Example: see C VerifyFinal for an example of similar functions.

♦ C_VerifyUpdate

```
CK_DEFINE_FUNCTION(CK_RV, C_VerifyUpdate)(
   CK_SESSION_HANDLE hSession,
   CK_BYTE_PTR pPart,
   CK_ULONG ulPartLen
);
```

C_VerifyUpdate continues a multiple-part verification operation, processing another data part. *hSession* is the session's handle, *pPart* points to the data part; *ulPartLen* is the length of the data part.

The verification operation must have been initialized with **C_VerifyInit**. This function may be called any number of times in succession. A call to **C_VerifyUpdate** which results in an error terminates the current verification operation.

Return values: CKR_ARGUMENTS_BAD, CKR_CRYPTOKI_NOT_INITIALIZED, CKR_DATA_LEN_RANGE, CKR_DEVICE_ERROR, CKR_DEVICE_MEMORY, CKR_DEVICE_REMOVED, CKR_FUNCTION_CANCELED, CKR_FUNCTION_FAILED, CKR_GENERAL_ERROR, CKR_HOST_MEMORY, CKR_OK, CKR_OPERATION_NOT_INITIALIZED, CKR_SESSION_CLOSED, CKR_SESSION_HANDLE INVALID.

Example: see C VerifyFinal.

♦ C VerifyFinal

```
CK_DEFINE_FUNCTION(CK_RV, C_VerifyFinal)(
   CK_SESSION_HANDLE hSession,
   CK_BYTE_PTR pSignature,
   CK_ULONG ulSignatureLen
);
```

C_VerifyFinal finishes a multiple-part verification operation, checking the signature. *hSession* is the session's handle; *pSignature* points to the signature; *ulSignatureLen* is the length of the signature.

The verification operation must have been initialized with **C_VerifyInit**. A call to **C_VerifyFinal** always terminates the active verification operation.

A successful call to **C_VerifyFinal** should return either the value CKR_OK (indicating that the supplied signature is valid) or CKR_SIGNATURE_INVALID (indicating that the supplied signature is invalid). If the signature can be seen to be invalid purely on the basis of its length, then CKR_SIGNATURE_LEN_RANGE should be returned. In any of these cases, the active verifying operation is terminated.

Return values: CKR_ARGUMENTS_BAD, CKR_CRYPTOKI_NOT_INITIALIZED, CKR_DATA_LEN_RANGE, CKR_DEVICE_ERROR, CKR_DEVICE_MEMORY, CKR_DEVICE_REMOVED, CKR_FUNCTION_CANCELED, CKR_FUNCTION_FAILED, CKR_GENERAL_ERROR, CKR_HOST_MEMORY, CKR_OK, CKR_OPERATION_NOT_INITIALIZED, CKR_SESSION_CLOSED, CKR_SESSION_HANDLE_INVALID, CKR_SIGNATURE_INVALID, CKR_SIGNATURE_LEN_RANGE.

```
CK_SESSION_HANDLE hSession;
CK_OBJECT_HANDLE hKey;
CK_MECHANISM mechanism = {
   CKM_DES_MAC, NULL_PTR, 0
};
CK_BYTE data[] = {...};
CK_BYTE mac[4];
CK_RV rv;
```

```
rv = C_VerifyInit(hSession, &mechanism, hKey);
if (rv == CKR_OK) {
  rv = C_VerifyUpdate(hSession, data, sizeof(data));
  .
  rv = C_VerifyFinal(hSession, mac, sizeof(mac));
  .
}
```

♦ C_VerifyRecoverInit

```
CK_DEFINE_FUNCTION(CK_RV, C_VerifyRecoverInit)(
   CK_SESSION_HANDLE hSession,
   CK_MECHANISM_PTR pMechanism,
   CK_OBJECT_HANDLE hKey
);
```

C_VerifyRecoverInit initializes a signature verification operation, where the data is recovered from the signature. hSession is the session's handle; pMechanism points to the structure that specifies the verification mechanism; hKey is the handle of the verification key.

The **CKA_VERIFY_RECOVER** attribute of the verification key, which indicates whether the key supports verification where the data is recovered from the signature, must be TRUE.

After calling **C_VerifyRecoverInit**, the application may call **C_VerifyRecover** to verify a signature on data in a single part. The verification operation is active until the application uses a call to **C_VerifyRecover** to actually obtain the recovered message.

Return values: CKR_ARGUMENTS_BAD, CKR_CRYPTOKI_NOT_INITIALIZED, CKR_DEVICE_ERROR, CKR_DEVICE_MEMORY, CKR_DEVICE_REMOVED, CKR_FUNCTION_CANCELED, CKR_FUNCTION_FAILED, CKR_GENERAL_ERROR, CKR_HOST_MEMORY, CKR_KEY_FUNCTION_NOT_PERMITTED, CKR_KEY_HANDLE_INVALID, CKR_KEY_SIZE_RANGE, CKR_KEY_TYPE_INCONSISTENT, CKR_MECHANISM_INVALID, CKR_MECHANISM_PARAM_INVALID, CKR_OK, CKR_OPERATION_ACTIVE, CKR_PIN_EXPIRED, CKR_SESSION_CLOSED, CKR_SESSION_HANDLE_INVALID, CKR_USER_NOT_LOGGED_IN.

Example: see C VerifyRecover.

♦ C VerifyRecover

```
CK_DEFINE_FUNCTION(CK_RV, C_VerifyRecover)(
   CK_SESSION_HANDLE hSession,
   CK_BYTE_PTR pSignature,
   CK_ULONG ulSignatureLen,
   CK_BYTE_PTR pData,
   CK_ULONG_PTR pulDataLen
);
```

C_VerifyRecover verifies a signature in a single-part operation, where the data is recovered from the signature. *hSession* is the session's handle; *pSignature* points to the signature; *ulSignatureLen* is the length of the signature; *pData* points to the location that receives the recovered data; and *pulDataLen* points to the location that holds the length of the recovered data.

C VerifyRecover uses the convention described in Section 11.2 on producing output.

The verification operation must have been initialized with **C_VerifyRecoverInit**. A call to **C_VerifyRecover** always terminates the active verification operation unless it returns CKR_BUFFER_TOO_SMALL or is a successful call (*i.e.*, one which returns CKR_OK) to determine the length of the buffer needed to hold the recovered data.

A successful call to **C_VerifyRecover** should return either the value CKR_OK (indicating that the supplied signature is valid) or CKR_SIGNATURE_INVALID (indicating that the supplied signature is invalid). If the signature can be seen to be invalid purely on the basis of its length, then CKR_SIGNATURE_LEN_RANGE should be returned. The return codes CKR_SIGNATURE_INVALID and CKR_SIGNATURE_LEN_RANGE have a higher priority than the return code CKR_BUFFER_TOO_SMALL, *i.e.*, if **C_VerifyRecover** is supplied with an invalid signature, it will never return CKR_BUFFER_TOO_SMALL.

Return values: CKR_ARGUMENTS_BAD, CKR_BUFFER_TOO_SMALL, CKR_CRYPTOKI_NOT_INITIALIZED, CKR_DATA_INVALID, CKR_DATA_LEN_RANGE, CKR_DEVICE_ERROR, CKR_DEVICE_MEMORY, CKR_DEVICE_REMOVED, CKR_FUNCTION_CANCELED, CKR_FUNCTION_FAILED, CKR_GENERAL_ERROR, CKR_HOST_MEMORY, CKR_OK, CKR_OPERATION_NOT_INITIALIZED, CKR_SESSION_CLOSED, CKR_SESSION_HANDLE_INVALID, CKR_SIGNATURE_LEN_RANGE, CKR_SIGNATURE_INVALID.

```
CK_SESSION_HANDLE hSession;
CK_OBJECT_HANDLE hKey;
CK_MECHANISM mechanism = {
   CKM_RSA_9796, NULL_PTR, 0
};
```

11.13 Dual-function cryptographic functions

Cryptoki provides the following functions to perform two cryptographic operations "simultaneously" within a session. These functions are provided so as to avoid unnecessarily passing data back and forth to and from a token.

♦ C_DigestEncryptUpdate

```
CK_DEFINE_FUNCTION(CK_RV, C_DigestEncryptUpdate)(
   CK_SESSION_HANDLE hSession,
   CK_BYTE_PTR pPart,
   CK_ULONG ulPartLen,
   CK_BYTE_PTR pEncryptedPart,
   CK_ULONG_PTR pulEncryptedPartLen
);
```

C_DigestEncryptUpdate continues multiple-part digest and encryption operations, processing another data part. *hSession* is the session's handle; *pPart* points to the data part; *ulPartLen* is the length of the data part; *pEncryptedPart* points to the location that receives the digested and encrypted data part; *pulEncryptedPartLen* points to the location that holds the length of the encrypted data part.

C_DigestEncryptUpdate uses the convention described in Section 11.2 on producing output. If a **C_DigestEncryptUpdate** call does not produce encrypted output (because an error occurs, or because *pEncryptedPart* has the value NULL_PTR, or because *pulEncryptedPartLen* is too small to hold the entire encrypted part output), then no plaintext is passed to the active digest operation.

Digest and encryption operations must both be active (they must have been initialized with C_DigestInit and C_EncryptInit, respectively). This function may be called any number of times in succession, and may be interspersed with C_DigestUpdate, C_DigestKey, and C_EncryptUpdate calls (it would be somewhat unusual to intersperse calls to C_DigestEncryptUpdate with calls to C_DigestKey, however).

```
Return values: CKR_ARGUMENTS_BAD, CKR_BUFFER_TOO_SMALL, CKR_CRYPTOKI_NOT_INITIALIZED, CKR_DATA_LEN_RANGE, CKR_DEVICE_ERROR, CKR_DEVICE_MEMORY, CKR_DEVICE_REMOVED, CKR_FUNCTION_CANCELED, CKR_FUNCTION_FAILED, CKR_GENERAL_ERROR, CKR_HOST_MEMORY, CKR_OK, CKR_OPERATION_NOT_INITIALIZED, CKR_SESSION_CLOSED, CKR_SESSION_HANDLE_INVALID.
```

```
#define BUF_SZ 512
CK_SESSION_HANDLE hSession;
CK OBJECT HANDLE hKey;
```

```
CK BYTE iv[8];
CK_MECHANISM digestMechanism = {
 CKM_MD5, NULL_PTR, 0
};
CK_MECHANISM encryptionMechanism = {
  CKM_DES_ECB, iv, sizeof(iv)
};
CK_BYTE encryptedData[BUF_SZ];
CK_ULONG ulEncryptedDataLen;
CK_BYTE digest[16];
CK_ULONG ulDigestLen;
CK_BYTE data[(2*BUF_SZ)+8];
CK RV rv;
int i;
memset(iv, 0, sizeof(iv));
memset(data, 'A', ((2*BUF_SZ)+5));
rv = C_EncryptInit(hSession, &encryptionMechanism, hKey);
if (rv != CKR_OK) {
rv = C_DigestInit(hSession, &digestMechanism);
if (rv != CKR_OK) {
ulEncryptedDataLen = sizeof(encryptedData);
rv = C_DigestEncryptUpdate(
 hSession,
  &data[0], BUF_SZ,
  encryptedData, &ulEncryptedDataLen);
ulEncryptedDataLen = sizeof(encryptedData);
rv = C_DigestEncryptUpdate(
 hSession,
  &data[BUF_SZ], BUF_SZ,
  encryptedData, &ulEncryptedDataLen);
 * The last portion of the buffer needs to be handled
 * separate calls to deal with padding issues in ECB mode
```

```
/* First, complete the digest on the buffer */
rv = C_DigestUpdate(hSession, &data[BUF_SZ*2], 5);
ulDigestLen = sizeof(digest);
rv = C DigestFinal(hSession, digest, &ulDigestLen);
/* Then, pad last part with 3 0x00 bytes, and complete
       encryption */
for(i=0;i<3;i++)
  data[((BUF_SZ*2)+5)+i] = 0x00;
/* Now, get second-to-last piece of ciphertext */
ulEncryptedDataLen = sizeof(encryptedData);
rv = C_EncryptUpdate(
  hSession,
  &data[BUF_SZ*2], 8,
  encryptedData, &ulEncryptedDataLen);
/* Get last piece of ciphertext (should have length 0,
        here) */
ulEncryptedDataLen = sizeof(encryptedData);
rv = C_EncryptFinal(hSession, encryptedData,
        &ulEncryptedDataLen);
```

♦ C DecryptDigestUpdate

```
CK_DEFINE_FUNCTION(CK_RV, C_DecryptDigestUpdate)(
   CK_SESSION_HANDLE hSession,
   CK_BYTE_PTR pEncryptedPart,
   CK_ULONG ulEncryptedPartLen,
   CK_BYTE_PTR pPart,
   CK_ULONG_PTR pulPartLen
);
```

C_DecryptDigestUpdate continues a multiple-part combined decryption and digest operation, processing another data part. *hSession* is the session's handle; *pEncryptedPart* points to the encrypted data part; *ulEncryptedPartLen* is the length of the encrypted data part; *pPart* points to the location that receives the recovered data part; *pulPartLen* points to the location that holds the length of the recovered data part.

C_DecryptDigestUpdate uses the convention described in Section 11.2 on producing output. If a **C_DecryptDigestUpdate** call does not produce decrypted output (because an

<u>119. Functions</u>

error occurs, or because *pPart* has the value NULL_PTR, or because *pulPartLen* is too small to hold the entire decrypted part output), then no plaintext is passed to the active digest operation.

Decryption and digesting operations must both be active (they must have been initialized with C_DecryptInit and C_DigestInit, respectively). This function may be called any number of times in succession, and may be interspersed with C_DecryptUpdate, C_DigestUpdate, and C_DigestKey calls (it would be somewhat unusual to intersperse calls to C_DigestEncryptUpdate with calls to C_DigestKey, however).

Use of **C_DecryptDigestUpdate** involves a pipelining issue that does not arise when using **C_DigestEncryptUpdate**, the "inverse function" of **C_DecryptDigestUpdate**. This is because when **C_DigestEncryptUpdate** is called, precisely the same input is passed to both the active digesting operation and the active encryption operation; however, when **C_DecryptDigestUpdate** is called, the input passed to the active digesting operation is the *output of* the active decryption operation. This issue comes up only when the mechanism used for decryption performs padding.

In particular, envision a 24-byte ciphertext which was obtained by encrypting an 18-byte plaintext with DES in CBC mode with PKCS padding. Consider an application which will simultaneously decrypt this ciphertext and digest the original plaintext thereby obtained.

After initializing decryption and digesting operations, the application passes the 24-byte ciphertext (3 DES blocks) into **C_DecryptDigestUpdate**. **C_DecryptDigestUpdate** returns exactly 16 bytes of plaintext, since at this point, Cryptoki doesn't know if there's more ciphertext coming, or if the last block of ciphertext held any padding. These 16 bytes of plaintext are passed into the active digesting operation.

Since there is no more ciphertext, the application calls **C_DecryptFinal**. This tells Cryptoki that there's no more ciphertext coming, and the call returns the last 2 bytes of plaintext. However, since the active decryption and digesting operations are linked *only* through the **C_DecryptDigestUpdate** call, these 2 bytes of plaintext are *not* passed on to be digested.

A call to **C_DigestFinal**, therefore, would compute the message digest of *the first 16* bytes of the plaintext, not the message digest of the entire plaintext. It is crucial that, before **C_DigestFinal** is called, the last 2 bytes of plaintext get passed into the active digesting operation via a **C_DigestUpdate** call.

Because of this, it is critical that when an application uses a padded decryption mechanism with **C_DecryptDigestUpdate**, it knows exactly how much plaintext has been passed into the active digesting operation. *Extreme caution is warranted when using a padded decryption mechanism with* **C_DecryptDigestUpdate**.

Return values: CKR_ARGUMENTS_BAD, CKR_BUFFER_TOO_SMALL, CKR_CRYPTOKI_NOT_INITIALIZED, CKR_DEVICE_ERROR,

CKR_DEVICE_MEMORY, CKR_DEVICE_REMOVED,
CKR_ENCRYPTED_DATA_INVALID, CKR_ENCRYPTED_DATA_LEN_RANGE,
CKR_FUNCTION_CANCELED, CKR_FUNCTION_FAILED,
CKR_GENERAL_ERROR, CKR_HOST_MEMORY, CKR_OK,
CKR_OPERATION_NOT_INITIALIZED, CKR_SESSION_CLOSED,
CKR_SESSION_HANDLE_INVALID.

```
#define BUF SZ 512
CK_SESSION_HANDLE hSession;
CK OBJECT HANDLE hKey;
CK_BYTE iv[8];
CK_MECHANISM decryptionMechanism = {
  CKM_DES_ECB, iv, sizeof(iv)
CK MECHANISM digestMechanism = {
 CKM MD5, NULL PTR, 0
};
CK_BYTE encryptedData[(2*BUF_SZ)+8];
CK_BYTE digest[16];
CK_ULONG ulDigestLen;
CK BYTE data[BUF SZ];
CK_ULONG ulDataLen, ulLastUpdateSize;
CK_RV rv;
memset(iv, 0, sizeof(iv));
memset(encryptedData, 'A', ((2*BUF_SZ)+8));
rv = C_DecryptInit(hSession, &decryptionMechanism, hKey);
if (rv != CKR OK) {
rv = C_DigestInit(hSession, &digestMechanism);
if (rv != CKR_OK) {
}
ulDataLen = sizeof(data);
rv = C_DecryptDigestUpdate(
  hSession,
  &encryptedData[0], BUF_SZ,
  data, &ulDataLen);
```

```
ulDataLen = sizeof(data);
rv = C_DecryptDigestUpdate(
  hSession,
  &encryptedData[BUF_SZ], BUF_SZ,
  data, &ulDataLen);
/*
 * The last portion of the buffer needs to be handled
        with
 * separate calls to deal with padding issues in ECB mode
/* First, complete the decryption of the buffer */
ulLastUpdateSize = sizeof(data);
rv = C_DecryptUpdate(
 hSession,
  &encryptedData[BUF_SZ*2], 8,
  data, &ulLastUpdateSize);
/* Get last piece of plaintext (should have length 0,
        here) */
ulDataLen = sizeof(data)-ulLastUpdateSize;
rv = C_DecryptFinal(hSession, &data[ulLastUpdateSize],
       &ulDataLen);
if (rv != CKR_OK) {
/* Digest last bit of plaintext */
rv = C_DigestUpdate(hSession, &data[BUF_SZ*2], 5);
if (rv != CKR_OK) {
ulDigestLen = sizeof(digest);
rv = C_DigestFinal(hSession, digest, &ulDigestLen);
if (rv != CKR_OK) {
}
```

♦ C_SignEncryptUpdate

```
CK_DEFINE_FUNCTION(CK_RV, C_SignEncryptUpdate)(
   CK_SESSION_HANDLE hSession,
   CK_BYTE_PTR pPart,
   CK_ULONG ulPartLen,
   CK_BYTE_PTR pEncryptedPart,
   CK_ULONG_PTR pulEncryptedPartLen
);
```

C_SignEncryptUpdate continues a multiple-part combined signature and encryption operation, processing another data part. *hSession* is the session's handle; *pPart* points to the data part; *ulPartLen* is the length of the data part; *pEncryptedPart* points to the location that receives the digested and encrypted data part; and *pulEncryptedPart* points to the location that holds the length of the encrypted data part.

C_SignEncryptUpdate uses the convention described in Section 11.2 on producing output. If a **C_SignEncryptUpdate** call does not produce encrypted output (because an error occurs, or because *pEncryptedPart* has the value NULL_PTR, or because *pulEncryptedPartLen* is too small to hold the entire encrypted part output), then no plaintext is passed to the active signing operation.

Signature and encryption operations must both be active (they must have been initialized with C_SignInit and C_EncryptInit, respectively). This function may be called any number of times in succession, and may be interspersed with C_SignUpdate and C EncryptUpdate calls.

```
Return values: CKR_ARGUMENTS_BAD, CKR_BUFFER_TOO_SMALL, CKR_CRYPTOKI_NOT_INITIALIZED, CKR_DATA_LEN_RANGE, CKR_DEVICE_ERROR, CKR_DEVICE_MEMORY, CKR_DEVICE_REMOVED, CKR_FUNCTION_CANCELED, CKR_FUNCTION_FAILED, CKR_GENERAL_ERROR, CKR_HOST_MEMORY, CKR_OK, CKR_OPERATION_NOT_INITIALIZED, CKR_SESSION_CLOSED, CKR_SESSION_HANDLE_INVALID, CKR_USER_NOT_LOGGED_IN.
```

```
#define BUF_SZ 512

CK_SESSION_HANDLE hSession;
CK_OBJECT_HANDLE hEncryptionKey, hMacKey;
CK_BYTE iv[8];
CK_MECHANISM signMechanism = {
   CKM_DES_MAC, NULL_PTR, 0
};
CK_MECHANISM encryptionMechanism = {
   CKM_DES_ECB, iv, sizeof(iv)
};
CK_BYTE encryptedData[BUF_SZ];
```

```
CK ULONG ulEncryptedDataLen;
CK BYTE MAC[4];
CK_ULONG ulMacLen;
CK_BYTE data[(2*BUF_SZ)+8];
CK_RV rv;
int i;
memset(iv, 0, sizeof(iv));
memset(data, 'A', ((2*BUF_SZ)+5));
rv = C_EncryptInit(hSession, &encryptionMechanism,
       hEncryptionKey);
if (rv != CKR_OK) {
rv = C_SignInit(hSession, &signMechanism, hMacKey);
if (rv != CKR_OK) {
ulEncryptedDataLen = sizeof(encryptedData);
rv = C_SignEncryptUpdate(
  hSession,
  &data[0], BUF SZ,
  encryptedData, &ulEncryptedDataLen);
ulEncryptedDataLen = sizeof(encryptedData);
rv = C_SignEncryptUpdate(
 hSession,
  &data[BUF_SZ], BUF_SZ,
  encryptedData, &ulEncryptedDataLen);
 * The last portion of the buffer needs to be handled
        with
 * separate calls to deal with padding issues in ECB mode
/* First, complete the signature on the buffer */
rv = C_SignUpdate(hSession, &data[BUF_SZ*2], 5);
ulMacLen = sizeof(MAC);
rv = C_SignFinal(hSession, MAC, &ulMacLen);
```

♦ C_DecryptVerifyUpdate

```
CK_DEFINE_FUNCTION(CK_RV, C_DecryptVerifyUpdate)(
   CK_SESSION_HANDLE hSession,
   CK_BYTE_PTR pEncryptedPart,
   CK_ULONG ulEncryptedPartLen,
   CK_BYTE_PTR pPart,
   CK_ULONG_PTR pulPartLen
);
```

C_DecryptVerifyUpdate continues a multiple-part combined decryption and verification operation, processing another data part. *hSession* is the session's handle; *pEncryptedPart* points to the encrypted data; *ulEncryptedPartLen* is the length of the encrypted data; *pPart* points to the location that receives the recovered data; and *pulPartLen* points to the location that holds the length of the recovered data.

C_DecryptVerifyUpdate uses the convention described in Section 11.2 on producing output. If a **C_DecryptVerifyUpdate** call does not produce decrypted output (because an error occurs, or because *pPart* has the value NULL_PTR, or because *pulPartLen* is too small to hold the entire encrypted part output), then no plaintext is passed to the active verification operation.

Decryption and signature operations must both be active (they must have been initialized with C_DecryptInit and C_VerifyInit, respectively). This function may be called any

number of times in succession, and may be interspersed with C_D ecryptUpdate and C_V erifyUpdate calls.

Use of **C_DecryptVerifyUpdate** involves a pipelining issue that does not arise when using **C_SignEncryptUpdate**, the "inverse function" of **C_DecryptVerifyUpdate**. This is because when **C_SignEncryptUpdate** is called, precisely the same input is passed to both the active signing operation and the active encryption operation; however, when **C_DecryptVerifyUpdate** is called, the input passed to the active verifying operation is the *output of* the active decryption operation. This issue comes up only when the mechanism used for decryption performs padding.

In particular, envision a 24-byte ciphertext which was obtained by encrypting an 18-byte plaintext with DES in CBC mode with PKCS padding. Consider an application which will simultaneously decrypt this ciphertext and verify a signature on the original plaintext thereby obtained.

After initializing decryption and verification operations, the application passes the 24-byte ciphertext (3 DES blocks) into **C_DecryptVerifyUpdate**. **C_DecryptVerifyUpdate** returns exactly 16 bytes of plaintext, since at this point, Cryptoki doesn't know if there's more ciphertext coming, or if the last block of ciphertext held any padding. These 16 bytes of plaintext are passed into the active verification operation.

Since there is no more ciphertext, the application calls **C_DecryptFinal**. This tells Cryptoki that there's no more ciphertext coming, and the call returns the last 2 bytes of plaintext. However, since the active decryption and verification operations are linked *only* through the **C_DecryptVerifyUpdate** call, these 2 bytes of plaintext are *not* passed on to the verification mechanism.

A call to **C_VerifyFinal**, therefore, would verify whether or not the signature supplied is a valid signature on *the first 16 bytes of the plaintext*, not on the entire plaintext. It is crucial that, before **C_VerifyFinal** is called, the last 2 bytes of plaintext get passed into the active verification operation via a **C_VerifyUpdate** call.

Because of this, it is critical that when an application uses a padded decryption mechanism with **C_DecryptVerifyUpdate**, it knows exactly how much plaintext has been passed into the active verification operation. *Extreme caution is warranted when using a padded decryption mechanism with C DecryptVerifyUpdate*.

Return values: CKR_ARGUMENTS_BAD, CKR_BUFFER_TOO_SMALL, CKR_CRYPTOKI_NOT_INITIALIZED, CKR_DATA_LEN_RANGE, CKR_DEVICE_ERROR, CKR_DEVICE_MEMORY, CKR_DEVICE_REMOVED, CKR_ENCRYPTED_DATA_INVALID, CKR_ENCRYPTED_DATA_LEN_RANGE, CKR_FUNCTION_CANCELED, CKR_FUNCTION_FAILED, CKR_GENERAL_ERROR, CKR_HOST_MEMORY, CKR_OK, CKR_OPERATION_NOT_INITIALIZED, CKR_SESSION_CLOSED, CKR_SESSION_HANDLE_INVALID.

```
#define BUF_SZ 512
CK_SESSION_HANDLE hSession;
CK_OBJECT_HANDLE hDecryptionKey, hMacKey;
CK BYTE iv[8];
CK_MECHANISM decryptionMechanism = {
  CKM_DES_ECB, iv, sizeof(iv)
};
CK_MECHANISM verifyMechanism = {
 CKM_DES_MAC, NULL_PTR, 0
};
CK_BYTE encryptedData[(2*BUF_SZ)+8];
CK_BYTE MAC[4];
CK_ULONG ulMacLen;
CK_BYTE data[BUF_SZ];
CK_ULONG ulDataLen, ulLastUpdateSize;
CK_RV rv;
memset(iv, 0, sizeof(iv));
memset(encryptedData, 'A', ((2*BUF_SZ)+8));
rv = C_DecryptInit(hSession, &decryptionMechanism,
       hDecryptionKey);
if (rv != CKR OK) {
rv = C_VerifyInit(hSession, &verifyMechanism, hMacKey);
if (rv != CKR_OK) {
ulDataLen = sizeof(data);
rv = C_DecryptVerifyUpdate(
 hSession,
  &encryptedData[0], BUF_SZ,
  data, &ulDataLen);
ulDataLen = sizeof(data);
rv = C_DecryptVerifyUpdate(
 hSession,
  &encryptedData[BUF_SZ], BUF_SZ,
 data, &uldataLen);
```

```
/*
 * The last portion of the buffer needs to be handled
        with
 * separate calls to deal with padding issues in ECB mode
/* First, complete the decryption of the buffer */
ulLastUpdateSize = sizeof(data);
rv = C_DecryptUpdate(
 hSession,
  &encryptedData[BUF_SZ*2], 8,
  data, &ulLastUpdateSize);
/* Get last little piece of plaintext. Should have
        length 0 */
ulDataLen = sizeof(data)-ulLastUpdateSize;
rv = C_DecryptFinal(hSession, &data[ulLastUpdateSize],
        &ulDataLen);
if (rv != CKR_OK) {
}
/* Send last bit of plaintext to verification operation
rv = C_VerifyUpdate(hSession, &data[BUF_SZ*2], 5);
if (rv != CKR_OK) {
rv = C_VerifyFinal(hSession, MAC, ulMacLen);
if (rv == CKR_SIGNATURE_INVALID) {
}
```

11.14 Key management functions

Cryptoki provides the following functions for key management:

♦ C_GenerateKey

```
CK_DEFINE_FUNCTION(CK_RV, C_GenerateKey)(
   CK_SESSION_HANDLE hSession
   CK_MECHANISM_PTR pMechanism,
   CK_ATTRIBUTE_PTR pTemplate,
   CK_ULONG ulCount,
   CK_OBJECT_HANDLE_PTR phKey
);
```

C_GenerateKey generates a secret key or set of domain parameters, creating a new object. *hSession* is the session's handle; *pMechanism* points to the generation mechanism; *pTemplate* points to the template for the new key or set of domain parameters; *ulCount* is the number of attributes in the template; *phKey* points to the location that receives the handle of the new key or set of domain parameters.

If the generation mechanism is for domain parameter generation, the **CKA_CLASS** attribute will have the value CKO_DOMAIN_PARAMETERS; otherwise, it will have the value CKO SECRET KEY.

Since the type of key or domain parameters to be generated is implicit in the generation mechanism, the template does not need to supply a key type. If it does supply a key type which is inconsistent with the generation mechanism, **C_GenerateKey** fails and returns the error code CKR_TEMPLATE_INCONSISTENT. The CKA_CLASS attribute is treated similarly.

If a call to **C_GenerateKey** cannot support the precise template supplied to it, it will fail and return without creating an object.

The object created by a successful call to **C_GenerateKey** will have its **CKA_LOCAL** attribute set to TRUE.

```
Return values: CKR_ARGUMENTS_BAD, CKR_ATTRIBUTE_READ_ONLY, CKR_ATTRIBUTE_TYPE_INVALID, CKR_ATTRIBUTE_VALUE_INVALID, CKR_CRYPTOKI_NOT_INITIALIZED, CKR_DEVICE_ERROR, CKR_DEVICE_MEMORY, CKR_DEVICE_REMOVED, CKR_FUNCTION_CANCELED, CKR_FUNCTION_FAILED, CKR_GENERAL_ERROR, CKR_HOST_MEMORY, CKR_MECHANISM_INVALID, CKR_MECHANISM_PARAM_INVALID, CKR_OK, CKR_OPERATION_ACTIVE, CKR_PIN_EXPIRED, CKR_SESSION_CLOSED, CKR_SESSION_HANDLE_INVALID, CKR_SESSION_READ_ONLY, CKR_TEMPLATE_INCOMPLETE, CKR_TEMPLATE_INCONSISTENT, CKR_TOKEN_WRITE_PROTECTED, CKR_USER_NOT_LOGGED_IN.
```

Example:

```
CK_SESSION_HANDLE hSession;
CK_OBJECT_HANDLE hKey;
CK_MECHANISM mechanism = {
    CKM_DES_KEY_GEN, NULL_PTR, 0
};
CK_RV rv;

.
.
rv = C_GenerateKey(hSession, &mechanism, NULL_PTR, 0, &hKey);
if (rv == CKR_OK) {
    .
.
}
```

♦ C GenerateKeyPair

```
CK_DEFINE_FUNCTION(CK_RV, C_GenerateKeyPair)(
   CK_SESSION_HANDLE hSession,
   CK_MECHANISM_PTR pMechanism,
   CK_ATTRIBUTE_PTR pPublicKeyTemplate,
   CK_ULONG ulPublicKeyAttributeCount,
   CK_ATTRIBUTE_PTR pPrivateKeyTemplate,
   CK_ULONG ulPrivateKeyAttributeCount,
   CK_ULONG ulPrivateKeyAttributeCount,
   CK_OBJECT_HANDLE_PTR phPublicKey,
   CK_OBJECT_HANDLE_PTR phPrivateKey
);
```

C GenerateKeyPair generates a public/private key pair, creating new key objects. hSession is the session's handle; pMechanism points to the key generation mechanism; *pPublicKeyTemplate* template points to the for the public ulPublicKeyAttributeCount is the number of attributes in the public-key template; *pPrivateKeyTemplate* points the template for private to the kev: ulPrivateKeyAttributeCount is the number of attributes in the private-key template; phPublicKey points to the location that receives the handle of the new public key; phPrivateKey points to the location that receives the handle of the new private key.

Since the types of keys to be generated are implicit in the key pair generation mechanism, the templates do not need to supply key types. If one of the templates does supply a key type which is inconsistent with the key generation mechanism, **C_GenerateKeyPair** fails and returns the error code CKR_TEMPLATE_INCONSISTENT. The CKA CLASS attribute is treated similarly.

If a call to **C_GenerateKeyPair** cannot support the precise templates supplied to it, it will fail and return without creating any key objects.

A call to **C_GenerateKeyPair** will never create just one key and return. A call can fail, and create no keys; or it can succeed, and create a matching public/private key pair.

The key objects created by a successful call to C_GenerateKeyPair will have their CKA LOCAL attributes set to TRUE.

Note carefully the order of the arguments to **C_GenerateKeyPair**. The last two arguments do not have the same order as they did in the original Cryptoki Version 1.0 document. The order of these two arguments has caused some unfortunate confusion.

Return values: CKR_ARGUMENTS_BAD, CKR_ATTRIBUTE_READ_ONLY, CKR_ATTRIBUTE_TYPE_INVALID, CKR_ATTRIBUTE_VALUE_INVALID, CKR_ATTRIBUTE_TYPE_INVALID, CKR_ATTRIBUTE_VALUE_INVALID, CKR_CRYPTOKI_NOT_INITIALIZED, CKR_DEVICE_ERROR, CKR_DEVICE_MEMORY, CKR_DEVICE_REMOVED, CKR_DOMAIN_PARAMS_INVALID, CKR_FUNCTION_CANCELED, CKR_FUNCTION_FAILED, CKR_GENERAL_ERROR, CKR_HOST_MEMORY, CKR_MECHANISM_INVALID, CKR_MECHANISM_PARAM_INVALID, CKR_OK, CKR_OPERATION_ACTIVE, CKR_PIN_EXPIRED, CKR_SESSION_CLOSED, CKR_SESSION_HANDLE_INVALID, CKR_SESSION_READ_ONLY, CKR_TEMPLATE_INCOMPLETE, CKR_TEMPLATE_INCONSISTENT, CKR_TOKEN_WRITE_PROTECTED, CKR_USER_NOT_LOGGED_IN.

```
CK_SESSION_HANDLE hSession;
CK_OBJECT_HANDLE hPublicKey, hPrivateKey;
CK MECHANISM mechanism = {
  CKM RSA PKCS KEY PAIR GEN, NULL PTR, 0
};
CK ULONG modulusBits = 768;
CK_BYTE publicExponent[] = { 3 };
CK_BYTE subject[] = {...};
CK_BYTE id[] = {123};
CK_BBOOL true = TRUE;
CK ATTRIBUTE publicKeyTemplate[] = {
  {CKA_ENCRYPT, &true, sizeof(true)},
   CKA_VERIFY, &true, sizeof(true)},
  {CKA_WRAP, &true, sizeof(true)},
  {CKA_MODULUS_BITS, &modulusBits, sizeof(modulusBits)},
  {CKA_PUBLIC_EXPONENT,    publicExponent, sizeof
        (publicExponent)}
CK ATTRIBUTE privateKeyTemplate[] = {
   CKA_TOKEN, &true, sizeof(true)},
  {CKA_PRIVATE, &true, sizeof(true)},
  {CKA_SUBJECT, subject, sizeof(subject)},
  {CKA_ID, id, sizeof(id)},
  {CKA_SENSITIVE, &true, sizeof(true)},
```

```
{CKA_DECRYPT, &true, sizeof(true)},
  {CKA_SIGN, &true, sizeof(true)},
  {CKA_UNWRAP, &true, sizeof(true)}
};
CK_RV rv;

rv = C_GenerateKeyPair(
  hSession, &mechanism,
  publicKeyTemplate, 5,
  privateKeyTemplate, 8,
  &hPublicKey, &hPrivateKey);
if (rv == CKR_OK) {
    .
    .
}
```

♦ C_WrapKey

```
CK_DEFINE_FUNCTION(CK_RV, C_WrapKey)(
   CK_SESSION_HANDLE hSession,
   CK_MECHANISM_PTR pMechanism,
   CK_OBJECT_HANDLE hWrappingKey,
   CK_OBJECT_HANDLE hKey,
   CK_BYTE_PTR pWrappedKey,
   CK_ULONG_PTR pulWrappedKeyLen
);
```

C_WrapKey wraps (*i.e.*, encrypts) a private or secret key. *hSession* is the session's handle; *pMechanism* points to the wrapping mechanism; *hWrappingKey* is the handle of the wrapping key; *hKey* is the handle of the key to be wrapped; *pWrappedKey* points to the location that receives the wrapped key; and *pulWrappedKeyLen* points to the location that receives the length of the wrapped key.

C_WrapKey uses the convention described in Section 11.2 on producing output.

The **CKA_WRAP** attribute of the wrapping key, which indicates whether the key supports wrapping, must be TRUE. The **CKA_EXTRACTABLE** attribute of the key to be wrapped must also be TRUE.

If the key to be wrapped cannot be wrapped for some token-specific reason, despite its having its **CKA_EXTRACTABLE** attribute set to TRUE, then **C_WrapKey** fails with error code CKR_KEY_NOT_WRAPPABLE. If it cannot be wrapped with the specified wrapping key and mechanism solely because of its length, then **C_WrapKey** fails with error code CKR KEY SIZE RANGE.

C WrapKey can be used in the following situations:

• To wrap any secret key with a public key that supports encryption and decryption.

- To wrap any secret key with any other secret key. Consideration must be given to key size and mechanism strength or the token may not allow the operation.
- To wrap a private key with any secret key.

Of course, tokens vary in which types of keys can actually be wrapped with which mechanisms.

To partition the wrapping keys so they can only wrap a subset of extractable keys the attribute CKA_WRAP_TEMPLATE can be used on the wrapping key to specify an attribute set that will be compared against the attributes of the key to be wrapped. If all attributes match according to the C_FindObject rules of attribute matching then the wrap will proceed. The value of this attribute is an attribute template and the size is the number of items in the template_times the size of CK_ATTRIBUTE. If this attribute is not supplied then any template is acceptable. Attributes not present are not checked. If any attribute mismatch occurs on an attempt to wrap a key then the function shall return CKR KEY HANDLE INVALID.

```
Return Values: CKR_ARGUMENTS_BAD, CKR_BUFFER_TOO_SMALL,
CKR_CRYPTOKI_NOT_INITIALIZED, CKR_DEVICE_ERROR,
CKR_DEVICE_MEMORY, CKR_DEVICE_REMOVED,
CKR_FUNCTION_CANCELED, CKR_FUNCTION_FAILED,
CKR_GENERAL_ERROR, CKR_HOST_MEMORY,
CKR_KEY_HANDLE_INVALID, CKR_KEY_NOT_WRAPPABLE,
CKR_KEY_SIZE_RANGE, CKR_KEY_UNEXTRACTABLE,
CKR_MECHANISM_INVALID, CKR_MECHANISM_PARAM_INVALID, CKR_OK,
CKR_OPERATION_ACTIVE, CKR_PIN_EXPIRED, CKR_SESSION_CLOSED,
CKR_SESSION_HANDLE_INVALID, CKR_USER_NOT_LOGGED_IN,
CKR_WRAPPING_KEY_HANDLE_INVALID,
CKR_WRAPPING_KEY_SIZE_RANGE,
CKR_WRAPPING_KEY_TYPE_INCONSISTENT.
```

```
CK_SESSION_HANDLE hSession;
CK_OBJECT_HANDLE hWrappingKey, hKey;
CK_MECHANISM mechanism = {
    CKM_DES3_ECB, NULL_PTR, 0
};
CK_BYTE wrappedKey[8];
CK_ULONG ulWrappedKeyLen;
CK_RV rv;
.
.
.ulWrappedKeyLen = sizeof(wrappedKey);
rv = C_WrapKey(
    hSession, &mechanism,
```

<u>119. Functions</u>

```
hWrappingKey, hKey,
wrappedKey, &ulWrappedKeyLen);
if (rv == CKR_OK) {
   .
   .
}
```

♦ C_UnwrapKey

```
CK_DEFINE_FUNCTION(CK_RV, C_UnwrapKey)(
    CK_SESSION_HANDLE hSession,
    CK_MECHANISM_PTR pMechanism,
    CK_OBJECT_HANDLE hUnwrappingKey,
    CK_BYTE_PTR pWrappedKey,
    CK_ULONG ulWrappedKeyLen,
    CK_ATTRIBUTE_PTR pTemplate,
    CK_ULONG ulAttributeCount,
    CK_OBJECT_HANDLE_PTR phKey
);
```

C_UnwrapKey unwraps (*i.e.* decrypts) a wrapped key, creating a new private key or secret key object. *hSession* is the session's handle; *pMechanism* points to the unwrapping mechanism; *hUnwrappingKey* is the handle of the unwrapping key; *pWrappedKey* points to the wrapped key; *ulWrappedKeyLen* is the length of the wrapped key; *pTemplate* points to the template for the new key; *ulAttributeCount* is the number of attributes in the template; *phKey* points to the location that receives the handle of the recovered key.

The **CKA_UNWRAP** attribute of the unwrapping key, which indicates whether the key supports unwrapping, must be TRUE.

The new key will have the CKA_ALWAYS_SENSITIVE attribute set to FALSE, and the CKA_NEVER_EXTRACTABLE attribute set to FALSE. The CKA_EXTRACTABLE attribute is by default set to TRUE.

Some mechanisms may modify, or attempt to modify. the contents of the pMechanism structure at the same time that the key is unwrapped.

If a call to **C_UnwrapKey** cannot support the precise template supplied to it, it will fail and return without creating any key object.

The key object created by a successful call to C_UnwrapKey will have its CKA_LOCAL attribute set to FALSE.

To partition the unwrapping keys so they can only unwrap a subset of keys the attribute CKA_UNWRAP_TEMPLATE can be used on the unwrapping key to specify an attribute set that will be added to attributes of the key to be unwrapped. If the attributes do not conflict with the user supplied attribute template, in 'pTemplate', then the unwrap will proceed. The value of this attribute is an attribute template and the size is the number of items in the template times the size of CK_ATTRIBUTE. If this attribute is not present

on the unwrapping key then no additional attributes will be added. If any attribute conflict occurs on an attempt to unwrap a key then the function shall return CKR TEMPLATE INCONSISTENT.

```
Return values: CKR ARGUMENTS BAD, CKR ATTRIBUTE READ ONLY,
CKR ATTRIBUTE TYPE INVALID, CKR ATTRIBUTE VALUE INVALID,
CKR BUFFER TOO SMALL, CKR CRYPTOKI NOT INITIALIZED,
CKR DEVICE ERROR, CKR DEVICE MEMORY, CKR DEVICE REMOVED,
CKR DOMAIN PARAMS INVALID, CKR FUNCTION CANCELED.
CKR FUNCTION FAILED, CKR GENERAL ERROR, CKR HOST MEMORY,
CKR MECHANISM INVALID, CKR MECHANISM PARAM INVALID, CKR OK,
CKR OPERATION ACTIVE, CKR PIN EXPIRED, CKR SESSION CLOSED,
CKR SESSION HANDLE INVALID, CKR SESSION READ ONLY,
CKR TEMPLATE INCOMPLETE, CKR TEMPLATE INCONSISTENT,
CKR TOKEN WRITE PROTECTED,
CKR UNWRAPPING KEY HANDLE INVALID,
CKR UNWRAPPING KEY SIZE RANGE,
CKR UNWRAPPING KEY TYPE INCONSISTENT,
CKR USER NOT LOGGED IN, CKR WRAPPED KEY_INVALID,
CKR WRAPPED KEY LEN RANGE.
```

Example:

```
CK_SESSION_HANDLE hSession;
CK_OBJECT_HANDLE hUnwrappingKey, hKey;
CK MECHANISM mechanism = {
  CKM_DES3_ECB, NULL_PTR, 0
};
CK_BYTE wrappedKey[8] = {...};
CK_OBJECT_CLASS keyClass = CKO_SECRET_KEY;
CK_KEY_TYPE keyType = CKK_DES;
CK BBOOL true = TRUE;
CK_ATTRIBUTE template[] = {
  {CKA_CLASS, &keyClass, sizeof(keyClass)},
  {CKA KEY TYPE, &keyType, sizeof(keyType)},
  {CKA_ENCRYPT, &true, sizeof(true)},
  {CKA_DECRYPT, &true, sizeof(true)}
};
CK_RV rv;
rv = C_UnwrapKey(
  hSession, &mechanism, hUnwrappingKey,
  wrappedKey, sizeof(wrappedKey), template, 4, &hKey);
if (rv == CKR OK) {
```

<u>119</u>. <u>Functions</u>

}

♦ C_DeriveKey

```
CK_DEFINE_FUNCTION(CK_RV, C_DeriveKey)(
   CK_SESSION_HANDLE hSession,
   CK_MECHANISM_PTR pMechanism,
   CK_OBJECT_HANDLE hBaseKey,
   CK_ATTRIBUTE_PTR pTemplate,
   CK_ULONG ulattributeCount,
   CK_OBJECT_HANDLE_PTR phKey
);
```

C_DeriveKey derives a key from a base key, creating a new key object. *hSession* is the session's handle; *pMechanism* points to a structure that specifies the key derivation mechanism; *hBaseKey* is the handle of the base key; *pTemplate* points to the template for the new key; *ulAttributeCount* is the number of attributes in the template; and *phKey* points to the location that receives the handle of the derived key.

The values of the CK_SENSITIVE, CK_ALWAYS_SENSITIVE, CK_EXTRACTABLE, and CK_NEVER_EXTRACTABLE attributes for the base key affect the values that these attributes can hold for the newly-derived key. See the description of each particular key-derivation mechanism in Section 11.17.2 for any constraints of this type.

If a call to **C_DeriveKey** cannot support the precise template supplied to it, it will fail and return without creating any key object.

The key object created by a successful call to **C_DeriveKey** will have its **CKA_LOCAL** attribute set to FALSE.

```
Return values: CKR_ARGUMENTS_BAD, CKR_ATTRIBUTE_READ_ONLY, CKR_ATTRIBUTE_TYPE_INVALID, CKR_ATTRIBUTE_VALUE_INVALID, CKR_CRYPTOKI_NOT_INITIALIZED, CKR_DEVICE_ERROR, CKR_DEVICE_MEMORY, CKR_DEVICE_REMOVED, CKR_DOMAIN_PARAMS_INVALID, CKR_FUNCTION_CANCELED, CKR_FUNCTION_FAILED, CKR_GENERAL_ERROR, CKR_HOST_MEMORY, CKR_KEY_HANDLE_INVALID, CKR_KEY_SIZE_RANGE, CKR_KEY_TYPE_INCONSISTENT, CKR_MECHANISM_INVALID, CKR_MECHANISM_PARAM_INVALID, CKR_OK, CKR_OPERATION_ACTIVE, CKR_PIN_EXPIRED, CKR_SESSION_CLOSED, CKR_SESSION_HANDLE_INVALID, CKR_SESSION_READ_ONLY, CKR_TEMPLATE_INCOMPLETE, CKR_TEMPLATE_INCONSISTENT, CKR_TOKEN_WRITE_PROTECTED, CKR_USER_NOT_LOGGED_IN.
```

Example:

CK_SESSION_HANDLE hSession;

```
CK OBJECT HANDLE hPublicKey, hPrivateKey, hKey;
CK_MECHANISM keyPairMechanism = {
  CKM_DH_PKCS_KEY_PAIR_GEN, NULL_PTR, 0
};
CK_BYTE prime[] = {...};
CK_BYTE base[] = {...};
CK BYTE publicValue[128];
CK BYTE otherPublicValue[128];
CK_MECHANISM mechanism = {
  CKM_DH_PKCS_DERIVE, otherPublicValue,
        sizeof(otherPublicValue)
};
CK_ATTRIBUTE pTemplate[] = {
  CKA_VALUE, &publicValue, sizeof(publicValue)}
CK OBJECT CLASS keyClass = CKO SECRET KEY;
CK_KEY_TYPE keyType = CKK_DES;
CK_BBOOL true = TRUE;
CK_ATTRIBUTE publicKeyTemplate[] = {
  {CKA_PRIME, prime, sizeof(prime)},
  {CKA BASE, base, sizeof(base)}
};
CK_ATTRIBUTE privateKeyTemplate[] = {
  {CKA_DERIVE, &true, sizeof(true)}
};
CK_ATTRIBUTE template[] = {
  {CKA CLASS, &keyClass, sizeof(keyClass)},
  {CKA_KEY_TYPE, &keyType, sizeof(keyType)},
  {CKA_ENCRYPT, &true, sizeof(true)},
  {CKA_DECRYPT, &true, sizeof(true)}
};
CK_RV rv;
rv = C GenerateKeyPair(
 hSession, &keyPairMechanism,
  publicKeyTemplate, 2,
  privateKeyTemplate, 1,
  &hPublicKey, &hPrivateKey);
if (rv == CKR_OK) {
  rv = C_GetAttributeValue(hSession, hPublicKey,
        &pTemplate, 1);
  if (rv == CKR_OK) {
    /* Put other guy's public value in otherPublicValue
    rv = C_DeriveKey(
      hSession, &mechanism,
```

<u>119</u>. <u>Functions</u>

```
hPrivateKey, template, 4, &hKey);
if (rv == CKR_OK) {
    .
    .
}
}
```

11.15 Random number generation functions

Cryptoki provides the following functions for generating random numbers:

♦ C SeedRandom

```
CK_DEFINE_FUNCTION(CK_RV, C_SeedRandom)(
   CK_SESSION_HANDLE hSession,
   CK_BYTE_PTR pSeed,
   CK_ULONG ulSeedLen
);
```

C_SeedRandom mixes additional seed material into the token's random number generator. *hSession* is the session's handle; *pSeed* points to the seed material; and *ulSeedLen* is the length in bytes of the seed material.

```
Return values: CKR_ARGUMENTS_BAD, CKR_CRYPTOKI_NOT_INITIALIZED, CKR_DEVICE_ERROR, CKR_DEVICE_MEMORY, CKR_DEVICE_REMOVED, CKR_FUNCTION_CANCELED, CKR_FUNCTION_FAILED, CKR_GENERAL_ERROR, CKR_HOST_MEMORY, CKR_OK, CKR_OPERATION_ACTIVE, CKR_RANDOM_SEED_NOT_SUPPORTED, CKR_RANDOM_NO_RNG, CKR_SESSION_CLOSED, CKR_SESSION_HANDLE INVALID, CKR_USER_NOT_LOGGED_IN.
```

Example: see C GenerateRandom.

♦ C GenerateRandom

```
CK_DEFINE_FUNCTION(CK_RV, C_GenerateRandom)(
   CK_SESSION_HANDLE hSession,
   CK_BYTE_PTR pRandomData,
   CK_ULONG ulRandomLen
);
```

C_GenerateRandom generates random or pseudo-random data. *hSession* is the session's handle; *pRandomData* points to the location that receives the random data; and *ulRandomLen* is the length in bytes of the random or pseudo-random data to be generated.

```
Return values: CKR_ARGUMENTS_BAD, CKR_CRYPTOKI_NOT_INITIALIZED, CKR_DEVICE_ERROR, CKR_DEVICE_MEMORY, CKR_DEVICE_REMOVED, CKR_FUNCTION_CANCELED, CKR_FUNCTION_FAILED, CKR_GENERAL_ERROR, CKR_HOST_MEMORY, CKR_OK, CKR_OPERATION_ACTIVE, CKR_RANDOM_NO_RNG, CKR_SESSION_CLOSED, CKR_SESSION_HANDLE_INVALID, CKR_USER_NOT_LOGGED_IN.
```

Example:

<u>119</u>. <u>Functions</u>

```
CK_SESSION_HANDLE hSession;
CK_BYTE seed[] = {...};
CK_BYTE randomData[] = {...};
CK_RV rv;

.
.
rv = C_SeedRandom(hSession, seed, sizeof(seed));
if (rv != CKR_OK) {
    .
}
rv = C_GenerateRandom(hSession, randomData, sizeof(randomData));
if (rv == CKR_OK) {
    .
}
```

11.16 Parallel function management functions

Cryptoki provides the following functions for managing parallel execution of cryptographic functions. These functions exist only for backwards compatibility.

♦ C GetFunctionStatus

```
CK_DEFINE_FUNCTION(CK_RV, C_GetFunctionStatus)(
   CK_SESSION_HANDLE hSession
);
```

In previous versions of Cryptoki, **C_GetFunctionStatus** obtained the status of a function running in parallel with an application. Now, however, **C_GetFunctionStatus** is a legacy function which should simply return the value CKR FUNCTION NOT PARALLEL.

Return values: CKR_CRYPTOKI_NOT_INITIALIZED, CKR_FUNCTION_FAILED, CKR_FUNCTION_NOT_PARALLEL, CKR_GENERAL_ERROR, CKR_HOST_MEMORY, CKR_SESSION_HANDLE_INVALID, CKR_SESSION_CLOSED.

♦ C_CancelFunction

```
CK_DEFINE_FUNCTION(CK_RV, C_CancelFunction)(
   CK_SESSION_HANDLE hSession
);
```

In previous versions of Cryptoki, **C_CancelFunction** cancelled a function running in parallel with an application. Now, however, **C_CancelFunction** is a legacy function which should simply return the value CKR FUNCTION NOT PARALLEL.

Return values: CKR_CRYPTOKI_NOT_INITIALIZED, CKR_FUNCTION_FAILED, CKR_FUNCTION_NOT_PARALLEL, CKR_GENERAL_ERROR, CKR_HOST_MEMORY, CKR_SESSION_HANDLE_INVALID, CKR_SESSION_CLOSED.

<u>119. Functions</u>

11.17 Callback functions

Cryptoki sessions can use function pointers of type **CK_NOTIFY** to notify the application of certain events.

11.17.1Surrender callbacks

Cryptographic functions (i.e., any functions falling under one of these categories: encryption functions; decryption functions; message digesting functions; signing and MACing functions; functions for verifying signatures and MACs; dual-purpose cryptographic functions; key management functions; random number generation functions) executing in Cryptoki sessions can periodically surrender control to the application who called them if the session they are executing in had a notification callback function associated with it when it was opened. They do this by calling the session's callback with the arguments (hSession, CKN SURRENDER, pApplication), where hSession is the session's handle and pApplication was supplied to C OpenSession when the session was opened. Surrender callbacks should return either the value CKR OK (to indicate that Cryptoki should continue executing the function) or the value CKR CANCEL (to indicate that Cryptoki should abort execution of the function). Of course, before returning one of these values, the callback function can perform some computation, if desired.

A typical use of a surrender callback might be to give an application user feedback during a lengthy key pair generation operation. Each time the application receives a callback, it could display an additional "." to the user. It might also examine the keyboard's activity since the last surrender callback, and abort the key pair generation operation (probably by returning the value CKR CANCEL) if the user hit <ESCAPE>.

A Cryptoki library is not *required* to make *any* surrender callbacks.

11.17.2Vendor-defined callbacks

Library vendors can also define additional types of callbacks. Because of this extension capability, application-supplied notification callback routines should examine each callback they receive, and if they are unfamiliar with the type of that callback, they should immediately give control back to the library by returning with the value CKR_OK.

12 Mechanisms

A mechanism specifies precisely how a certain cryptographic process is to be performed.

The following table shows which Cryptoki mechanisms are supported by different cryptographic operations. For any particular token, of course, a particular operation may well support only a subset of the mechanisms listed. There is also no guarantee that a token which supports one mechanism for some operation supports any other mechanism for any other operation (or even supports that same mechanism for any other operation). For example, even if a token is able to create RSA digital signatures with the CKM_RSA_PKCS mechanism, it may or may not be the case that the same token can also perform RSA encryption with CKM_RSA_PKCS.

Table 3431, Mechanisms vs. Functions

	Functions						
	Encrypt	Sign	SR		Gen.	Wrap	
Mechanism	&	&	&	Digest	Key/	&	Derive
	Decrypt	Verify	$\mathbf{V}\mathbf{R}^1$		Key	Unwrap	
					Pair		
CKM_RSA_PKCS_KEY_PAIR_GEN					✓		
CKM_RSA_X9_31_KEY_PAIR_GEN					✓		
CKM_RSA_PKCS	✓2	√ ²	✓			✓	
CKM_RSA_PKCS_OAEP	✓2					✓	
CKM_RSA_PKCS_PSS		✓²					
CKM_RSA_9796		√ ²	✓				
CKM_RSA_X_509	✓²	√ ²	✓			✓	
CKM_RSA_X9_31		√ ²					
CKM_MD2_RSA_PKCS		✓					
CKM_MD5_RSA_PKCS		✓					
CKM_SHA1_RSA_PKCS		✓					
CKM_SHA256_RSA_PKCS		✓					
CKM_SHA384_RSA_PKCS		✓					
CKM_SHA512_RSA_PKCS		✓					
CKM_RIPEMD128_RSA_PKCS		✓					
CKM_RIPEMD160_RSA_PKCS		✓					
CKM_SHA1_RSA_PKCS_PSS		✓					
CKM_SHA256_RSA_PKCS_PSS		✓					
CKM_SHA384_RSA_PKCS_PSS		✓					
CKM_SHA512_RSA_PKCS_PSS		✓					
CKM_SHA1_RSA_X9_31		✓					
CKM_DSA_KEY_PAIR_GEN					✓		
CKM_DSA_PARAMETER_GEN					✓		
CKM_DSA		√ ²					
CKM_DSA_SHA1		✓					
CKM_FORTEZZA_TIMESTAMP		✓²					
CKM_EC_KEY_PAIR_GEN					✓		
(CKM_ECDSA_KEY_PAIR_GEN)							
CKM_ECDSA		√ ²					
CKM_ECDSA_SHA1		✓					
CKM_ECDH1_DERIVE							✓

Rechanism					Function	18		
CKM_ECDHI_COFACTOR_DERIVE	Mechanism	&	&	&	Digest	Key/	&	Derive
CKM_ECMOV_DERIVE						Pair		
CKM_DIP_RKCS_KEY_PAIR_GEN CKM_DIP_RKCS_KEY_PAIR_GEN CKM_DIP_RKCS_DERIVE CKM_X9_42_DH_KEY_PAIR_GEN CKM_X9_42_DH_KEY_PAIR_GEN CKM_X9_42_DH_DERIVE CKM_X9_42_DH_DERIVE CKM_X9_42_DII_IYBRID_DERIVE CKM_X9_42_DII_IYBRID_DERIVE CKM_X9_42_DII_IYBRID_DERIVE CKM_X9_42_DII_IYBRID_DERIVE CKM_X9_42_DII_IYBRID_DERIVE CKM_X9_42_DII_IYBRID_DERIVE CKM_KEA_KEY_PAIR_GEN CKM_KEA_KEY_PAIR_GEN CKM_KEA_KEY_DERIVE CKM_KEA_KEY_DERIVE CKM_KEA_KEY_DERIVE CKM_KEA_KEY_DERIVE CKM_RC2_ECR CKM_RC2_ECR CKM_RC2_ECR CKM_RC2_ECR CKM_RC2_GEC CKM_RC2_GEC CKM_RC2_GEC CKM_RC2_GEC CKM_RC2_GEC CKM_RC3_GENERAL CKM_RC4 CKM_RC4 CKM_RC4 CKM_RC5_ECB CKM_RC5_ECB CKM_RC5_ECB CKM_RC5_ECB CKM_RC5_ECB CKM_RC5_CEC								
CKM_DH_PKCS_PARAMETER_GEN CKM_DH_PKCS_DERIVE CKM_X9_42_DH_PKCS_PARAMETER_GEN CKM_X62_KCS_PAD CKM_K62_KCS_PAD CKM_K62_KCS_CCS_PAD CKM_K62_CCS_CCS_PAD CKM_K62_CCS_CCS_PAD CKM_K62_CCS_CCS_PAD CKM_K62_CCS_PAD CKM_K62_CCS_PAD CKM_K63_CCS_CCS_PAD CKM_K63_CCS_CCS_PAD CKM_K63_CCS_CCS_PAD CKM_K63_CCS_CCS_PAD CKM_K63_CCS_CCS_PAD CKM_K63_CCS_CCS_PAD CKM_K63_CCS_CCS_PAD CKM_ACS_CCS_CCS_PAD CKM_DCS_CCS_CCS_PAD CKM_DCS_CCS_CCS_PAD CKM_DCS_CCS_CCS_PAD CKM_DCS_CCS_CCS_PAD CKM_DCS_CCS_CCS_PAD CKM_DCS_CCS_CCS_PAD CKM_DCS_CCS_CCS_CCS_PAD CKM_DCSS_CCS_CCS_CCS_CCS_CCS_CCS_CCS_CCS_CC								✓
CKM_DP_RKCS_DERIVE CKM_YSQ_42_DH_PKCS_PARAMETER_GEN CKM_YSQ_42_DH_PKCS_PARAMETER_GEN CKM_YSQ_42_DH_DERIVE CKM_YSQ_42_DH_PKRID_DERIVE CKM_YSQ_42_DH_PKRID_DERIVE CKM_YSQ_42_DH_PKRID_DERIVE CKM_YSQ_42_DH_PKRID_DERIVE CKM_KEA_KEY_DERIVE CKM_KEA_KEY_DERIVE CKM_KEA_KEY_DERIVE CKM_GENERIC_SECRET_KEY_GEN CKM_GENERIC_SECRET_KEY_GEN CKM_RC2_KEY_GEN CKM_RC2_CBC CKM_RC2_CBC CKM_RC2_CBC CKM_RC2_CBC CKM_RC2_CBC CKM_RC2_CBC CKM_RC2_CBC CKM_RC2_CBC CKM_RC3_CBC_PAD CKM_RC3_CBC_PAD CKM_RC4 CKM_RC4_KEY_GEN CKM_RC5_CBC CKM_RC								
CKM_X9_42_DH_KEY_PAIR_GEN						✓		
CKM X9-42 DHI PKCS PARAMETER GEN CKM X9-42 DHI PKCS PARAMETER GEN CKM X9-42 DHI LEBRIVE CKM X9-42 DHI LEBRIVE CKM X9-42 DHI LEBRIVE CKM KEA KEY PAIR GEN CKM KEA KEY PAIR GEN CKM KEA KEY PAIR GEN CKM GENERIC SECRET KEY GEN CKM RC2 CBC CKM RC4 CBC CKM RC5 CBC CKM RC5 CBC CKM RC5 CBC CKM RC5 FCB CKM RC5 FCB CKM RC5 CBC CKM RC5								✓
CKM X9, 42 DH, DERIVE CKM X9, 42 DH, EPRIVE CKM X9, 42 DH, EPRIVE CKM X9, 42 DH, EPRIVE CKM KEA KEY_PAIR_GEN CKM KEA KEY_PAIR_GEN CKM KEA KEY_DERIVE CKM GENERIC_SECRET_KEY_GEN CKM RC2_KEY_GEN CKM RC2_KEY_GEN CKM_RC2_CBC CKM RC2_CBC_PAD CKM_RC2_DRC_PAD CKM_RC3_KEY_GEN CKM_RC5_CBC CKM_RC5_C								
CKM_X9_42_DH_HYBRID_DERIVE / CKM_X9_42_DH_HYBRID_DERIVE / CKM_KBA_KEY_PAIR_GEN / CKM_KEA_KEY_DERIVE / CKM_GENERIC_SECRET_KEY_GEN / CKM_RC2_KEY_GEN / CKM_RC2_CBC / CKM_RC2_CBC / CKM_RC2_CBC_PAD / CKM_RC2_MAC_GENERAL / CKM_RC2_MAC / CKM_RC4_KEY_GEN / CKM_RC4_KEY_GEN / CKM_RC4_KEY_GEN / CKM_RC4_KEY_GEN / CKM_RC5_KEY_GEN / CKM_RC5_KEY_GEN / CKM_RC5_CBC / CKM_RC5_CBC / CKM_RC5_CBC / CKM_RC5_CBC / CKM_RC5_CBC / CKM_RC5_GAC / CKM_RC5_MAC / CKM_RC5_MAC / CKM_RC5_MAC / CKM_AES_CBC / CKM_AES_CBC / CKM_AES_CBC /						✓		
CKM_X0_32_MOV_DERIVE CKM_KEA_KEY_PAIR_GEN CKM_KEA_KEY_DERIVE CKM_GENERIC_SECRET_KEY_GEN CKM_RC2_KEY_GEN CKM_RC2_CECB CKM_RC2_CBC_PAD CKM_RC2_GEN_PAD CKM_RC2_MAC_GENERAL CKM_RC2_MAC CKM_RC3_KEY_GEN CKM_RC4_KEY_GEN CKM_RC5_KEY_GEN CKM_RC5_KEY_GEN CKM_RC5_CBC CKM_RC5_CBC CKM_RC5_CBC CKM_RC5_CBC CKM_RC5_CBC CKM_RC5_MAC_GENERAL CKM_RC5_MAC_GENERAL CKM_AES_CBC CKM_AES_CBC CKM_AES_CBC CKM_AES_CBC CKM_AES_CBC CKM_AES_CBC CKM_AES_MAC CKM_AES_MAC CKM_DES_CBC								
CKM_KEA_KEY_PAIR_GEN CKM_KEA_KEY_PAIR_GEN CKM_KEA_KEY_DERIVE CKM_GENERIC_SECRET_KEY_GEN CKM_RC2_ECB CKM_RC2_CBC CKM_RC2_CBC CKM_RC2_CBC CKM_RC2_MAC_GENERAL CKM_RC2_MAC_GENERAL CKM_RC4_KEY_GEN CKM_RC4_KEY_GEN CKM_RC5_CBC_PAD CKM_RC5_KEY_GEN CKM_RC5_CBC CKM_RC5_CBC_PAD CKM_RC5_CBC_PAD CKM_RC5_CBC_PAD CKM_RC5_CBC_PAD CKM_RC5_CBC_PAD CKM_RC5_CBC_PAD CKM_RC5_CBC_PAD CKM_RC5_CBC_PAD CKM_AC5_CBC_PAD CKM_CC5_CBC_PAD CKM_DES_CBC_CBC_CCM_CCM_CCM_CCC_CCC_CCM_CCC_CCM_CCC_CCC_CCM_CCC_CCC_CCC_CCC_CCM_CCCC								
CKM_KEA_KEY_DERIVE / CKM_GENERIC_SECRET_KEY_GEN / CKM_RC2_KEY_GEN / CKM_RC2_CBC / CKM_RC2_CBC / CKM_RC2_CBC / CKM_RC2_DEC_PAD / CKM_RC2_MAC_GENERAL / CKM_RC2_MAC / CKM_RC3_MAC / CKM_RC4_KEY_GEN / CKM_RC5_KEY_GEN / CKM_RC5_ECB / CKM_RC5_ECB / CKM_RC5_GEC / CKM_RC5_MAC / CKM_RC5_MAC / CKM_RC5_MAC / CKM_RC5_MAC / CKM_RC5_MAC / CKM_AES_ECB / CKM_AES_ECB / CKM_AES_ECB / CKM_AES_ECB / CKM_AES_ECB / CKM_AES_ECB / CKM_AES_BCBC / CKM_AES_BCBC / CKM_DES_CBC / CKM_DES_AEC / </td <td></td> <td></td> <td></td> <td></td> <td></td> <td></td> <td></td> <td>✓</td>								✓
CKM_GENERIC SECRET_KEY_GEN / CKM_RC2_ECB / CKM_RC2_ECB / CKM_RC2_CBC / CKM_RC2_CBC PAD / CKM_RC2_MAC_GENERAL / CKM_RC2_MAC / CKM_RC4_KEY_GEN / CKM_RC4_KEY_GEN / CKM_RC5_ECB / CKM_RC5_BCB / CKM_RC5_MAC / CKM_RC5_MAC / CKM_AES_ECB / CKM_AES_ECB / CKM_AES_CBC / CKM_AES_MAC_GENERAL / CKM_AES_MAC / CKM_AES_MAC / CKM_AES_MAC / CKM_DES_ECB / CKM_DES_ECB /						✓		
CKM_RC2_KEY_GEN Y CKM_RC2_CBC Y CKM_RC2_CBC Y CKM_RC2_CBC_PAD Y CKM_RC2_MC2_GENERAL Y CKM_RC2_MAC Y CKM_RC2_MAC Y CKM_RC4_GEN Y CKM_RC4_GEN Y CKM_RC5_ECB Y CKM_RC5_ECB Y CKM_RC5_ECB Y CKM_RC5_CBC_PAD Y CKM_RC5_GEN_PAD Y CKM_RC5_MAC Y CKM_RC5_MAC Y CKM_AES_ECB Y CKM_AES_ECB Y CKM_AES_ECB Y CKM_AES_ECB Y CKM_AES_ECB Y CKM_AES_BCB Y CKM_AES_BCB Y CKM_AES_MAC Y CKM_AES_MAC Y CKM_AES_MAC Y CKM_DES_REY_GEN Y CKM_DES_REY_GEN Y CKM_DES_MAC Y CKM_DES_MAC Y								✓
CKM_RC2_ECB V V CKM_RC2_CBC V V CKM_RC2_GBC_PAD V V CKM_RC2_MAC_GENERAL V V CKM_RC2_MAC V V CKM_RC3_MC V V CKM_RC4_KEY_GEN V V CKM_RC5_KEY_GEN V V CKM_RC5_CBC V V CKM_RC5_CBC V V CKM_RC5_CBC_PAD V V CKM_RC5_CBC_PAD V V CKM_RC5_MAC_GENERAL V V CKM_RC5_MAC_GENERAL V V CKM_AES_EY_GEN V V CKM_AES_EY_GEN V V CKM_AES_CBC V V CKM_AES_CBC V V CKM_AES_MAC V V CKM_AES_MAC V V CKM_DES_MAC V V CKM_DES_CBC V V CKM_DES_CBC V V								
CKM_RC2_CBC V V CKM_RC2_CBC_PAD V V CKM_RC2_MAC_GENERAL V V CKM_RC2_MAC V V CKM_RC4_KEY_GEN V V CKM_RC4_KEY_GEN V V CKM_RC5_EBC V V CKM_RC5_CBC V V CKM_RC5_CBC_PAD V V CKM_RC5_MAC_GENERAL V V CKM_RC5_MAC V V CKM_RC5_MAC V V CKM_AES_ECB V V CKM_AES_ECB V V CKM_AES_MAC V V CKM_AES_ECB V V CKM_AES_ECB V V CKM_AES_CBC V V CKM_AES_CBC V V CKM_AES_MAC V V CKM_AES_MAC V V CKM_DES_KEY_GEN V V CKM_DES_CBC_PAD V V CKM_D						✓		
CKM_RC2_CBC_PAD ✓ CKM_RC2_MAC_GENERAL ✓ CKM_RC2_MAC ✓ CKM_RC4_KEY_GEN ✓ CKM_RC4 ✓ CKM_RC5_KEY_GEN ✓ CKM_RC5_ECB ✓ CKM_RC5_CBC ✓ CKM_RC5_MAC_GENERAL ✓ CKM_RC5_MAC ✓ CKM_RC5_MAC ✓ CKM_AES_KEY_GEN ✓ CKM_AES_CBC ✓ CKM_AES_CBC ✓ CKM_AES_CBC ✓ CKM_AES_CBC ✓ CKM_AES_CBC ✓ CKM_AES_CBC ✓ CKM_AES_CBC_PAD ✓ CKM_AES_MAC ✓ CKM_DES_KEY_GEN ✓ CKM_DES_CBC ✓ CKM_DES_CBC ✓ CKM_DES_CBC ✓ CKM_DES_CBC_PAD ✓ CKM_DES_MAC_GENERAL ✓ CKM_DES_MAC_GENERAL ✓ CKM_DES_KEY_GEN ✓ CKM_DES_AEY_GEN ✓ CKM_DES_AEY_GEN ✓ CKM_DES_AEY_GEN ✓	CKM_RC2_ECB	✓					✓	
CKM_RC2_MAC	CKM_RC2_CBC	✓					✓	
CKM_RC2_MAC	CKM_RC2_CBC_PAD	✓					✓	
CKM_RC4_KEY_GEN	CKM_RC2_MAC_GENERAL		✓					
CKM_RC4 / / CKM_RC5_KEY_GEN / / CKM_RC5_CBC / / CKM_RC5_CBC_PAD / / CKM_RC5_MAC_GENERAL / / CKM_RC5_MAC_GENERAL / / CKM_RC5_MAC / / CKM_RC5_MAC / / CKM_AES_KEY_GEN / / CKM_AES_CBC / / CKM_AES_CBC_PAD / / CKM_AES_MAC_GENERAL / / CKM_AES_MAC_GENERAL / / CKM_AES_MAC_GENERAL / / CKM_DES_KEY_GEN / / CKM_DES_CBC / / / CKM_DES_CBC_PAD / / / CKM_DES_MAC_GENERAL / / / CKM_DES_MAC_GENERAL / / / CKM_DES_MAC_GENERAL / / / CKM_DES_MAC_GENERAL / / / CKM_DES_AKEY_GEN / / / CKM_DES_AKEY_GEN /	CKM_RC2_MAC		✓					
CKM_RC5_KEY_GEN ✓ CKM_RC5_ECB ✓ CKM_RC5_CBC ✓ CKM_RC5_CBC_PAD ✓ CKM_RC5_MAC_GENERAL ✓ CKM_RC5_MAC ✓ CKM_RC5_MAC ✓ CKM_AES_KEY_GEN ✓ CKM_AES_ECB ✓ CKM_AES_CBC ✓ CKM_AES_CBC_PAD ✓ CKM_AES_MAC_GENERAL ✓ CKM_AES_MAC ✓ CKM_DES_KEY_GEN ✓ CKM_DES_CBC ✓ CKM_DES_CBC ✓ CKM_DES_CBC ✓ CKM_DES_CBC ✓ CKM_DES_CBC_PAD ✓ CKM_DES_MAC_GENERAL ✓ CKM_DES_MAC_GENERAL ✓ CKM_DES_KEY_GEN ✓ CKM_DES_KEY_GEN ✓ CKM_DES_CBC ✓ CKM_DES_CBC ✓ CKM_DES_ACBC ✓ CKM_DES_ACBC ✓ CKM_DES_ACBC ✓ CKM_DES_ACBC ✓ CKM_DES_ACBC	CKM_RC4_KEY_GEN					✓		
CKM_RCS_ECB Y <td< td=""><td>CKM_RC4</td><td>✓</td><td></td><td></td><td></td><td></td><td></td><td></td></td<>	CKM_RC4	✓						
CKM_RCS_CBC ✓ ✓ CKM_RCS_CBC_PAD ✓ ✓ CKM_RCS_MAC_GENERAL ✓ ✓ CKM_RCS_MAC ✓ ✓ CKM_AES_KEY_GEN ✓ ✓ CKM_AES_ECB ✓ ✓ CKM_AES_CBC_PAD ✓ ✓ CKM_AES_CBC_PAD ✓ ✓ CKM_AES_MAC_GENERAL ✓ ✓ CKM_AES_MAC ✓ ✓ CKM_DES_EXP_GEN ✓ ✓ CKM_DES_ECB ✓ ✓ CKM_DES_CBC ✓ ✓ CKM_DES_CBC_PAD ✓ ✓ CKM_DES_CBC_PAD ✓ ✓ CKM_DES_MAC_GENERAL ✓ ✓ CKM_DES_MAC_GENERAL ✓ ✓ CKM_DES_KEY_GEN ✓ ✓ CKM_DES_KEY_GEN ✓ ✓ CKM_DES_CBC_PAD ✓ ✓ CKM_DES_CBC_PAD ✓ ✓ CKM_DES_CBC_PAD ✓ ✓ CKM_DES_MAC_GENERAL ✓	CKM_RC5_KEY_GEN					✓		
CKM_RCS_CBC_PAD Y CKM_RCS_MAC_GENERAL Y CKM_RCS_MAC Y CKM_RES_MEY_GEN Y CKM_AES_ECB Y CKM_AES_CBC Y CKM_AES_CBC_PAD Y CKM_AES_MAC_GENERAL Y CKM_AES_MAC_GENERAL Y CKM_DES_ECB Y CKM_DES_ECB Y CKM_DES_CBC_PAD Y CKM_DES_CBC_PAD Y CKM_DES_MAC_GENERAL Y CKM_DES_MAC_GENERAL Y CKM_DES_MAC_GENERAL Y CKM_DES_MAC_GENERAL Y CKM_DES_AEY_GEN Y CKM_DES_AEY_GEN Y CKM_DES3_ECB Y CKM_DES3_CBC_PAD Y CKM_DES3_CBC_PAD Y CKM_DES3_MAC_GENERAL Y CKM_DES3_MAC_GENERAL Y CKM_DES3_MAC Y	CKM_RC5_ECB	✓					✓	
CKM_RCS_MAC_GENERAL / CKM_RCS_MAC / CKM_AES_KEY_GEN / CKM_AES_ECB / CKM_AES_CBC / CKM_AES_CBC_PAD / CKM_AES_MAC_GENERAL / CKM_AES_MAC_GENERAL / CKM_DES_KEY_GEN / CKM_DES_ECB / CKM_DES_CBC / CKM_DES_CBC_PAD / CKM_DES_MAC_GENERAL / CKM_DES_MAC_GENERAL / CKM_DES_AEY_GEN / CKM_DES_KEY_GEN / CKM_DES3_KEY_GEN / CKM_DES3_CBC / CKM_DES3_CBC_PAD / CKM_DES3_MAC_GENERAL / CKM_DES3_MAC_GENERAL / CKM_DES3_MAC / CKM_DES3_MAC /	CKM_RC5_CBC	✓					✓	
CKM_RC5_MAC	CKM_RC5_CBC_PAD	✓					✓	
CKM_AES_KEY_GEN ✓ CKM_AES_ECB ✓ CKM_AES_CBC ✓ CKM_AES_CBC_PAD ✓ CKM_AES_MAC_GENERAL ✓ CKM_AES_MAC ✓ CKM_DES_KEY_GEN ✓ CKM_DES_CBC ✓ CKM_DES_CBC_PAD ✓ CKM_DES_MAC_GENERAL ✓ CKM_DES_MAC ✓ CKM_DES3_KEY_GEN ✓ CKM_DES3_ECB ✓ CKM_DES3_CBC ✓ CKM_DES3_CBC ✓ CKM_DES3_CBC ✓ CKM_DES3_CBC ✓ CKM_DES3_MAC_GENERAL ✓ CKM_DES3_CBC_PAD ✓ CKM_DES3_MAC_GENERAL ✓ CKM_DES3_MAC_GENERAL ✓ CKM_DES3_MAC_GENERAL ✓ CKM_DES3_MAC ✓ CKM_CAST_KEY_GEN ✓	CKM_RC5_MAC_GENERAL		✓					
CKM_AES_ECB / CKM_AES_CBC / CKM_AES_CBC_PAD / CKM_AES_CBC_PAD / CKM_AES_MAC_GENERAL / CKM_AES_MAC / CKM_DES_KEY_GEN / CKM_DES_ECB / CKM_DES_CBC_PAD / CKM_DES_CBC_PAD / CKM_DES_MAC_GENERAL / CKM_DES_MAC / CKM_DES_KEY_GEN / CKM_DES3_KEY_GEN / CKM_DES3_CBC / CKM_DES3_CBC / CKM_DES3_CBC_PAD / CKM_DES3_MAC_GENERAL / CKM_DES3_MAC_GENERAL / CKM_DES3_MAC_GENERAL / CKM_DES3_MAC_GENERAL / CKM_DES3_MAC_GENERAL / CKM_CAST_KEY_GEN /	CKM_RC5_MAC		✓					
CKM_AES_CBC ✓ ✓ CKM_AES_CBC_PAD ✓ ✓ CKM_AES_MAC_GENERAL ✓ ✓ CKM_AES_MAC ✓ ✓ CKM_DES_KEY_GEN ✓ ✓ CKM_DES_ECB ✓ ✓ CKM_DES_CBC_PAD ✓ ✓ CKM_DES_CBC_PAD ✓ ✓ CKM_DES_MAC_GENERAL ✓ ✓ CKM_DES_MAC ✓ ✓ CKM_DES3_KEY_GEN ✓ ✓ CKM_DES3_ECB ✓ ✓ CKM_DES3_CBC ✓ ✓ CKM_DES3_CBC_PAD ✓ ✓ CKM_DES3_MAC_GENERAL ✓ ✓ CKM_DES3_MAC ✓ ✓ CKM_CAST_KEY_GEN ✓ ✓	CKM_AES_KEY_GEN					✓		
CKM_AES_CBC_PAD ✓ CKM_AES_MAC_GENERAL ✓ CKM_AES_MAC ✓ CKM_DES_KEY_GEN ✓ CKM_DES_ECB ✓ CKM_DES_CBC ✓ CKM_DES_CBC_PAD ✓ CKM_DES_MAC_GENERAL ✓ CKM_DES_MAC ✓ CKM_DES_KEY_GEN ✓ CKM_DES3_KEY_GEN ✓ CKM_DES3_CBC ✓ CKM_DES3_CBC ✓ CKM_DES3_CBC_PAD ✓ CKM_DES3_CBC_PAD ✓ CKM_DES3_MAC_GENERAL ✓ CKM_DES3_MAC_GENERAL ✓ CKM_DES3_MAC_GENERAL ✓ CKM_CAST_KEY_GEN ✓	CKM_AES_ECB	✓					✓	
CKM_AES_MAC_GENERAL ✓ CKM_AES_MAC ✓ CKM_DES_KEY_GEN ✓ CKM_DES_CBC ✓ CKM_DES_CBC_PAD ✓ CKM_DES_MAC_GENERAL ✓ CKM_DES_MAC ✓ CKM_DES_KEY_GEN ✓ CKM_DES3_KEY_GEN ✓ CKM_DES3_CBC ✓ CKM_DES3_CBC ✓ CKM_DES3_CBC_PAD ✓ CKM_DES3_MAC_GENERAL ✓ CKM_DES3_MAC_GENERAL ✓ CKM_DES3_MAC_GENERAL ✓ CKM_DES3_MAC_GENERAL ✓ CKM_DES3_MAC ✓ CKM_CAST_KEY_GEN ✓	CKM_AES_CBC	✓					✓	
CKM_AES_MAC ✓ CKM_DES_KEY_GEN ✓ CKM_DES_ECB ✓ CKM_DES_CBC ✓ CKM_DES_CBC_PAD ✓ CKM_DES_MAC_GENERAL ✓ CKM_DES_MAC ✓ CKM_DES2_KEY_GEN ✓ CKM_DES3_KEY_GEN ✓ CKM_DES3_CBC ✓ CKM_DES3_CBC ✓ CKM_DES3_CBC_PAD ✓ CKM_DES3_MAC_GENERAL ✓ CKM_DES3_MAC ✓ CKM_CAST_KEY_GEN ✓	CKM_AES_CBC_PAD	✓					✓	
CKM_DES_KEY_GEN ✓ CKM_DES_ECB ✓ CKM_DES_CBC ✓ CKM_DES_CBC_PAD ✓ CKM_DES_MAC_GENERAL ✓ CKM_DES_MAC ✓ CKM_DES2_KEY_GEN ✓ CKM_DES3_KEY_GEN ✓ CKM_DES3_CBC ✓ CKM_DES3_CBC_PAD ✓ CKM_DES3_MAC_GENERAL ✓ CKM_DES3_MAC ✓ CKM_CAST_KEY_GEN ✓	CKM_AES_MAC_GENERAL		✓					
CKM_DES_ECB ✓ ✓ CKM_DES_CBC ✓ ✓ CKM_DES_CBC_PAD ✓ ✓ CKM_DES_MAC_GENERAL ✓ ✓ CKM_DES_MAC ✓ ✓ CKM_DES2_KEY_GEN ✓ ✓ CKM_DES3_KEY_GEN ✓ ✓ CKM_DES3_ECB ✓ ✓ CKM_DES3_CBC ✓ ✓ CKM_DES3_CBC_PAD ✓ ✓ CKM_DES3_MAC_GENERAL ✓ ✓ CKM_DES3_MAC ✓ ✓ CKM_CAST_KEY_GEN ✓ ✓	CKM_AES_MAC		√					
CKM_DES_CBC ✓ ✓ CKM_DES_CBC_PAD ✓ ✓ CKM_DES_MAC_GENERAL ✓ ✓ CKM_DES_MAC ✓ ✓ CKM_DES2_KEY_GEN ✓ ✓ CKM_DES3_KEY_GEN ✓ ✓ CKM_DES3_ECB ✓ ✓ CKM_DES3_CBC ✓ ✓ CKM_DES3_CBC_PAD ✓ ✓ CKM_DES3_MAC_GENERAL ✓ ✓ CKM_DES3_MAC ✓ ✓ CKM_CAST_KEY_GEN ✓ ✓						✓		
CKM_DES_CBC_PAD ✓ CKM_DES_MAC_GENERAL ✓ CKM_DES_MAC ✓ CKM_DES2_KEY_GEN ✓ CKM_DES3_KEY_GEN ✓ CKM_DES3_ECB ✓ CKM_DES3_CBC ✓ CKM_DES3_CBC_PAD ✓ CKM_DES3_MAC_GENERAL ✓ CKM_DES3_MAC ✓ CKM_CAST_KEY_GEN ✓	CKM_DES_ECB	√					✓	
CKM_DES_MAC_GENERAL ✓ CKM_DES_MAC ✓ CKM_DES2_KEY_GEN ✓ CKM_DES3_KEY_GEN ✓ CKM_DES3_ECB ✓ CKM_DES3_CBC ✓ CKM_DES3_CBC_PAD ✓ CKM_DES3_MAC_GENERAL ✓ CKM_DES3_MAC ✓ CKM_CAST_KEY_GEN ✓	CKM_DES_CBC	✓					✓	
CKM_DES_MAC ✓ CKM_DES2_KEY_GEN ✓ CKM_DES3_KEY_GEN ✓ CKM_DES3_ECB ✓ CKM_DES3_CBC ✓ CKM_DES3_CBC_PAD ✓ CKM_DES3_MAC_GENERAL ✓ CKM_DES3_MAC ✓ CKM_CAST_KEY_GEN ✓	CKM_DES_CBC_PAD	√					✓	
CKM_DES2_KEY_GEN ✓ CKM_DES3_KEY_GEN ✓ CKM_DES3_ECB ✓ CKM_DES3_CBC ✓ CKM_DES3_CBC_PAD ✓ CKM_DES3_MAC_GENERAL ✓ CKM_DES3_MAC ✓ CKM_CAST_KEY_GEN ✓			✓					
CKM_DES3_KEY_GEN ✓ CKM_DES3_ECB ✓ CKM_DES3_CBC ✓ CKM_DES3_CBC_PAD ✓ CKM_DES3_MAC_GENERAL ✓ CKM_DES3_MAC ✓ CKM_CAST_KEY_GEN ✓	CKM_DES_MAC		✓					
CKM_DES3_ECB ✓ ✓ CKM_DES3_CBC ✓ ✓ CKM_DES3_CBC_PAD ✓ ✓ CKM_DES3_MAC_GENERAL ✓ ✓ CKM_DES3_MAC ✓ ✓ CKM_CAST_KEY_GEN ✓ ✓	CKM_DES2_KEY_GEN					✓		
CKM_DES3_CBC ✓ CKM_DES3_CBC_PAD ✓ CKM_DES3_MAC_GENERAL ✓ CKM_DES3_MAC ✓ CKM_CAST_KEY_GEN ✓	CKM_DES3_KEY_GEN					✓		
CKM_DES3_CBC_PAD ✓ CKM_DES3_MAC_GENERAL ✓ CKM_DES3_MAC ✓ CKM_CAST_KEY_GEN ✓	CKM_DES3_ECB	✓					✓	
CKM_DES3_MAC_GENERAL ✓ CKM_DES3_MAC ✓ CKM_CAST_KEY_GEN ✓	CKM_DES3_CBC	✓					✓	
CKM_DES3_MAC ✓ CKM_CAST_KEY_GEN ✓	CKM_DES3_CBC_PAD	√					✓	
CKM_CAST_KEY_GEN	CKM_DES3_MAC_GENERAL		✓					
CHAILCHOT_HET_GEAV	CKM_DES3_MAC		√	İ				
CKM CAST ECB	CKM_CAST_KEY_GEN			İ		√		
	CKM_CAST_ECB	✓					✓	

				Function	18			
	Encrypt Sign SR Gen. Wrap							
Mechanism	&	&	&	Digest	Key/	&	Derive	
	Decrypt	Verify	$\mathbf{V}\mathbf{R}^1$		Key	Unwrap		
					Pair			
CKM_CAST_CBC	✓					✓		
CKM_CAST_CBC_PAD	✓					✓		
CKM_CAST_MAC_GENERAL		✓						
CKM_CAST_MAC		✓						
CKM_CAST3_KEY_GEN					✓			
CKM_CAST3_ECB	✓					✓		
CKM_CAST3_CBC	✓					✓		
CKM_CAST3_CBC_PAD	✓					✓		
CKM_CAST3_MAC_GENERAL		✓						
CKM_CAST3_MAC		✓						
CKM_CAST128_KEY_GEN					✓			
(CKM_CAST5_KEY_GEN)								
CKM_CAST128_ECB (CKM_CAST5_ECB)	✓					√		
CKM_CAST128_CBC (CKM_CAST5_CBC)	✓					√		
CKM_CAST128_CBC_PAD	✓					✓		
(CKM_CAST5_CBC_PAD)		✓						
CKM_CAST128_MAC_GENERAL (CKM_CAST5_MAC_GENERAL)		•						
CKM CAST128 MAC (CKM CAST5 MAC)		√						
CKM_IDEA_KEY_GEN					√			
CKM_IDEA_ECB	√					√		
CKM_IDEA_CBC	√					√		
CKM_IDEA_CBC_PAD	√					√		
CKM_IDEA_MAC_GENERAL		✓						
CKM_IDEA_MAC		√						
CKM_CDMF_KEY_GEN					√			
CKM_CDMF_ECB	✓					✓		
CKM_CDMF_CBC	✓					✓		
CKM CDMF CBC PAD	✓					✓		
CKM CDMF MAC GENERAL		√						
CKM CDMF MAC		✓						
CKM_DES_ECB_ENCRYPT_DATA							√	
CKM DES CBC ENCRYPT DATA							✓	
CKM DES3 ECB ENCRYPT DATA							√	
CKM DES3 CBC ENCRYPT DATA							√	
CKM_AES_ECB_ENCRYPT_DATA			 				√	
CKM_AES_CBC_ENCRYPT_DATA				1			√	
CKM_SKIPJACK_KEY_GEN				 	✓			
CKM SKIPJACK ECB64	✓			1				
CKM SKIPJACK CBC64	✓			 				
CKM SKIPJACK OFB64	✓			 				
CKM_SKIPJACK_CFB64	✓		 					
CKM_SKIPJACK_CFB32	✓			1				
CKM_SKIPJACK_CFB16	√		-					
CKM_SKIPJACK_CFB8	√		-					
CKM_SKIPJACK_WRAP						√		
CKM_SKIPJACK_WRAI						√ ·		
CKM_SKIPJACK_RELAYX			 			√ ³		
CKM_DKH JACK_KLLATA				L		•		

Encrypt					Function	ns		
Decrypt Verify VR		Encrypt	Sign	SR		Gen.	Wrap	
CKM_BATON_ECB128 CKM_BATON_ECB96 CKM_BATON_CBC128 CKM_BATON_CBC128 CKM_BATON_CBC128 CKM_BATON_CBC128 CKM_BATON_SHUFFLE CKM_BATON_WRAP CKM_JUNIPER_KBY_GEN CKM_JUNIPER_CBC128 CKM_MD2_CCMM_JUNIPER_CBC128 CCMM_JUNIPER_CBC128 CCMM_JUNIPER_CBC128 CCM_JUNIPER_CBC128 CCM_JUNIPER_CCC128 CCM_JUNIPER_CBC128 CCM_JUNIPER_CBC128 CCM_JUNIPER_CBC128 CCM_JUNIPER_CBC128 CCM_JUNIPER_CBC128 CCM_JUNIPER_CBC128 C	Mechanism				Digest	Key		Derive
CKM BATON_ECB96	CKM_BATON_KEY_GEN					✓		
CKM_BATON_CBC128	CKM_BATON_ECB128	✓						
CKM_BATON_COUNTER CKM_BATON_SHUPFLE CKM_BATON_SHUPFLE CKM_JUNIPER_KEY_GEN CKM_JUNIPER_KEY_GEN CKM_JUNIPER_CBI28 CKM_JUNIPER_COUNTER CKM_JUNIPER_COUNTER CKM_JUNIPER_WAP CKM_JUNIPER_WAP CKM_JUNIPER_WAP CKM_MD_HMAC_GENERAL CKM_MD_HMAC_GENERAL CKM_MD_HMAC_GENERAL CKM_MD_HMAC_GENERAL CKM_MDS_HMAC CKM_MDS_CEY_DERIVATION CKM_MDS_CEY_DERIVATION CKM_MDS_CEY_DERIVATION CKM_MDS_CEY_DERIVATION CKM_SHA_1 CKM_SHA_1 CKM_SHA_1 CKM_SHA_1 CKM_SHA_1 CKM_SHA_1 CKM_SHA_1 CKM_SHA_1 CKM_SHA_1 CKM_SHA_26_HMAC CKM_SHA_26_HMAC CKM_SHA_26_HMAC CKM_SHA_26_HMAC_GENERAL CKM_RPEMDL_28_HMAC_GENERAL CKM_RPEMDL_28_HMAC	CKM_BATON_ECB96	✓						
CKM_BATON_SHUFFLE Y CKM_BATON_WRAP Y CKM_JUNIPER_KEY_GEN Y CKM_JUNIPER_CB128 Y CKM_JUNIPER_COUNTER Y CKM_JUNIPER_COUNTER Y CKM_JUNIPER_SHUFFLE Y CKM_JUNIPER_WAP Y CKM_MD2 Y CKM_MD2_HMAC_GENERAL Y CKM_MD2_HMAC_GENERAL Y CKM_MD2_HMAC_GENERAL Y CKM_MD5_HMAC_GENERAL Y CKM_MD5_HMAC_GENERAL Y CKM_MD5_HMAC_GENERAL Y CKM_MD5_HMAC_GENERAL Y CKM_MD5_HMAC_GENERAL Y CKM_SHA_1 HMAC Y CKM_SHA_1 HMAC Y CKM_SHA_1 HMAC Y CKM_SHA256_HMAC_GENERAL Y CKM_SHA256_HMAC_GENERAL Y CKM_SHA384_HMAC Y CKM_SHA384_HMAC Y CKM_SHA384_HMAC Y CKM_SHA3812_HMAC_GENERAL Y CKM_SHA312_HMAC_GENERAL Y CKM_SHA312_HMAC_GENERAL </td <td>CKM_BATON_CBC128</td> <td>✓</td> <td></td> <td></td> <td></td> <td></td> <td></td> <td></td>	CKM_BATON_CBC128	✓						
CKM_BATON_WRAP CKM_JUNIPER_CED_28 CKM_JUNIPER_CED_28 CKM_JUNIPER_CED_28 CKM_JUNIPER_CED_28 CKM_JUNIPER_CED_28 CKM_JUNIPER_CED_28 CKM_JUNIPER_CED_28 CKM_JUNIPER_COUNTER CKM_JUNIPER_SHUFFLE CKM_JUNIPER_WAP CKM_MD2 CKM_MD2 CKM_MD2 CKM_MD2 CKM_MD2_HMAC_GENERAL CKM_MD2_HMAC_GENERAL CKM_MD3_HMAC CKM_MD5_HMAC CKM_MD5_HMAC CKM_MD5_HMAC CKM_MD5_HMAC CKM_MD5_HMAC CKM_MD5_HMAC CKM_MD5_HMAC CKM_SHA_1 CKM_SHA_1 CKM_SHA_1 CKM_SHA_1 CKM_SHA_26 CKM_SHA_1 CKM_SHA_26 CKM_SHA_26 CKM_SHA_26 CKM_SHA_256 CKM_SHA_25 CKM_SHA_25 CKM_SHA_25 CKM_SHA_25 CKM_SHA_25 CKM_SHA_25 CKM_SHA_	CKM_BATON_COUNTER	✓						
CKM_JUNIPER_ECB128 / CKM_JUNIPER_CBC128 / CKM_JUNIPER_COUNTER / CKM_JUNIPER_SHUFFLE / CKM_JUNIPER_SHUFFLE / CKM_JUNIPER_WRAP / CKM_MD2_HMAC_GENERAL / CKM_MD2_HMAC_GENERAL / CKM_MD2_HMAC_GENERAL / CKM_MD2_HMAC_GENERAL / CKM_MD5_HMAC_GENERAL / CKM_MD5_HMAC / CKM_SHA_1_HMAC_GENERAL / CKM_SHA_1_HMAC_GENERAL / CKM_SHA_1_HMAC_GENERAL / CKM_SHA256_HMAC / CKM_SHA256_HMAC / CKM_SHA384_HMAC_GENERAL / CKM_SHA384_HMAC_GENERAL / CKM_SHA384_HEY_DERIVATION / CKM_SHA312_HMAC_GENERAL / CKM_SHA312_HMAC_GENERAL	CKM_BATON_SHUFFLE	✓						
CKM_JUNIPER_CBC128	CKM_BATON_WRAP						✓	
CKM_JUNIPER_COUNTER CKM_JUNIPER_COUNTER CKM_JUNIPER_SHUFFLE CKM_JUNIPER_WRAP CKM_MD2_HMAC_GENERAL CKM_MD2_HMAC_GENERAL CKM_MD2_HMAC CKM_MD5_HMAC_GENERAL CKM_MD5_HMAC_GENERAL CKM_MD5_HMAC CKM_MD5_HMAC_GENERAL CKM_MD5_HMAC_GENERAL CKM_MD5_HMAC_GENERAL CKM_MD5_HMAC_GENERAL CKM_MD5_HMAC_GENERAL CKM_MD5_HMAC CKM_MD5_HMAC_GENERAL CKM_SHA_I_HMAC_GENERAL CKM_SHA_I_HMAC_GENERAL CKM_SHA_I_HMAC_GENERAL CKM_SHA_I_HMAC_GENERAL CKM_SHA_I_HMAC_GENERAL CKM_SHA_ISSSSSSSSSSSSSSSSSSSSSSSSSSSSSSSSSS	CKM_JUNIPER_KEY_GEN					✓		
CKM_JUNIPER_COUNTER CKM_JUNIPER_SHUFILE CKM_JUNIPER_WRAP CKM_MD2 CKM_MD2 CKM_MD2 HMAC CKM_MD2_HMAC_GENERAL CKM_MD2_KEY_DERIVATION CKM_MD5_HMAC_GENERAL CKM_MD5_HMAC_GENERAL CKM_MD5_HMAC_GENERAL CKM_MD5_HMAC CKM_SHA_1 CKM_SHA_1 CKM_SHA_1 CKM_SHA_1 CKM_SHA_1 CKM_SHA_1 CKM_SHA_2 CKM_SHA_2 CKM_SHA_2S6 CKM_SHA_2S6 CKM_SHA_2S6 CKM_SHA_2S6 CKM_SHA_2S6 CKM_SHA_2S6 CKM_SHA_3S4 CKM_SHA_SHA_CC CKM_SHA_SHA_CC CKM_SHA_SHA_CC CKM_SHA_SHA_CC CKM_SHA_SHA_CC CKM_SHA_SHA_CC CKM_SHA_SHA_CC CKM_SHA_SHA_CC CKM_SHA_CC CKM_S	CKM_JUNIPER_ECB128	✓						
CKM_JUNIPER_SHUFFLE / CKM_JUNIPER_WRAP / CKM_MD2_HMAC_GENERAL / CKM_MD2_HMAC_GENERAL / CKM_MD2_HMAC_GENERAL / CKM_MD5_HMAC_GENERAL / CKM_MD5_HMAC_GENERAL / CKM_MD5_HMAC_GENERAL / CKM_MD5_HMAC / CKM_MD5_HEY_DERIVATION / CKM_SHA_I_HMAC_GENERAL / CKM_SHA_I_HMAC / CKM_SHA_I_HMAC / CKM_SHA256_HMAC_GENERAL / CKM_SHA256_HMAC_GENERAL / CKM_SHA256_HMAC_GENERAL / CKM_SHA384_HMAC_GENERAL / CKM_SHA384_HMAC_GENERAL / CKM_SHA384_HMAC / CKM_SHA312_HMAC / CKM_RPEMD128_HMAC / CKM_RPEMD160	CKM_JUNIPER_CBC128	✓						
CKM_JINIPER_WRAP	CKM_JUNIPER_COUNTER	✓						
CKM_MD2 V CKM_MD2_HMAC_GENERAL CKM_MD2_HMAC_GENERAL V CKM_MD2_KEY_DERIVATION CKM_MD5_KEY_DERIVATION V CKM_MD5_HMAC_GENERAL CKM_MD5_HMAC_GENERAL V CKM_MD5_KEY_DERIVATION CKM_MD5_KEY_DERIVATION V CKM_SHA_1_HMAC_GENERAL CKM_SHA_1_HMAC_GENERAL V CKM_SHA_256_HMAC_GENERAL CKM_SHA_256_HMAC_GENERAL V CKM_SHA256_HMAC_GENERAL CKM_SHA256_HMAC_GENERAL V CKM_SHA256_HMAC_GENERAL CKM_SHA256_HMAC V CKM_SHA384 CKM_SHA384_HMAC_GENERAL V CKM_SHA384_HMAC_GENERAL CKM_SHA384_HMAC V CKM_SHA384_HMAC CKM_SHA384_HMAC V CKM_SHA384_HMAC CKM_SHA3812_HMAC V CKM_SHA3812_HMAC CKM_SHA512_HMAC V CKM_SHA512_HMAC CKM_SHA512_HMAC V CKM_SHA512_HMAC CKM_SHA512_HMAC_GENERAL V CKM_RIPEMD128_HMAC CKM_RIPEMD128_HMAC_GENERAL V CKM_RIPEMD160_HMAC_GENERAL CKM_RIPEMD160_HMAC_GENERAL V CKM_RIPEMD160_HMAC_GENERAL	CKM_JUNIPER_SHUFFLE	✓						
CKM_MD2_HMAC_GENERAL	CKM_JUNIPER_WRAP						✓	
CKM_MD2_HMAC_GENERAL / CKM_MD2_HMAC / CKM_MD2_EKY_DERIVATION / CKM_MD5 / CKM_MD5_HMAC_GENERAL / CKM_MD5_HMAC / CKM_MD5_HMAC / CKM_MD5_KEY_DERIVATION / CKM_SHA_1 + CKM_SHA_1 I HMAC / CKM_SHA_1 I HMAC / CKM_SHA_1 KEY_DERIVATION / CKM_SHA256_IMAC_GENERAL / CKM_SHA256_IMAC_GENERAL / CKM_SHA384_IMAC / CKM_SHA384_IMAC_GENERAL / CKM_SHA384_IMAC_GENERAL / CKM_SHA384_IMAC_GENERAL / CKM_SHA384_IMAC_GENERAL / CKM_SHA312_HMAC / CKM_SHA512_HMAC_GENERAL / CKM_SHA512_HMAC_GENERAL / CKM_SHA512_HMAC_GENERAL / CKM_RIPEMD128 / CKM_RIPEMD128 / CKM_RIPEMD160 / CKM_RIPEMD160_HMAC / CKM_PBE_MD5_DES_CBC	CKM_MD2				✓			
CKM_MD2_KEY_DERIVATION / CKM_MD5 / CKM_MD5_HMAC_GENERAL / CKM_MD5_HMAC / CKM_MD5_KEY_DERIVATION / CKM_SHA_1 / CKM_SHA_1_HMAC / CKM_SHA_1_HMAC / CKM_SHA_1_HMAC / CKM_SHA_1_EY_DERIVATION / CKM_SHA256 / CKM_SHA256_HMAC_GENERAL / CKM_SHA256_HMAC / CKM_SHA384_HMAC / CKM_SHA384_HMAC_GENERAL / CKM_SHA384_HMAC_GENERAL / CKM_SHA384_KEY_DERIVATION / CKM_SHA312_HMAC_GENERAL / CKM_SHA512_HMAC_GENERAL / CKM_SHA512_HMAC_GENERAL / CKM_SHA512_HMAC_GENERAL / CKM_RIPEMD128 / CKM_RIPEMD128_HMAC / CKM_RIPEMD128_HMAC_GENERAL / CKM_RIPEMD160_HMAC / CKM_RIPEMD160_HMAC / CKM_PBE_MD5_CSCBC / CKM_PBE_MD5_CSCBC<	CKM_MD2_HMAC_GENERAL		✓					
CKM_MD2_KEY_DERIVATION / CKM_MD5 / CKM_MD5_HMAC_GENERAL / CKM_MD5_HMAC / CKM_MD5_KEY_DERIVATION / CKM_SHA_1 / CKM_SHA_1_HMAC / CKM_SHA_1_HMAC / CKM_SHA_1_HMAC / CKM_SHA_1_EY_DERIVATION / CKM_SHA256 / CKM_SHA256_HMAC_GENERAL / CKM_SHA256_HMAC / CKM_SHA384_HMAC / CKM_SHA384_HMAC_GENERAL / CKM_SHA384_HMAC_GENERAL / CKM_SHA384_KEY_DERIVATION / CKM_SHA312_HMAC_GENERAL / CKM_SHA512_HMAC_GENERAL / CKM_SHA512_HMAC_GENERAL / CKM_SHA512_HMAC_GENERAL / CKM_RIPEMD128 / CKM_RIPEMD128_HMAC / CKM_RIPEMD128_HMAC_GENERAL / CKM_RIPEMD160_HMAC / CKM_RIPEMD160_HMAC / CKM_PBE_MD5_CSCBC / CKM_PBE_MD5_CSCBC<	CKM_MD2_HMAC		✓					
CKM_MD5_HMAC_GENERAL Y <td></td> <td></td> <td></td> <td></td> <td></td> <td></td> <td></td> <td>✓</td>								✓
CKM_MD5_HMAC_GENERAL Y <td></td> <td></td> <td></td> <td></td> <td>✓</td> <td></td> <td></td> <td></td>					✓			
CKM_MD5_HMAC Y			✓					
CKM_MDS_KEY_DERIVATION ✓ CKM_SHA_I ✓ CKM_SHA_I_HMAC_GENERAL ✓ CKM_SHA_I_HMAC ✓ CKM_SHAI_KEY_DERIVATION ✓ CKM_SHA256 ✓ CKM_SHA256_HMAC_GENERAL ✓ CKM_SHA256_HMAC ✓ CKM_SHA256_KEY_DERIVATION ✓ CKM_SHA384 ✓ CKM_SHA384_HMAC_GENERAL ✓ CKM_SHA384_HMAC ✓ CKM_SHA384_KEY_DERIVATION ✓ CKM_SHA512_HMAC ✓ CKM_SHA512_HMAC_GENERAL ✓ CKM_SHA512_HMAC ✓ CKM_SHA512_HMAC ✓ CKM_SHA512_KEY_DERIVATION ✓ CKM_RIPEMD128_HMAC ✓ CKM_RIPEMD128_HMAC_GENERAL ✓ CKM_RIPEMD128_HMAC ✓ CKM_RIPEMD160_HMAC_GENERAL ✓ CKM_RIPEMD160_HMAC ✓ CKM_FASTHASH ✓ CKM_PBE_MD5_DES_CBC ✓ CKM_PBE_MD5_CAST_CBC ✓			✓					
CKM_SHA_1 ✓ ✓ CKM_SHA_1_HMAC_GENERAL ✓ ✓ CKM_SHA_1_HMAC ✓ ✓ CKM_SHA_1_KEY_DERIVATION ✓ ✓ CKM_SHA256_IMAC_GENERAL ✓ ✓ CKM_SHA256_IMAC ✓ ✓ CKM_SHA256_IMAC ✓ ✓ CKM_SHA256_IMAC ✓ ✓ CKM_SHA256_KEY_DERIVATION ✓ ✓ CKM_SHA384_IMAC_GENERAL ✓ ✓ CKM_SHA384_KEY_DERIVATION ✓ ✓ CKM_SHA512_HMAC_GENERAL ✓ ✓ CKM_SHA512_HMAC ✓ ✓ CKM_SHA512_KEY_DERIVATION ✓ ✓ CKM_SHA512_KEY_DERIVATION ✓ ✓ CKM_RIPEMD128 ✓ ✓ CKM_RIPEMD128 ✓ ✓ CKM_RIPEMD128_HMAC ✓ ✓ CKM_RIPEMD160_HMAC_GENERAL ✓ ✓ CKM_RIPEMD160_HMAC_GENERAL ✓ ✓ CKM_RIPEMD160_HMAC ✓ ✓ CKM_PBE_MD2_DES_CBC <td< td=""><td></td><td></td><td></td><td></td><td></td><td></td><td></td><td>✓</td></td<>								✓
CKM_SHA_I_HMAC_GENERAL ✓ CKM_SHA_I_HMAC ✓ CKM_SHAI_KEY_DERIVATION ✓ CKM_SHA256 ✓ CKM_SHA256_HMAC_GENERAL ✓ CKM_SHA256_HMAC ✓ CKM_SHA256_KEY_DERIVATION ✓ CKM_SHA384 ✓ CKM_SHA384_HMAC_GENERAL ✓ CKM_SHA384_HMAC ✓ CKM_SHA384_KEY_DERIVATION ✓ CKM_SHA512_HMAC_GENERAL ✓ CKM_SHA512_HMAC ✓ CKM_SHA512_KEY_DERIVATION ✓ CKM_SHA512_KEY_DERIVATION ✓ CKM_RIPEMD128 ✓ CKM_RIPEMD128 ✓ CKM_RIPEMD128_HMAC_GENERAL ✓ CKM_RIPEMD160 ✓ CKM_RIPEMD160_HMAC_GENERAL ✓ CKM_RIPEMD160_HMAC ✓ CKM_FASTHASH ✓ CKM_PBE_MD5_DES_CBC ✓ CKM_PBE_MD5_CAST_CBC ✓					√			
CKM_SHA_I_HMAC ✓ ✓ CKM_SHAI_KEY_DERIVATION ✓ ✓ CKM_SHA256 ✓ ✓ CKM_SHA256_HMAC_GENERAL ✓ ✓ CKM_SHA256_HMAC ✓ ✓ CKM_SHA256_HMAC ✓ ✓ CKM_SHA384 ✓ ✓ CKM_SHA384_HMAC_GENERAL ✓ ✓ CKM_SHA384_HMAC ✓ ✓ CKM_SHA384_EY_DERIVATION ✓ ✓ CKM_SHA512_HMAC_GENERAL ✓ ✓ CKM_SHA512_HMAC ✓ ✓ CKM_SHA512_KEY_DERIVATION ✓ ✓ CKM_SHA512_KEY_DERIVATION ✓ ✓ CKM_RIPEMD128 ✓ ✓ CKM_RIPEMD128 ✓ ✓ CKM_RIPEMD128_HMAC_GENERAL ✓ ✓ CKM_RIPEMD160 ✓ ✓ CKM_RIPEMD160_HMAC ✓ ✓ CKM_RIPEMD160_HMAC ✓ ✓ CKM_FASTHASH ✓ ✓ CKM_PBE_MD5_DES_CBC ✓ ✓	CKM SHA 1 HMAC GENERAL		✓					
CKM_SHA1_KEY_DERIVATION			✓					
CKM_SHA256 ✓ CKM_SHA256_HMAC_GENERAL ✓ CKM_SHA256_HMAC ✓ CKM_SHA256_KEY_DERIVATION ✓ CKM_SHA384 ✓ CKM_SHA384_HMAC_GENERAL ✓ CKM_SHA384_HMAC ✓ CKM_SHA384_KEY_DERIVATION ✓ CKM_SHA512 ✓ CKM_SHA512_HMAC_GENERAL ✓ CKM_SHA512_HMAC ✓ CKM_SHA512_KEY_DERIVATION ✓ CKM_RIPEMD128 ✓ CKM_RIPEMD128_HMAC_GENERAL ✓ CKM_RIPEMD128_HMAC ✓ CKM_RIPEMD160 ✓ CKM_RIPEMD160_HMAC_GENERAL ✓ CKM_RIPEMD160_HMAC ✓ CKM_FASTHASH ✓ CKM_PBE_MD5_DES_CBC ✓ CKM_PBE_MD5_CAST_CBC ✓								√
CKM_SHA256_HMAC_GENERAL Y W CKM_SHA256_HMAC Y W CKM_SHA256_KEY_DERIVATION Y W CKM_SHA384 Y W CKM_SHA384_HMAC_GENERAL Y W CKM_SHA384_KEY_DERIVATION Y W CKM_SHA512 Y W CKM_SHA512_HMAC_GENERAL Y W CKM_SHA512_HMAC Y W CKM_SHA512_KEY_DERIVATION Y W CKM_RIPEMD128 Y W CKM_RIPEMD128_HMAC_GENERAL Y W CKM_RIPEMD128_HMAC Y W CKM_RIPEMD160 Y W CKM_RIPEMD160_HMAC_GENERAL Y W CKM_RIPEMD160_HMAC Y W CKM_RIPEMD160_HMAC Y W CKM_PBE_MD2_DES_CBC Y W CKM_PBE_MD5_DES_CBC Y W CKM_PBE_MD5_CAST_CBC Y W					✓			
CKM_SHA256_HMAC			✓					
CKM_SHA256_KEY_DERIVATION			✓					
CKM_SHA384 / CKM_SHA384_HMAC_GENERAL / CKM_SHA384_HMAC / CKM_SHA384_KEY_DERIVATION / CKM_SHA512_HMAC_GENERAL / CKM_SHA512_HMAC / CKM_SHA512_HMAC / CKM_SHA512_KEY_DERIVATION / CKM_RIPEMD128 / CKM_RIPEMD128_HMAC_GENERAL / CKM_RIPEMD128_HMAC / CKM_RIPEMD160 / CKM_RIPEMD160_HMAC_GENERAL / CKM_RIPEMD160_HMAC / CKM_FASTHASH / CKM_PBE_MD2_DES_CBC / CKM_PBE_MD5_CAST_CBC /								✓
CKM_SHA384_HMAC ✓ CKM_SHA384_KEY_DERIVATION ✓ CKM_SHA512 ✓ CKM_SHA512_HMAC_GENERAL ✓ CKM_SHA512_HMAC ✓ CKM_SHA512_KEY_DERIVATION ✓ CKM_RIPEMD128 ✓ CKM_RIPEMD128_HMAC_GENERAL ✓ CKM_RIPEMD128_HMAC ✓ CKM_RIPEMD160 ✓ CKM_RIPEMD160_HMAC_GENERAL ✓ CKM_RIPEMD160_HMAC ✓ CKM_FASTHASH ✓ CKM_PBE_MD2_DES_CBC ✓ CKM_PBE_MD5_CAST_CBC ✓					✓			
CKM_SHA384_HMAC	CKM SHA384 HMAC GENERAL		✓					
CKM_SHA384_KEY_DERIVATION ✓ CKM_SHA512 ✓ CKM_SHA512_HMAC_GENERAL ✓ CKM_SHA512_HMAC ✓ CKM_SHA512_KEY_DERIVATION ✓ CKM_RIPEMD128 ✓ CKM_RIPEMD128_HMAC_GENERAL ✓ CKM_RIPEMD128_HMAC ✓ CKM_RIPEMD160 ✓ CKM_RIPEMD160_HMAC_GENERAL ✓ CKM_RIPEMD160_HMAC ✓ CKM_FASTHASH ✓ CKM_PBE_MD2_DES_CBC ✓ CKM_PBE_MD5_DES_CBC ✓ CKM_PBE_MD5_CAST_CBC ✓			✓					
CKM_SHA512								✓
CKM_SHA512_HMAC_GENERAL ✓ ✓ CKM_SHA512_HMAC ✓ ✓ CKM_SHA512_KEY_DERIVATION ✓ ✓ CKM_RIPEMD128 ✓ ✓ CKM_RIPEMD128_HMAC_GENERAL ✓ ✓ CKM_RIPEMD128_HMAC ✓ ✓ CKM_RIPEMD160 ✓ ✓ CKM_RIPEMD160_HMAC_GENERAL ✓ ✓ CKM_RIPEMD160_HMAC ✓ ✓ CKM_FASTHASH ✓ ✓ CKM_PBE_MD2_DES_CBC ✓ ✓ CKM_PBE_MD5_DES_CBC ✓ ✓ CKM_PBE_MD5_CAST_CBC ✓ ✓					✓			
CKM_SHA512_KEY_DERIVATION ✓ CKM_RIPEMD128 ✓ CKM_RIPEMD128_HMAC_GENERAL ✓ CKM_RIPEMD128_HMAC ✓ CKM_RIPEMD160 ✓ CKM_RIPEMD160_HMAC_GENERAL ✓ CKM_RIPEMD160_HMAC ✓ CKM_FASTHASH ✓ CKM_PBE_MD2_DES_CBC ✓ CKM_PBE_MD5_CAST_CBC ✓			✓					
CKM_SHA512_KEY_DERIVATION ✓ CKM_RIPEMD128 ✓ CKM_RIPEMD128_HMAC_GENERAL ✓ CKM_RIPEMD128_HMAC ✓ CKM_RIPEMD160 ✓ CKM_RIPEMD160_HMAC_GENERAL ✓ CKM_RIPEMD160_HMAC ✓ CKM_FASTHASH ✓ CKM_PBE_MD2_DES_CBC ✓ CKM_PBE_MD5_CAST_CBC ✓			✓	<u> </u>				
CKM_RIPEMD128 ✓ CKM_RIPEMD128_HMAC_GENERAL ✓ CKM_RIPEMD128_HMAC ✓ CKM_RIPEMD160 ✓ CKM_RIPEMD160_HMAC_GENERAL ✓ CKM_RIPEMD160_HMAC ✓ CKM_FASTHASH ✓ CKM_PBE_MD2_DES_CBC ✓ CKM_PBE_MD5_CAST_CBC ✓								✓
CKM_RIPEMD128_HMAC_GENERAL ✓ CKM_RIPEMD128_HMAC ✓ CKM_RIPEMD160 ✓ CKM_RIPEMD160_HMAC_GENERAL ✓ CKM_RIPEMD160_HMAC ✓ CKM_FASTHASH ✓ CKM_PBE_MD2_DES_CBC ✓ CKM_PBE_MD5_CAST_CBC ✓					✓			
CKM_RIPEMD128_HMAC ✓ CKM_RIPEMD160 ✓ CKM_RIPEMD160_HMAC_GENERAL ✓ CKM_RIPEMD160_HMAC ✓ CKM_FASTHASH ✓ CKM_PBE_MD2_DES_CBC ✓ CKM_PBE_MD5_DES_CBC ✓ CKM_PBE_MD5_CAST_CBC ✓			✓	<u> </u>				
CKM_RIPEMD160 ✓ CKM_RIPEMD160_HMAC_GENERAL ✓ CKM_RIPEMD160_HMAC ✓ CKM_FASTHASH ✓ CKM_PBE_MD2_DES_CBC ✓ CKM_PBE_MD5_DES_CBC ✓ CKM_PBE_MD5_CAST_CBC ✓			✓					
CKM_RIPEMD160_HMAC_GENERAL ✓ CKM_RIPEMD160_HMAC ✓ CKM_FASTHASH ✓ CKM_PBE_MD2_DES_CBC ✓ CKM_PBE_MD5_DES_CBC ✓ CKM_PBE_MD5_CAST_CBC ✓					✓			
CKM_RIPEMD160_HMAC ✓ CKM_FASTHASH ✓ CKM_PBE_MD2_DES_CBC ✓ CKM_PBE_MD5_DES_CBC ✓ CKM_PBE_MD5_CAST_CBC ✓	_		✓	<u> </u>				
CKM_FASTHASH CKM_PBE_MD2_DES_CBC CKM_PBE_MD5_DES_CBC CKM_PBE_MD5_CAST_CBC			✓					
CKM_PBE_MD2_DES_CBC ✓ CKM_PBE_MD5_DES_CBC ✓ CKM_PBE_MD5_CAST_CBC ✓					√			
CKM_PBE_MD5_DES_CBC CKM_PBE_MD5_CAST_CBC ✓						✓		
CKM_PBE_MD5_CAST_CBC ✓						✓		
						✓		
CNM FDE MID) CASIS CBC	CKM_PBE_MD5_CAST3_CBC			<u> </u>		√		

Encrypt					Function	ns		
Decrypt Verify VR' Key Pair		Encrypt Sign SR Gen. Wrap						
CKM_PBE_MD5_CAST128_CBC	Mechanism	&	&	&	Digest	Key/	&	Derive
CKM_PBE_MDS_CAST128_CBC		Decrypt	Verify	$\mathbf{V}\mathbf{R}^1$		Key	Unwrap	
CKM_PBE_MD5_CAST5_CBC)						Pair		
CKM_PBE_SHAI_CAST128_CBC CKM_PBE_SHAI_CAST5_CBC CKM_PBE_SHAI_CAST5_CBC CKM_PBE_SHAI_RC4_128						✓		
CKM_PBE_SHAI_CASTS_CBC)	` = = = /							
CKM_PBE_SHAI_RC4_40						~		
CKM_PBE_SHA1_DES3_EDE_CBC	CKM_PBE_SHA1_RC4_128					✓		
CKM_PBE_SHA1_DES2_EDE_CBC CKM_PBE_SHA1_RC2_128_CBC CKM_PBE_SHA1_RC2_40_CBC CKM_PBA_SHA1_WITH_SHA1_HMAC CKM_PKCS5_PBKD2 CKM_KEY_WRAP_SET_OAEP CKM_KEY_WRAP_LYNKS CKM_SSL3_PRE_MASTER_KEY_GEN CKM_SSL3_MASTER_KEY_DERIVE CKM_SSL3_MASTER_KEY_DERIVEDH CKM_SSL3_MASTER_KEY_DERIVE CKM_SSL3_SHA1_MAC CKM_SL3_SHA1_MAC CKM_TLS_PRE_MASTER_KEY_DERIVE CKM_TLS_MASTER_KEY_DERIVE CKM_TLS_MASTER_KEY_DERIVE CKM_TLS_MASTER_KEY_DERIVE CKM_TLS_MASTER_KEY_DERIVE CKM_TLS_MASTER_KEY_DERIVE CKM_TLS_PRE_MASTER_KEY_GEN CKM_TLS_MASTER_KEY_DERIVE CKM_TLS_MASTER_KEY_DERIVE CKM_WTLS_PRE_MASTER_KEY_GEN CKM_WTLS_PRE_MASTER_KEY_DERIVE CKM_WTLS_MASTER_KEY_DERIVE CKM_WTLS_SERVER_KEY_AND_MAC_DERIVE CKM_WTLS_SERVER_KEY_AND_MAC_DERIVE CKM_WTLS_SERVER_KEY_AND_MAC_DERIVE CKM_WTLS_PRF CKM_CONCATENATE_BASE_AND_KEY CKM_CONCATENATE_BASE_AND_DATA	CKM_PBE_SHA1_RC4_40					✓		
CKM_BBE_SHAI_RC2_128_CBC	CKM_PBE_SHA1_DES3_EDE_CBC					✓		
CKM_PBE_SHA1_RC2_10_CBC CKM_PBB_SHA1_RC2_10_CBC CKM_PKCS5_PBKD2 CKM_KEY_WRAP_SET_OAEP CKM_KEY_WRAP_LYNKS CKM_SSL3_PRE_MASTER_KEY_GEN CKM_SSL3_MASTER_KEY_DERIVE CKM_SSL3_MASTER_KEY_DERIVE CKM_SSL3_MASTER_KEY_DERIVE CKM_SSL3_KEY_AND_MAC_DERIVE CKM_SSL3_SHA1_MAC CKM_TLS_PRE_MASTER_KEY_GEN CKM_TLS_PRE_MASTER_KEY_DERIVE CKM_TLS_PRE_MASTER_KEY_DERIVE CKM_TLS_PRE_MASTER_KEY_DERIVE CKM_TLS_PRE_MASTER_KEY_DERIVE CKM_TLS_PRE_MASTER_KEY_DERIVE CKM_TLS_PRE_MASTER_KEY_DERIVE CKM_TLS_PRE_MASTER_KEY_DERIVE CKM_TLS_PRE_MASTER_KEY_DERIVE CKM_WTLS_PRE_MASTER_KEY_DERIVE CKM_WTLS_PRE_MASTER_KEY_AND_MAC_DERIVE CKM_WTLS_PRE_MASTER_KEY_AND_MAC_DERIVE CKM_WTLS_PRE_MASTER_BASE_AND_KEY CKM_CONCATENATE_BASE_AND_KEY CKM_CONCATENATE_BASE_AND_DATA	CKM_PBE_SHA1_DES2_EDE_CBC					✓		
CKM_BBA_SHAI_WITH_SHAI_HMAC / CKM_PBA_SHAI_WITH_SHAI_HMAC / CKM_KEY_WRAP_SET_OAEP / CKM_KEY_WRAP_LYNKS / CKM_SSI3_PRE_MASTER_KEY_GEN / CKM_SSI3_MASTER_KEY_DERIVE / CKM_SSI3_MASTER_KEY_DERIVE_DH / CKM_SSI3_MD5_MAC / CKM_SSI3_SHAI_MAC / CKM_TLS_PRE_MASTER_KEY_GEN / CKM_TLS_PRE_MASTER_KEY_DERIVE / CKM_TLS_MASTER_KEY_DERIVE / CKM_TLS_MASTER_KEY_DERIVE / CKM_TLS_PRE_MASTER_KEY_GEN / CKM_TLS_PRE_MASTER_KEY_GEN / CKM_TLS_PRE_MASTER_KEY_GEN / CKM_WTLS_PRE_MASTER_KEY_GEN / CKM_WTLS_PRE_MASTER_KEY_DERIVE / CKM_WTLS_MASTER_KEY_DERIVE / CKM_WTLS_MASTER_KEY_DERIVE / CKM_WTLS_SERVER_KEY_AND_MAC_DERIVE / CKM_WTLS_PRF / CKM_WTLS_PRF / CKM_CONCATENATE_BASE_AND_KEY / CKM_CONCATENATE_BASE_AND_DATA /	CKM_PBE_SHA1_RC2_128_CBC					✓		
CKM_PKCSS_PBKD2 CKM_KEY_WRAP_SET_OAEP CKM_KEY_WRAP_LYNKS CKM_SSL3_PRE_MASTER_KEY_GEN CKM_SSL3_PRE_MASTER_KEY_DERIVE CKM_SSL3_MASTER_KEY_DERIVE CKM_SSL3_MASTER_KEY_DERIVE CKM_SSL3_MASTER_KEY_DERIVE CKM_SSL3_MD5_MAC CKM_SSL3_MD5_MAC CKM_SSL3_SHA1_MAC CKM_TLS_PRE_MASTER_KEY_DERIVE CKM_TLS_PRE_MASTER_KEY_DERIVE CKM_TLS_MASTER_KEY_DERIVE CKM_TLS_MASTER_KEY_DERIVE CKM_TLS_MASTER_KEY_DERIVE CKM_TLS_PRE_MASTER_KEY_DERIVE CKM_TLS_PRE_MASTER_KEY_DERIVE CKM_TLS_PRE_MASTER_KEY_DERIVE CKM_WTLS_PRE_MASTER_KEY_DERIVE CKM_WTLS_PRE_MASTER_KEY_DERIVE CKM_WTLS_PRE_MASTER_KEY_DERIVE CKM_WTLS_MASTER_KEY_DERIVE CKM_WTLS_MASTER_KEY_DERIVE CKM_WTLS_MASTER_KEY_DERIVE CKM_WTLS_MASTER_KEY_DERIVE CKM_WTLS_CLIENT_KEY_AND_MAC_DERIVE CKM_WTLS_PRF CKM_CONCATENATE_BASE_AND_KEY CKM_CONCATENATE_BASE_AND_KEY	CKM_PBE_SHA1_RC2_40_CBC					✓		
CKM_KEY_WRAP_SET_OAEP CKM_KEY_WRAP_LYNKS CKM_SSL3_PRE_MASTER_KEY_GEN CKM_SSL3_MASTER_KEY_DERIVE CKM_SSL3_MASTER_KEY_DERIVE CKM_SSL3_MASTER_KEY_DERIVE CKM_SSL3_MASTER_KEY_DERIVE CKM_SSL3_MD5_MAC CKM_SSL3_MD5_MAC CKM_SSL3_SHA1_MAC CKM_TLS_PRE_MASTER_KEY_GEN CKM_TLS_PRE_MASTER_KEY_DERIVE CKM_TLS_MASTER_KEY_DERIVE CKM_TLS_MASTER_KEY_DERIVE CKM_TLS_PRE_MASTER_KEY_DERIVE CKM_TLS_PRE_MASTER_KEY_DERIVE CKM_TLS_PRE_MASTER_KEY_DERIVE CKM_TLS_PRE_MASTER_KEY_DERIVE CKM_TLS_PRE_MASTER_KEY_DERIVE CKM_WTLS_PRE_MASTER_KEY_GEN CKM_WTLS_PRE_MASTER_KEY_DERIVE CKM_WTLS_MASTER_KEY_DERIVE CKM_WTLS_MASTER_KEY_DERIVE CKM_WTLS_MASTER_KEY_DERIVE CKM_WTLS_MASTER_KEY_DERIVE CKM_WTLS_CLIENT_KEY_AND_MAC_DERIVE CKM_WTLS_PRF CKM_CONCATENATE_BASE_AND_KEY CKM_CONCATENATE_BASE_AND_KEY	CKM_PBA_SHA1_WITH_SHA1_HMAC					✓		
CKM_KEY_WRAP_LYNKS CKM_SSL3_PRE_MASTER_KEY_GEN CKM_SSL3_MASTER_KEY_DERIVE CKM_SSL3_MASTER_KEY_DERIVE CKM_SSL3_MASTER_KEY_DERIVE CKM_SSL3_MD5_MAC CKM_SSL3_MD5_MAC CKM_SSL3_SHAL_MAC CKM_TLS_PRE_MASTER_KEY_GEN CKM_TLS_MASTER_KEY_DERIVE CKM_TLS_MASTER_KEY_DERIVE CKM_TLS_MASTER_KEY_DERIVE CKM_TLS_MASTER_KEY_DERIVE CKM_TLS_PRE_MASTER_KEY_DERIVE CKM_TLS_PRE_MASTER_KEY_DERIVE CKM_TLS_PRE_MASTER_KEY_DERIVE CKM_WTLS_PRE_MASTER_KEY_DERIVE CKM_WTLS_PRE_MASTER_KEY_DERIVE CKM_WTLS_PRE_MASTER_KEY_DERIVE CKM_WTLS_MASTER_KEY_DERIVE CKM_WTLS_MASTER_KEY_DERIVE CKM_WTLS_MASTER_KEY_DERIVE CKM_WTLS_SERVER_KEY_AND_MAC_DERIVE CKM_WTLS_CLIENT_KEY_AND_MAC_DERIVE CKM_WTLS_PRF CKM_CONCATENATE_BASE_AND_KEY CKM_CONCATENATE_BASE_AND_DATA	CKM_PKCS5_PBKD2					✓		
CKM_SSL3_PRE_MASTER_KEY_DERIVE ✓ CKM_SSL3_MASTER_KEY_DERIVEDH ✓ CKM_SSL3_KEY_AND_MAC_DERIVE ✓ CKM_SSL3_MD5_MAC ✓ CKM_SSL3_SHA1_MAC ✓ CKM_TLS_PRE_MASTER_KEY_GEN ✓ CKM_TLS_MASTER_KEY_DERIVE ✓ CKM_TLS_MASTER_KEY_DERIVEDH ✓ CKM_TLS_PRE_MASTER_KEY_GEN ✓ CKM_TLS_PRE_MASTER_KEY_GEN ✓ CKM_TLS_PRE_MASTER_KEY_GEN ✓ CKM_TLS_PRE_MASTER_KEY_GEN ✓ CKM_WTLS_PRE_MASTER_KEY_GEN ✓ CKM_WTLS_MASTER_KEY_DERIVE ✓ CKM_WTLS_MASTER_KEY_DERIVEDH_ECC ✓ CKM_WTLS_SERVER_KEY_AND_MAC_DERIVE ✓ CKM_WTLS_SERVER_KEY_AND_MAC_DERIVE ✓ CKM_WTLS_PRF ✓ CKM_CMS_SIG ✓ CKM_CONCATENATE_BASE_AND_DATA ✓	CKM_KEY_WRAP_SET_OAEP						✓	
CKM_SSL3_MASTER_KEY_DERIVE ✓ CKM_SSL3_MASTER_KEY_DERIVE_DH ✓ CKM_SSL3_KEY_AND_MAC_DERIVE ✓ CKM_SSL3_MD5_MAC ✓ CKM_SSL3_SHA1_MAC ✓ CKM_TLS_PRE_MASTER_KEY_GEN ✓ CKM_TLS_MASTER_KEY_DERIVE ✓ CKM_TLS_MASTER_KEY_DERIVE_DH ✓ CKM_TLS_PRE_MASTER_KEY_GEN ✓ CKM_WTLS_PRE_MASTER_KEY_GEN ✓ CKM_WTLS_PRE_MASTER_KEY_DERIVE ✓ CKM_WTLS_MASTER_KEY_DERIVE ✓ CKM_WTLS_MASTER_KEY_DERIVE ✓ CKM_WTLS_MASTER_KEY_DERIVE ✓ CKM_WTLS_SERVER_KEY_AND_MAC_DERIVE ✓ CKM_WTLS_CLIENT_KEY_AND_MAC_DERIVE ✓ CKM_WTLS_PRF ✓ CKM_CONCATENATE_BASE_AND_KEY ✓ CKM_CONCATENATE_BASE_AND_DATA ✓	CKM_KEY_WRAP_LYNKS						✓	
CKM_SSL3_MASTER_KEY_DERIVE_DH CKM_SSL3_KEY_AND_MAC_DERIVE CKM_SSL3_MD5_MAC CKM_SSL3_SHAI_MAC CKM_TLS_PRE_MASTER_KEY_GEN CKM_TLS_MASTER_KEY_DERIVE CKM_TLS_MASTER_KEY_DERIVE CKM_TLS_MASTER_KEY_DERIVE CKM_TLS_MASTER_KEY_DERIVE CKM_TLS_PRF CKM_WTLS_PRF CKM_WTLS_PRE_MASTER_KEY_GEN CKM_WTLS_PRE_MASTER_KEY_DERIVE CKM_WTLS_MASTER_KEY_DERIVE CKM_WTLS_MASTER_KEY_DERIVE CKM_WTLS_MASTER_KEY_DERIVE CKM_WTLS_MASTER_KEY_DERIVE CKM_WTLS_MASTER_KEY_DERIVE CKM_WTLS_SERVER_KEY_AND_MAC_DERIVE CKM_WTLS_CLIENT_KEY_AND_MAC_DERIVE CKM_WTLS_PRF CKM_CONCATENATE_BASE_AND_KEY CKM_CONCATENATE_BASE_AND_DATA	CKM_SSL3_PRE_MASTER_KEY_GEN					✓		
CKM_SSL3_KEY_AND_MAC_DERIVE CKM_SSL3_MD5_MAC CKM_SSL3_SHAI_MAC CKM_TLS_PRE_MASTER_KEY_GEN CKM_TLS_MASTER_KEY_DERIVE CKM_TLS_MASTER_KEY_DERIVE CKM_TLS_MASTER_KEY_DERIVE CKM_TLS_PRE CKM_TLS_PRE CKM_WTLS_PRE CKM_WTLS_PRE CKM_WTLS_PRE_MASTER_KEY_GEN CKM_WTLS_NASTER_KEY_DERIVE CKM_WTLS_NASTER_KEY_DERIVE CKM_WTLS_NASTER_KEY_DERIVE CKM_WTLS_MASTER_KEY_DERIVE CKM_WTLS_MASTER_KEY_DERIVE CKM_WTLS_SERVER_KEY_AND_MAC_DERIVE CKM_WTLS_CLIENT_KEY_AND_MAC_DERIVE CKM_WTLS_PRF CKM_CKM_SIG CKM_CONCATENATE_BASE_AND_KEY CKM_CONCATENATE_BASE_AND_DATA	CKM_SSL3_MASTER_KEY_DERIVE							✓
CKM_SSL3_MD5_MAC CKM_SSL3_MD5_MAC CKM_SSL3_SHA1_MAC CKM_TLS_PRE_MASTER_KEY_GEN CKM_TLS_MASTER_KEY_DERIVE CKM_TLS_MASTER_KEY_DERIVEDH CKM_TLS_KEY_AND_MAC_DERIVE CKM_TLS_PRF CKM_WTLS_PRE_MASTER_KEY_GEN CKM_WTLS_PRE_MASTER_KEY_GEN CKM_WTLS_MASTER_KEY_DERIVE CKM_WTLS_MASTER_KEY_DERIVE CKM_WTLS_MASTER_KEY_DERIVE CKM_WTLS_SERVER_KEY_DERIVE CKM_WTLS_CLIENT_KEY_AND_MAC_DERIVE CKM_WTLS_CLIENT_KEY_AND_MAC_DERIVE CKM_CMS_SIG CKM_CONCATENATE_BASE_AND_KEY CKM_CONCATENATE_BASE_AND_DATA	CKM_SSL3_MASTER_KEY_DERIVE_DH							✓
CKM_SSL3_SHA1_MAC CKM_TLS_PRE_MASTER_KEY_GEN CKM_TLS_MASTER_KEY_DERIVE CKM_TLS_MASTER_KEY_DERIVE_DH CKM_TLS_KEY_AND_MAC_DERIVE CKM_TLS_PRF CKM_WTLS_PRE_MASTER_KEY_GEN CKM_WTLS_PRE_MASTER_KEY_GEN CKM_WTLS_MASTER_KEY_DERIVE CKM_WTLS_MASTER_KEY_DERIVE CKM_WTLS_SERVER_KEY_AND_MAC_DERIVE CKM_WTLS_CLIENT_KEY_AND_MAC_DERIVE CKM_WTLS_PRF CKM_CMS_SIG CKM_CONCATENATE_BASE_AND_KEY CKM_CONCATENATE_BASE_AND_DATA	CKM_SSL3_KEY_AND_MAC_DERIVE							✓
CKM_TLS_PRE_MASTER_KEY_GEN CKM_TLS_MASTER_KEY_DERIVE CKM_TLS_MASTER_KEY_DERIVE_DH CKM_TLS_PRF CKM_TLS_PRF CKM_WTLS_PRE_MASTER_KEY_GEN CKM_WTLS_PRE_MASTER_KEY_GEN CKM_WTLS_MASTER_KEY_DERIVE CKM_WTLS_MASTER_KEY_DERIVE CKM_WTLS_MASTER_KEY_DERIVE CKM_WTLS_SERVER_KEY_AND_MAC_DERIVE CKM_WTLS_CLIENT_KEY_AND_MAC_DERIVE CKM_WTLS_PRF CKM_CMS_SIG CKM_CONCATENATE_BASE_AND_KEY CKM_CONCATENATE_BASE_AND_DATA	CKM_SSL3_MD5_MAC		✓					
CKM_TLS_MASTER_KEY_DERIVE CKM_TLS_MASTER_KEY_DERIVE_DH CKM_TLS_KEY_AND_MAC_DERIVE CKM_TLS_PRF CKM_WTLS_PRE_MASTER_KEY_GEN CKM_WTLS_PRE_MASTER_KEY_DERIVE CKM_WTLS_MASTER_KEY_DERIVE CKM_WTLS_MASTER_KEY_DERIVE CKM_WTLS_SERVER_KEY_AND_MAC_DERIVE CKM_WTLS_CLIENT_KEY_AND_MAC_DERIVE CKM_WTLS_PRF CKM_CMS_SIG CKM_CONCATENATE_BASE_AND_KEY CKM_CONCATENATE_BASE_AND_DATA	CKM_SSL3_SHA1_MAC		✓					
CKM_TLS_MASTER_KEY_DERIVE_DH CKM_TLS_KEY_AND_MAC_DERIVE CKM_TLS_PRF CKM_WTLS_PRE_MASTER_KEY_GEN CKM_WTLS_MASTER_KEY_DERIVE CKM_WTLS_MASTER_KEY_DERIVE CKM_WTLS_SERVER_KEY_AND_MAC_DERIVE CKM_WTLS_CLIENT_KEY_AND_MAC_DERIVE CKM_WTLS_PRF CKM_CMS_SIG CKM_CONCATENATE_BASE_AND_KEY CKM_CONCATENATE_BASE_AND_DATA	CKM_TLS_PRE_MASTER_KEY_GEN					✓		
CKM_TLS_KEY_AND_MAC_DERIVE CKM_TLS_PRF CKM_WTLS_PRE_MASTER_KEY_GEN CKM_WTLS_MASTER_KEY_DERIVE CKM_WTLS_MASTER_KEY_DERIVE CKM_WTLS_SERVER_KEY_AND_MAC_DERIVE CKM_WTLS_CLIENT_KEY_AND_MAC_DERIVE CKM_WTLS_PRF CKM_CMS_SIG CKM_CONCATENATE_BASE_AND_KEY CKM_CONCATENATE_BASE_AND_DATA	CKM_TLS_MASTER_KEY_DERIVE							✓
CKM_TLS_PRF CKM_WTLS_PRE_MASTER_KEY_GEN CKM_WTLS_MASTER_KEY_DERIVE CKM_WTLS_MASTER_KEY_DERIVE CKM_WTLS_SERVER_KEY_AND_MAC_DERIVE CKM_WTLS_CLIENT_KEY_AND_MAC_DERIVE CKM_WTLS_PRF CKM_CMS_SIG CKM_CONCATENATE_BASE_AND_KEY CKM_CONCATENATE_BASE_AND_DATA	CKM_TLS_MASTER_KEY_DERIVE_DH							✓
CKM_WTLS_PRE_MASTER_KEY_GEN CKM_WTLS_MASTER_KEY_DERIVE CKM_WTLS_MASTER_KEY_DERIVE CKM_WTLS_SERVER_KEY_AND_MAC_DERIVE CKM_WTLS_CLIENT_KEY_AND_MAC_DERIVE CKM_WTLS_PRF CKM_CMS_SIG CKM_CONCATENATE_BASE_AND_KEY CKM_CONCATENATE_BASE_AND_DATA	CKM_TLS_KEY_AND_MAC_DERIVE							✓
CKM_WTLS_MASTER_KEY_DERIVE CKM_WTLS_MASTER_KEY_DERIVE CKM_WTLS_SERVER_KEY_AND_MAC_DERIVE CKM_WTLS_CLIENT_KEY_AND_MAC_DERIVE CKM_WTLS_PRF CKM_CMS_SIG CKM_CONCATENATE_BASE_AND_KEY CKM_CONCATENATE_BASE_AND_DATA	CKM_TLS_PRF							✓
CKM_WTLS_MASTER_KEY_DERIVE_DH_ECC CKM_WTLS_SERVER_KEY_AND_MAC_DERIVE CKM_WTLS_CLIENT_KEY_AND_MAC_DERIVE CKM_WTLS_PRF CKM_CMS_SIG CKM_CONCATENATE_BASE_AND_KEY CKM_CONCATENATE_BASE_AND_DATA	CKM_WTLS_PRE_MASTER_KEY_GEN					✓		
CKM_WTLS_SERVER_KEY_AND_MAC_DERIVE CKM_WTLS_CLIENT_KEY_AND_MAC_DERIVE CKM_WTLS_PRF CKM_CMS_SIG CKM_CONCATENATE_BASE_AND_KEY CKM_CONCATENATE_BASE_AND_DATA	CKM_WTLS_MASTER_KEY_DERIVE							✓
CKM_WTLS_CLIENT_KEY_AND_MAC_DERIVE CKM_WTLS_PRF CKM_CMS_SIG CKM_CONCATENATE_BASE_AND_KEY CKM_CONCATENATE_BASE_AND_DATA	CKM_WTLS_MASTER_KEY_DERIVE_DH_ECC							✓
CKM_WTLS_PRF CKM_CMS_SIG CKM_CONCATENATE_BASE_AND_KEY CKM_CONCATENATE_BASE_AND_DATA	CKM_WTLS_SERVER_KEY_AND_MAC_DERIVE							✓
CKM_CMS_SIG CKM_CONCATENATE_BASE_AND_KEY CKM_CONCATENATE_BASE_AND_DATA	CKM_WTLS_CLIENT_KEY_AND_MAC_DERIVE							✓
CKM_CONCATENATE_BASE_AND_KEY CKM_CONCATENATE_BASE_AND_DATA	CKM_WTLS_PRF			İ				✓
CKM_CONCATENATE_BASE_AND_DATA	CKM_CMS_SIG		✓	✓				
	CKM_CONCATENATE_BASE_AND_KEY			İ				✓
CKM_CONCATENATE_DATA_AND_BASE	CKM_CONCATENATE_BASE_AND_DATA							✓
	CKM_CONCATENATE_DATA_AND_BASE							✓
CKM_XOR_BASE_AND_DATA ✓	CKM_XOR_BASE_AND_DATA			İ				✓
CKM_EXTRACT_KEY_FROM_KEY ✓	CKM_EXTRACT_KEY_FROM_KEY							✓

¹ SR = SignRecover, VR = VerifyRecover.
² Single-part operations only.

The remainder of Section 11.17.2 will present in detail the mechanisms supported by Cryptoki and the parameters which are supplied to them.

In general, if a mechanism makes no mention of the ulMinKeyLen and ulMaxKeyLen fields of the CK MECHANISM INFO structure, then those fields have no meaning for that particular mechanism.

³ Mechanism can only be used for wrapping, not unwrapping.

12.10bject Definitions

This section includes definitions for objects required by the herein specified mechanisms.

12.2Parameter Definitions

The following definitions may be used by several mechanisms that follow in this section.

12.2.1Parameters for miscellaneous simple key derivation mechanisms

```
-CK_KEY_DERIVATION_STRING_DATA;
CK_KEY_DERIVATION_STRING_DATA_PTR
```

CK_KEY_DERIVATION_STRING_DATA is a structure that holds a pointer to a byte string and the byte string's length. It is defined as follows:

The fields of the structure have the following meanings:

```
pData pointer to the byte string

ulLen length of the byte string
```

CK_KEY_DERIVATION_STRING_DATA_PTR is a pointer to a CK_KEY_DERIVATION_STRING_DATA.

12.3X509

PKCS11 currently has no mechanisms for managing X.509 certificates however it does define the certificate object type.

To map between ISO/IEC 9594-8 (X.509) keyUsage flags for public keys and the PKCS #11 attributes for public keys, use the following table.

Table 28, Mapping of X.509 key usage flags to cryptoki attributes for public keys

Key usage flags for public keys in X.509 public key certificates	Corresponding cryptoki attributes for public keys.
dataEncipherment	CKA_ENCRYPT
digitalSignature, keyCertSign, cRLSign	CKA_VERIFY
digitalSignature, keyCertSign, cRLSign	CKA_VERIFY_RECOVER
keyAgreement	CKA_DERIVE
keyEncipherment	CKA_WRAP
nonRepudiation	CKA_VERIFY
nonRepudiation	CKA_VERIFY_RECOVER

Table 29, Mapping of X.509 key usage flags to cryptoki attributes for private keys

Key usage flags for public keys in X.509 public key certificates	Corresponding cryptoki attributes for
· · · · · · · · · · · · · · · · · · ·	CVA DECDART
dataEncipherment	CKA_DECRYPT
digitalSignature, keyCertSign, cRLSign	CKA_SIGN
digitalSignature, keyCertSign, cRLSign	CKA_SIGN_RECOVER
keyAgreement	CKA_DERIVE
keyEncipherment	CKA_UNWRAP
nonRepudiation	CKA_SIGN
nonRepudiation	CKA_SIGN_RECOVER

12.3.1 Definitions

This section defines the certificate type "CKC_X_509" and "CKC_X_509_ATTR_CERT" for type CK_CERTIFICATE_TYPE as used in the CKA_CERTIFICATE_TYPE attribute of certificate objects.

12.3.2X.509 Public Key certificate objects

X.509 certificate objects (certificate type CKC_X_509) hold X.509 public key certificates. The following table defines the X.509 certificate object attributes, in addition to the common attributes defined for this object class:

Table 30, X.509 Certificate Object Attributes

Attribute	Data type	Meaning
CKA_SUBJECT ¹	Byte array	DER-encoding of the certificate subject name
CKA_ID	Byte array	Key identifier for public/private key pair (default empty)
CKA_ISSUER	Byte array	DER-encoding of the certificate issuer name (default empty)
CKA_SERIAL_NUMBER	Byte array	DER encoding of the certificate serial number (default empty)
CKA_VALUE ¹	Byte array	BER-encoding of the certificate
CKA_URL ³	RFC2279 string	If not empty this attribute gives the URL where the complete certificate can be obtained (default empty)
CKA_HASH_OF_SUBJECT_ PUBLIC_KEY*	Byte array	SHA-1 hash of the subject public key (default empty)
CKA_HASH_OF_ISSUER_PUBLIC_KEY ⁴	Byte array	SHA-1 hash of the issuer public key (default empty)
CKA_JAVA_MIDP_SECURITY _DOMAIN	CK_ULONG	Java MIDP security domain: 0 = unspecified (default value), 1 = manufacturer, 2 = operator, 3 = third party

¹Must be specified when the object is created.

Only the CKA_ID, CKA_ISSUER, and CKA_SERIAL_NUMBER attributes may be modified after the object is created.

The CKA_ID attribute is intended as a means of distinguishing multiple public-key/private key pairs held by the same subject (whether stored in the same token or not). (Since the keys are distinguished by subject name as well as identifier, it is possible that keys for different subjects may have the same CKA_ID value without introducing any ambiguity.)

It is intended in the interests of interoperability that the subject name and key identifier for a certificate will be the same as those for the corresponding public and private keys (though it is not required that all be stored in the same token). However, Cryptoki does

²Must be specified when the object is created. Must be non-empty if CKA URL is empty.

³Must be non-empty if CKA VALUE is empty.

⁴Can only be empty if CKA_URL is empty.

not enforce this association, or even the uniqueness of the key identifier for a given subject; in particular, an application may leave the key identifier empty.

The CKA_ISSUER and CKA_SERIAL_NUMBER attributes are for compatibility with PKCS #7 and Privacy Enhanced Mail (RFC1421). Note that with the version 3 extensions to X.509 certificates, the key identifier may be carried in the certificate. It is intended that the CKA_ID value be identical to the key identifier in such a certificate extension, although this will not be enforced by Cryptoki.

The CKA_URL attribute enables the support for storage of the URL where the certificate can be found instead of the certificate itself. Storage of a URL instead of the complete certificate is often used in mobile environments.

The CKA_HASH_OF_SUBJECT_PUBLIC_KEY and CKA_HASH_OF_ISSUER_PUBLIC_KEY attributes are used to store the hashes of the public keys of the subject and the issuer. They are particularly important when only the URL is available to be able to correlate a certificate with a private key and when searching for the certificate of the issuer.

The CKA_JAVA_MIDP_SECURITY_DOMAIN attribute associates a certificate with a Java MIDP security domain.

The following is a sample template for creating an X.509 certificate object:

```
CK OBJECT CLASS class = CKO CERTIFICATE;
CK CERTIFICATE TYPE certType = CKC X 509;
CK UTF8CHAR label[] = "A certificate object";
CK_BYTE subject[] = {...};
CK_BYTE id[] = \{123\};
CK BYTE certificate[] = \{\ldots\};
CK BBOOL true = TRUE;
CK ATTRIBUTE template[] = {
 <del>{CKA CLASS, &class, sizeof(class)},</del>
  {CKA_CERTIFICATE_TYPE, &certType, sizeof(certType)};
  {CKA TOKEN, &true, sizeof(true)},
 <del>-{CKA_LABEL, label, sizeof(label) 1},</del>
  {CKA_SUBJECT, subject, sizeof(subject)},
  {CKA_ID, id, sizeof(id)},
  {CKA_VALUE, certificate, sizeof(certificate)}
+
```

12.3.3WTLS public key certificate objects

WTLS certificate objects (certificate type CKC_WTLS) hold WTLS public key certificates. The following table defines the WTLS certificate object attributes, in addition to the common attributes defined for this object class.

Table 31.	WITI	2	Cartificata	Ohioc	t Attributos
Table 31.	44 I I	•	Certificate	$\sigma \sigma \sigma \sigma$	t Attitibutes

Attribute	Data type	Meaning
CKA_SUBJECT ¹	Byte array	WTLS-encoding (Identifier type)
		of the certificate subject
CKA_ISSUER	Byte array	WTLS-encoding (Identifier type)
		of the certificate issuer (default
		empty)
CKA_VALUE ²	Byte array	WTLS-encoding of the certificate
CKA_URL ³	RFC2279	If not empty this attribute gives
	string	the URL where the complete
		certificate can be obtained
CKA_HASH_OF_SUBJECT	Byte array	SHA-1 hash of the subject public
<u>_PUBLIC_KEY</u> ⁴		key (default empty)
CKA_HASH_OF_ISSUER_P	Byte array	SHA-1 hash of the issuer public
UBLIC_KEY ⁴		key (default empty)

¹Must be specified when the object is created. Can only be empty if CKA_VALUE is empty.

Only the CKA ISSUER attribute may be modified after the object has been created.

The encoding for the CKA_SUBJECT, CKA_ISSUER, and CKA_VALUE attributes can be found in [WTLS] (see References).

The CKA_URL attribute enables the support for storage of the URL where the certificate can be found instead of the certificate itself. Storage of a URL instead of the complete certificate is often used in mobile environments.

The CKA_HASH_OF_SUBJECT_PUBLIC_KEY and CKA_HASH_OF_ISSUER_PUBLIC_KEY attributes are used to store the hashes of the public keys of the subject and the issuer. They are particularly important when only the URL is available to be able to correlate a certificate with a private key and when searching for the certificate of the issuer.

The following is a sample template for creating a WTLS certificate object:

²Must be specified when the object is created. Must be non-empty if CKA_URL is empty.

³Must be non-empty if CKA VALUE is empty.

⁴Can only be empty if CKA_URL is empty.

```
-{CKA_LABEL, label, sizeof(label) 1},
-{CKA_SUBJECT, subject, sizeof(subject)},
-{CKA_VALUE, certificate, sizeof(certificate)}
};
```

12.3.4X.509 attribute certificate objects

X.509 attribute certificate objects (certificate type CKC_X_509_ATTR_CERT) hold X.509 attribute certificates. The following table defines the X.509 attribute certificate object attributes, in addition to the common attributes defined for this object class:

Table 32, X.509 Attribute Certificate Object Attributes

Attribute	Data Type	Meaning
CKA_OWNER ¹	Byte Array	DER-encoding of the attribute certificate's subject field. This is distinct from the CKA_SUBJECT attribute contained in
		CKC_X_509 certificates because the ASN.1 syntax and encoding are different.
CKA_AC_ISSUER	Byte Array	DER-encoding of the attribute certificate's issuer field. This is distinct from the CKA_ISSUER attribute contained in CKC_X_509 certificates because the ASN.1 syntax and encoding are different. (default empty)
CKA_SERIAL_NUMBER	Byte Array	DER-encoding of the certificate serial number. (default empty)
CKA_ATTR_TYPES	Byte Array	BER-encoding of a sequence of object identifier values corresponding to the attribute types contained in the certificate. When present, this field offers an opportunity for applications to search for a particular attribute certificate without fetching and parsing the certificate itself. (default empty)
CKA_VALUE ¹	Byte Array	BER-encoding of the certificate.

⁴Must be specified when the object is created

Only the CKA_AC_ISSUER, CKA_SERIAL_NUMBER and CKA_ATTR_TYPES attributes may be modified after the object is created.

The following is a sample template for creating an X.509 attribute certificate object:

```
CK_OBJECT_CLASS class = CKO_CERTIFICATE;
CK_CERTIFICATE_TYPE certType = CKC_X_509_ATTR_CERT;
CK_UTF8CHAR label[] = "An attribute certificate object";
CK_BYTE owner[] = {...};
```

12.412.1 RSA

12.4.112.1.1 Definitions

This section defines the RSA key type "CKK_RSA" for type CK_KEY_TYPE as used in the CKA_KEY_TYPE attribute of RSA key objects.

Mechanisms:

```
CKM_RSA_PKCS_KEY_PAIR_GEN
CKM RSA PKCS
CKM_RSA_9796
CKM_RSA_X_509
CKM MD2 RSA PKCS
CKM_MD5_RSA_PKCS
CKM_SHA1_RSA_PKCS
CKM_SHA256_RSA_PKCS
CKM_SHA384_RSA_PKCS
CKM SHA512 RSA PKCS
CKM RIPEMD128 RSA PKCS
CKM_RIPEMD160_RSA_PKCS
CKM_RSA_PKCS_OAEP
CKM_RSA_X9_31_KEY_PAIR_GEN
CKM_RSA_X9_31
CKM_SHA1_RSA_X9_31
CKM_RSA_PKCS_PSS
CKM_SHA1_RSA_PKCS_PSS
CKM_SHA256_RSA_PKCS_PSS
CKM_SHA512_RSA_PKCS_PSS
CKM_SHA384_RSA_PKCS_PSS
```

12.4.212.1.2 RSA public key objects

RSA public key objects (object class CKO_PUBLIC_KEY, key type CKK_RSA) hold RSA public keys. The following table defines the RSA public key object attributes, in addition to the common attributes defined for this object class:

Table 4037, RSA Public Key Object Attributes

Attribute	Data type	Meaning
CKA_MODULUS ^{1,4}	Big integer	Modulus n
CKA_MODULUS_BITS ^{2,3}	CK_ULONG	Length in bits of modulus <i>n</i>
CKA_PUBLIC_EXPONENT ¹	Big integer	Public exponent <i>e</i>

Refer to table Table 15 Table 15 for footnotes

Depending on the token, there may be limits on the length of key components. See PKCS #1 for more information on RSA keys.

The following is a sample template for creating an RSA public key object:

```
CK_OBJECT_CLASS class = CKO_PUBLIC_KEY;
CK_KEY_TYPE keyType = CKK_RSA;
CK UTF8CHAR label[] = "An RSA public key object";
CK_BYTE modulus[] = {...};
CK BYTE exponent[] = \{...\};
CK_BBOOL true = TRUE;
CK_ATTRIBUTE template[] = {
   {CKA CLASS, &class, sizeof(class)},
   CKA_KEY_TYPE, &keyType, sizeof(keyType)},
   [CKA_TOKEN, &true, sizeof(true)],
   CKA_LABEL, label, sizeof(label)-1},
   [CKA_WRAP, &true, sizeof(true)],
    CKA_ENCRYPT, &true, sizeof(true)},
   {CKA MODULUS, modulus, sizeof(modulus)},
   {CKA_PUBLIC_EXPONENT, exponent, sizeof(exponent)}
};
```

12.4.312.1.3 RSA private key objects

RSA private key objects (object class **CKO_PRIVATE_KEY**, key type **CKK_RSA**) hold RSA private keys. The following table defines the RSA private key object attributes, in addition to the common attributes defined for this object class:

Table 4138, RSA Private Key Object Attributes

Attribute	Data type	Meaning
CKA_MODULUS ^{1,4,6}	Big integer	Modulus n
CKA_PUBLIC_EXPONENT ^{4,6}	Big integer	Public exponent <i>e</i>
CKA_PRIVATE_EXPONENT ^{1,4,6,7}	Big integer	Private exponent d
CKA_PRIME_1 ^{4,6,7}	Big integer	Prime p
CKA_PRIME_2 ^{4,6,7}	Big integer	Prime q
CKA_EXPONENT_1 ^{4,6,7}	Big integer	Private exponent <i>d</i> modulo <i>p</i> -1
CKA_EXPONENT_2 ^{4,6,7}	Big integer	Private exponent <i>d</i> modulo <i>q</i> -1
CKA_COEFFICIENT ^{4,6,7}	Big integer	CRT coefficient $q^{-1} \mod p$

Refer to table Table 15 Table 15 for footnotes

Depending on the token, there may be limits on the length of the key components. See PKCS #1 for more information on RSA keys.

Tokens vary in what they actually store for RSA private keys. Some tokens store all of the above attributes, which can assist in performing rapid RSA computations. Other tokens might store only the **CKA_MODULUS** and **CKA_PRIVATE_EXPONENT** values.

Because of this, Cryptoki is flexible in dealing with RSA private key objects. When a token generates an RSA private key, it stores whichever of the fields in Table 41 Table 38 it keeps track of. Later, if an application asks for the values of the key's various attributes, Cryptoki supplies values only for attributes whose values it can obtain (*i.e.*, if Cryptoki is asked for the value of an attribute it cannot obtain, the request fails). Note that a Cryptoki implementation may or may not be able and/or willing to supply various attributes of RSA private keys which are not actually stored on the token. *E.g.*, if a particular token stores values only for the CKA_PRIVATE_EXPONENT, CKA_PRIME_1, and CKA_PRIME_2 attributes, then Cryptoki is certainly *able* to report values for all the attributes above (since they can all be computed efficiently from these three values). However, a Cryptoki implementation may or may not actually do this extra computation. The only attributes from Table 41 Table 38 for which a Cryptoki implementation is *required* to be able to return values are CKA_MODULUS and CKA PRIVATE EXPONENT.

If an RSA private key object is created on a token, and more attributes from <u>Table 41 Table 38</u> are supplied to the object creation call than are supported by the token, the extra attributes are likely to be thrown away. If an attempt is made to create an RSA private key object on a token with insufficient attributes for that particular token, then the object creation call fails and returns CKR TEMPLATE INCOMPLETE.

Note that when generating an RSA private key, there is no **CKA_MODULUS_BITS** attribute specified. This is because RSA private keys are only generated as part of an RSA key *pair*, and the **CKA_MODULUS_BITS** attribute for the pair is specified in the template for the RSA public key.

The following is a sample template for creating an RSA private key object:

```
CK_OBJECT_CLASS class = CKO_PRIVATE_KEY;
CK_KEY_TYPE keyType = CKK_RSA;
CK UTF8CHAR label[] = "An RSA private key object";
CK_BYTE subject[] = {...};
CK_BYTE id[] = {123};
CK_BYTE modulus[] = {...};
CK BYTE publicExponent[] = {...};
CK_BYTE privateExponent[] = {...};
CK_BYTE prime1[] = {...};
CK_BYTE prime2[] = {...};
CK_BYTE exponent1[] = {...};
CK_BYTE exponent2[] = \{...\};
CK BYTE coefficient[] = {...};
CK_BBOOL true = TRUE;
CK_ATTRIBUTE template[] = {
  {CKA_CLASS, &class, sizeof(class)},
  {CKA_KEY_TYPE, &keyType, sizeof(keyType)},
  {CKA_TOKEN, &true, sizeof(true)},
   CKA_LABEL, label, sizeof(label)-1},
  {CKA_SUBJECT, subject, sizeof(subject)},
```

<u>129</u>. <u>Mechanisms</u> 211

12.4.412.1.4 PKCS #1 RSA key pair generation

The PKCS #1 RSA key pair generation mechanism, denoted CKM_RSA_PKCS_KEY_PAIR_GEN, is a key pair generation mechanism based on the RSA public-key cryptosystem, as defined in PKCS #1.

It does not have a parameter.

The mechanism generates RSA public/private key pairs with a particular modulus length in bits and public exponent, as specified in the **CKA_MODULUS_BITS** and **CKA_PUBLIC_EXPONENT** attributes of the template for the public key. The **CKA_PUBLIC_EXPONENT** may be omitted in which case the mechanism shall supply the public exponent attribute using the default value of 0x10001 (65537). Specific implementations may use a random value or an alternative default if 0x10001 cannot be used by the token.

Note: Implementations strictly compliant with version 2.11 or prior versions may generate an error if this attribute is omitted from the template. Experience has shown implementations of 2.11 prior allow that many and did the **CKA PUBLIC EXPONENT** attribute to be omitted from the template, and behaved as described above. The mechanism contributes the CKA CLASS, CKA KEY TYPE, CKA MODULUS, and CKA PUBLIC EXPONENT attributes to the new public key. CKA PUBLIC EXPONENT will be copied from the template if supplied. CKR TEMPLATE INCONSISTENT shall be returned if the implementation cannot use the supplied exponent value. It contributes the CKA CLASS **CKA KEY TYPE** attributes to the new private key; it may also contribute some of the following attributes the new private key: CKA MODULUS, to CKA PUBLIC EXPONENT, CKA PRIVATE EXPONENT, CKA PRIME 1. CKA EXPONENT 1, CKA PRIME 2, CKA EXPONENT 2, **CKA COEFFICIENT**. Other attributes supported by the RSA public and private key types (specifically, the flags indicating which functions the keys support) may also be specified in the templates for the keys, or else are assigned default initial values.

For this mechanism, the *ulMinKeySize* and *ulMaxKeySize* fields of the **CK_MECHANISM_INFO** structure specify the supported range of RSA modulus sizes, in bits.

12.4.512.1.5 X9.31 RSA key pair generation

The X9.31 RSA key pair generation mechanism, denoted **CKM_RSA_X9_31_KEY_PAIR_GEN**, is a key pair generation mechanism based on the RSA public-key cryptosystem, as defined in X9.31.

It does not have a parameter.

The mechanism generates RSA public/private key pairs with a particular modulus length in bits and public exponent, as specified in the **CKA_MODULUS_BITS** and **CKA_PUBLIC_EXPONENT** attributes of the template for the public key.

The mechanism contributes the CKA_CLASS, CKA_KEY_TYPE, CKA_MODULUS, and CKA_PUBLIC_EXPONENT attributes to the new public key. It contributes the CKA_CLASS and CKA_KEY_TYPE attributes to the new private key; it may also contribute some of the following attributes to the new private key: CKA_MODULUS, CKA_PUBLIC_EXPONENT, CKA_PRIVATE_EXPONENT, CKA_PRIME_1, CKA_PRIME_2, CKA_EXPONENT_1, CKA_EXPONENT_2, CKA_COEFFICIENT. Other attributes supported by the RSA public and private key types (specifically, the flags indicating which functions the keys support) may also be specified in the templates for the keys, or else are assigned default initial values. Unlike the CKM_RSA_PKCS_KEY_PAIR_GEN mechanism, this mechanism is guaranteed to generate *p* and *q* values, CKA_PRIME_1 and CKA_PRIME_2 respectively, that meet the strong primes requirement of X9.31.

For this mechanism, the *ulMinKeySize* and *ulMaxKeySize* fields of the **CK_MECHANISM_INFO** structure specify the supported range of RSA modulus sizes, in bits.

12.4.612.1.6 PKCS #1 v1.5 RSA

The PKCS #1 v1.5 RSA mechanism, denoted **CKM_RSA_PKCS**, is a multi-purpose mechanism based on the RSA public-key cryptosystem and the block formats initially defined in PKCS #1 v1.5. It supports single-part encryption and decryption; single-part signatures and verification with and without message recovery; key wrapping; and key unwrapping. This mechanism corresponds only to the part of PKCS #1 v1.5 that involves RSA; it does not compute a message digest or a DigestInfo encoding as specified for the md2withRSAEncryption and md5withRSAEncryption algorithms in PKCS #1 v1.5.

This mechanism does not have a parameter.

129. MECHANISMS 213

This mechanism can wrap and unwrap any secret key of appropriate length. Of course, a particular token may not be able to wrap/unwrap every appropriate-length secret key that it supports. For wrapping, the "input" to the encryption operation is the value of the CKA VALUE attribute of the key that is wrapped; similarly for unwrapping. The mechanism does not wrap the key type or any other information about the key, except the key length; the application must convey these separately. In particular, the mechanism contributes only the CKA CLASS and CKA VALUE (and CKA VALUE LEN, if the key has it) attributes to the recovered key during unwrapping; other attributes must be specified in the template.

Constraints on key types and the length of the data are summarized in the following table. For encryption, decryption, signatures and signature verification, the input and output data may begin at the same location in memory. In the table, k is the length in bytes of the RSA modulus.

Function	Key type	Input length	Output length	Comments
C_Encrypt ¹	RSA public key	≤ <i>k</i> -11	k	block type 02
C_Decrypt ¹	RSA private key	k	≤ <i>k</i> -11	block type 02
C_Sign ¹	RSA private key	≤ <i>k</i> -11	k	block type 01
C_SignRecover	RSA private key	≤ <i>k</i> -11	k	block type 01
C_Verify ¹	RSA public key	$\leq k$ -11, k^2	N/A	block type 01
C_VerifyRecover	RSA public key	k	≤ <i>k</i> -11	block type 01
C_WrapKey	RSA public key	≤ <i>k</i> -11	k	block type 02
C_UnwrapKey	RSA private key	k	≤ <i>k</i> -11	block type 02
Single-part operati				

Table 4239, PKCS #1 v1.5 RSA: Key And Data Length

For this mechanism, the *ulMinKeySize* and *ulMaxKeySize* fields of the CK MECHANISM INFO structure specify the supported range of RSA modulus sizes, in bits.

12.4.712.1.7 PKCS #1 RSA OAEP mechanism parameters

♦ CK RSA PKCS MGF TYPE; CK RSA PKCS MGF TYPE PTR

CK RSA PKCS MGF TYPE is used to indicate the Message Generation Function (MGF) applied to a message block when formatting a message block for the PKCS #1 OAEP encryption scheme or the PKCS #1 PSS signature scheme. It is defined as follows:

typedef CK_ULONG CK_RSA_PKCS_MGF_TYPE;

² Data length, signature length.

The following MGFs are defined in PKCS #1. The following table lists the defined functions

Table 4340, PKCS #1 Mask Generation Functions

Source Identifier	Value
CKG_MGF1_SHA1	0x00000001
CKG_MGF1_SHA256	0x00000002
CKG_MGF1_SHA384	0x00000003
CKG_MGF1_SHA512	0x00000004

CK_RSA_PKCS_MGF_TYPE_PTR is a pointer to a CK_RSA_PKCS_ MGF_TYPE.

♦ CK_RSA_PKCS_OAEP_SOURCE_TYPE; CK_RSA_PKCS_OAEP_SOURCE_TYPE_PTR

CK_RSA_PKCS_OAEP_SOURCE_TYPE is used to indicate the source of the encoding parameter when formatting a message block for the PKCS #1 OAEP encryption scheme. It is defined as follows:

typedef CK_ULONG CK_RSA_PKCS_OAEP_SOURCE_TYPE;

The following encoding parameter sources are defined in PKCS #1. The following table lists the defined sources along with the corresponding data type for the *pSourceData* field in the **CK_RSA_PKCS_OAEP_PARAMS** structure defined below.

Table 4441, PKCS #1 RSA OAEP: Encoding parameter sources

Source Identifier	Value	Data Type
CKZ_DATA_SPECIFIED	0x00000001	Array of CK_BYTE containing the value of the encoding parameter. If the parameter is empty, <i>pSourceData</i> must be NULL and <i>ulSourceDataLen</i> must be zero.

CK_RSA_PKCS_OAEP_SOURCE_TYPE_PTR is a pointer to a CK_RSA_PKCS_OAEP_SOURCE_TYPE.

<u>129</u>. <u>Mechanisms</u> 215

♦ CK RSA PKCS OAEP PARAMS; CK RSA PKCS OAEP PARAMS PTR

CK_RSA_PKCS_OAEP_PARAMS is a structure that provides the parameters to the CKM_RSA_PKCS_OAEP mechanism. The structure is defined as follows:

```
typedef struct CK_RSA_PKCS_OAEP_PARAMS {
    CK_MECHANISM_TYPE hashAlg;
    CK_RSA_PKCS_MGF_TYPE mgf;
    CK_RSA_PKCS_OAEP_SOURCE_TYPE source;
    CK_VOID_PTR pSourceData;
    CK_ULONG ulSourceDataLen;
} CK_RSA_PKCS_OAEP_PARAMS;
```

The fields of the structure have the following meanings:

```
    hashAlg mechanism ID of the message digest algorithm used to calculate the digest of the encoding parameter
    mgf mask generation function to use on the encoded block
    source source of the encoding parameter
    pSourceData data used as the input for the encoding parameter source
    ulSourceDataLen length of the encoding parameter source input
```

CK_RSA_PKCS_OAEP_PARAMS_PTR is a pointer to a CK_RSA_PKCS_OAEP_PARAMS.

12.4.812.1.8 PKCS #1 RSA OAEP

The PKCS #1 RSA OAEP mechanism, denoted **CKM_RSA_PKCS_OAEP**, is a multipurpose mechanism based on the RSA public-key cryptosystem and the OAEP block format defined in PKCS #1. It supports single-part encryption and decryption; key wrapping; and key unwrapping.

It has a parameter, a CK_RSA_PKCS_OAEP_PARAMS structure.

This mechanism can wrap and unwrap any secret key of appropriate length. Of course, a particular token may not be able to wrap/unwrap every appropriate-length secret key that it supports. For wrapping, the "input" to the encryption operation is the value of the **CKA_VALUE** attribute of the key that is wrapped; similarly for unwrapping. The mechanism does not wrap the key type or any other information about the key, except the key length; the application must convey these separately. In particular, the mechanism contributes only the **CKA_CLASS** and **CKA_VALUE** (and **CKA_VALUE_LEN**, if the

key has it) attributes to the recovered key during unwrapping; other attributes must be specified in the template.

Constraints on key types and the length of the data are summarized in the following table. For encryption and decryption, the input and output data may begin at the same location in memory. In the table, k is the length in bytes of the RSA modulus, and hLen is the output length of the message digest algorithm specified by the hashAlg field of the $CK_RSA_PKCS_OAEP_PARAMS$ structure.

Table 4542, PKCS #1 RSA OAEP: Key And Data Length

Function	Key type	Input length	Output length
C_Encrypt ¹	RSA public key	$\leq k$ -2-2 h Len	k
C_Decrypt ¹	RSA private key	k	$\leq k$ -2-2 h Len
C_WrapKey	RSA public key	$\leq k$ -2-2 h Len	k
C_UnwrapKey	RSA private key	k	≤ <i>k</i> -2-2 <i>h</i> Len

¹ Single-part operations only.

For this mechanism, the *ulMinKeySize* and *ulMaxKeySize* fields of the **CK_MECHANISM_INFO** structure specify the supported range of RSA modulus sizes, in bits.

12.4.912.1.9 PKCS #1 RSA PSS mechanism parameters

♦ CK_RSA_PKCS_PSS_PARAMS; CK_RSA_PKCS_PSS_PARAMS PTR

CK_RSA_PKCS_PSS_PARAMS is a structure that provides the parameters to the CKM_RSA_PKCS_PSS mechanism. The structure is defined as follows:

```
typedef struct CK_RSA_PKCS_PSS_PARAMS {
    CK_MECHANISM_TYPE hashAlg;
    CK_RSA_PKCS_MGF_TYPE mgf;
    CK_ULONG sLen;
} CK_RSA_PKCS_PSS_PARAMS;
```

The fields of the structure have the following meanings:

hashAlg

hash algorithm used in the PSS encoding; if the signature mechanism does not include message hashing, then this value must be the mechanism used by the application to generate the message hash; if the signature mechanism includes hashing, then this value

must match the hash algorithm indicated by the signature mechanism

mgf mask generation function to use on the encoded block

sLen length, in bytes, of the salt value used in the PSS encoding; typical values are the length of the message hash and zero

CK_RSA_PKCS_PSS_PARAMS_PTR is a pointer to a CK_RSA_PKCS_PSS_PARAMS.

12.4.1012.1.10 PKCS #1 RSA PSS

The PKCS #1 RSA PSS mechanism, denoted **CKM_RSA_PKCS_PSS**, is a mechanism based on the RSA public-key cryptosystem and the PSS block format defined in PKCS #1. It supports single-part signature generation and verification without message recovery. This mechanism corresponds only to the part of PKCS #1 that involves block formatting and RSA, given a hash value; it does not compute a hash value on the message to be signed.

It has a parameter, a $CK_RSA_PKCS_PSS_PARAMS$ structure. The *sLen* field must be less than or equal to k^* -2-hLen and hLen is the length of the input to the C_Sign or C_Verify function. k^* is the length in bytes of the RSA modulus, except if the length in bits of the RSA modulus is one more than a multiple of 8, in which case k^* is one less than the length in bytes of the RSA modulus.

Constraints on key types and the length of the data are summarized in the following table. In the table, k is the length in bytes of the RSA.

Table 4643, PKCS #1 RSA PSS: Key And Data Length

Function	Key type	Input length	Output length
C_Sign ¹	RSA private key	hLen	k
C_Verify ¹	RSA public key	hLen, k	N/A

¹ Single-part operations only.

For this mechanism, the *ulMinKeySize* and *ulMaxKeySize* fields of the **CK_MECHANISM_INFO** structure specify the supported range of RSA modulus sizes, in bits.

² Data length, signature length.

12.4.1112.1.11 ISO/IEC 9796 RSA

The ISO/IEC 9796 RSA mechanism, denoted CKM RSA 9796, is a mechanism for single-part signatures and verification with and without message recovery based on the RSA public-key cryptosystem and the block formats defined in ISO/IEC 9796 and its annex A.

This mechanism processes only byte strings, whereas ISO/IEC 9796 operates on bit strings. Accordingly, the following transformations are performed:

- Data is converted between byte and bit string formats by interpreting the mostsignificant bit of the leading byte of the byte string as the leftmost bit of the bit string, and the least-significant bit of the trailing byte of the byte string as the rightmost bit of the bit string (this assumes the length in bits of the data is a multiple of 8).
- A signature is converted from a bit string to a byte string by padding the bit string on the left with 0 to 7 zero bits so that the resulting length in bits is a multiple of 8, and converting the resulting bit string as above; it is converted from a byte string to a bit string by converting the byte string as above, and removing bits from the left so that the resulting length in bits is the same as that of the RSA modulus.

This mechanism does not have a parameter.

Constraints on key types and the length of input and output data are summarized in the following table. In the table, k is the length in bytes of the RSA modulus.

Table 4744.	ISO/IEC 9796	RSA: Kev	And Data	Length
1 abic 17 1 19	IDOMEDIC JAJO	110/11. 110	mu Data	Longin

Function	Key type Input length		Output length
C_Sign ¹	RSA private key	$\leq \lfloor k/2 \rfloor$	k
C_SignRecover	RSA private key	≤ \[k/2 \]	k
C_Verify ¹	RSA public key	$\leq \lfloor k/2 \rfloor, k^2$	N/A
C_VerifyRecover	RSA public key	k	≤ _k/2 _

For this mechanism, the ulMinKeySize and ulMaxKeySize fields of the CK MECHANISM INFO structure specify the supported range of RSA modulus sizes, in bits.

12.4.1212.1.12 X.509 (raw) RSA

The X.509 (raw) RSA mechanism, denoted CKM RSA X 509, is a multi-purpose mechanism based on the RSA public-key cryptosystem. It supports single-part encryption

¹ Single-part operations only. ² Data length, signature length.

and decryption; single-part signatures and verification with and without message recovery; key wrapping; and key unwrapping. All these operations are based on so-called "raw" RSA, as assumed in X.509.

"Raw" RSA as defined here encrypts a byte string by converting it to an integer, most-significant byte first, applying "raw" RSA exponentiation, and converting the result to a byte string, most-significant byte first. The input string, considered as an integer, must be less than the modulus; the output string is also less than the modulus.

This mechanism does not have a parameter.

This mechanism can wrap and unwrap any secret key of appropriate length. Of course, a particular token may not be able to wrap/unwrap every appropriate-length secret key that it supports. For wrapping, the "input" to the encryption operation is the value of the **CKA_VALUE** attribute of the key that is wrapped; similarly for unwrapping. The mechanism does not wrap the key type, key length, or any other information about the key; the application must convey these separately, and supply them when unwrapping the key.

Unfortunately, X.509 does not specify how to perform padding for RSA encryption. For this mechanism, padding should be performed by prepending plaintext data with 0-valued bytes. In effect, to encrypt the sequence of plaintext bytes b_1 b_2 ... b_n ($n \le k$), Cryptoki forms $P=2^{n-1}b_1+2^{n-2}b_2+...+b_n$. This number must be less than the RSA modulus. The k-byte ciphertext (k is the length in bytes of the RSA modulus) is produced by raising P to the RSA public exponent modulo the RSA modulus. Decryption of a k-byte ciphertext C is accomplished by raising C to the RSA private exponent modulo the RSA modulus, and returning the resulting value as a sequence of exactly k bytes. If the resulting plaintext is to be used to produce an unwrapped key, then however many bytes are specified in the template for the length of the key are taken *from the end* of this sequence of bytes.

Technically, the above procedures may differ very slightly from certain details of what is specified in X.509.

Executing cryptographic operations using this mechanism can result in the error returns CKR_DATA_INVALID (if plaintext is supplied which has the same length as the RSA modulus and is numerically at least as large as the modulus) and CKR_ENCRYPTED_DATA_INVALID (if ciphertext is supplied which has the same length as the RSA modulus and is numerically at least as large as the modulus).

Constraints on key types and the length of input and output data are summarized in the following table. In the table, k is the length in bytes of the RSA modulus.

Function	Key type	Input length	Output length
C_Encrypt ¹	RSA public key	$\leq k$	k
C_Decrypt ¹	RSA private key	k	k
C_Sign ¹	RSA private key	$\leq k$	k
C_SignRecover	RSA private key	$\leq k$	k
C_Verify ¹	RSA public key	$\leq k, k^2$	N/A
C_VerifyRecover	RSA public key	k	k
C_WrapKey	RSA public key	$\leq k$	k
C_UnwrapKey	RSA private key	k	$\leq k$ (specified in template)

Table 4845, X.509 (Raw) RSA: Key And Data Length

For this mechanism, the *ulMinKeySize* and *ulMaxKeySize* fields of the **CK_MECHANISM_INFO** structure specify the supported range of RSA modulus sizes, in bits.

This mechanism is intended for compatibility with applications that do not follow the PKCS #1 or ISO/IEC 9796 block formats.

<u>12.4.13</u>12.1.13 ANSI X9.31 RSA

The ANSI X9.31 RSA mechanism, denoted **CKM_RSA_X9_31**, is a mechanism for single-part signatures and verification without message recovery based on the RSA public-key cryptosystem and the block formats defined in ANSI X9.31.

This mechanism applies the header and padding fields of the hash encapsulation. The trailer field must be applied by the application.

This mechanism processes only byte strings, whereas ANSI X9.31 operates on bit strings. Accordingly, the following transformations are performed:

- Data is converted between byte and bit string formats by interpreting the most-significant bit of the leading byte of the byte string as the leftmost bit of the bit string, and the least-significant bit of the trailing byte of the byte string as the rightmost bit of the bit string (this assumes the length in bits of the data is a multiple of 8).
- A signature is converted from a bit string to a byte string by padding the bit string on the left with 0 to 7 zero bits so that the resulting length in bits is a multiple of 8, and converting the resulting bit string as above; it is converted from a byte string to a bit string by converting the byte string as above, and removing bits from the left so that the resulting length in bits is the same as that of the RSA modulus.

¹ Single-part operations only.

² Data length, signature length.

This mechanism does not have a parameter.

Constraints on key types and the length of input and output data are summarized in the following table. In the table, k is the length in bytes of the RSA modulus. For all operations, the k value must be at least 128 and a multiple of 32 as specified in ANSI X9.31.

Table 4946, ANSI X9.31 RSA: Key And Data Length

Function	Key type	Input length	Output length
C_Sign ¹	RSA private key	≤ <i>k</i> -2	k
C_Verify ¹	RSA public key	$\leq k-2, k^2$	N/A

¹ Single-part operations only.

For this mechanism, the *ulMinKeySize* and *ulMaxKeySize* fields of the **CK_MECHANISM_INFO** structure specify the supported range of RSA modulus sizes, in bits.

12.4.1412.1.14 PKCS #1 v1.5 RSA signature with MD2, MD5, SHA-1, SHA-256, SHA-384, SHA-512, RIPE-MD 128 or RIPE-MD 160

The PKCS #1 v1.5 RSA signature with MD2 mechanism, denoted CKM_MD2_RSA_PKCS, performs single- and multiple-part digital signatures and verification operations without message recovery. The operations performed are as described initially in PKCS #1 v1.5 with the object identifier md2WithRSAEncryption, and as in the scheme RSASSA-PKCS1-v1_5 in the current version of PKCS #1, where the underlying hash function is MD2.

Similarly, the PKCS #1 v1.5 RSA signature with MD5 mechanism, denoted **CKM_MD5_RSA_PKCS**, performs the same operations described in PKCS #1 with the object identifier md5WithRSAEncryption. The PKCS #1 v1.5 RSA signature with SHA-1 mechanism, denoted **CKM_SHA1_RSA_PKCS**, performs the same operations, except that it uses the hash function SHA-1 with object identifier sha1WithRSAEncryption.

Likewise, the PKCS #1 v1.5 RSA signature with SHA-256, SHA-384, and SHA-512 mechanisms, denoted **CKM_SHA256_RSA_PKCS**, **CKM_SHA384_RSA_PKCS**, and **CKM_SHA512_RSA_PKCS** respectively, perform the same operations using the SHA-256, SHA-384 and SHA-512 hash functions with the object identifiers sha256WithRSAEncryption, sha384WithRSAEncryption and sha384WithRSAEncryption respectively.

² Data length, signature length.

The PKCS #1 v1.5 RSA signature with RIPEMD-128 or RIPEMD-160, denoted CKM_RIPEMD128_RSA_PKCS and CKM_RIPEMD160_RSA_PKCS respectively, perform the same operations using the RIPE-MD 128 and RIPE-MD 160 hash functions.

None of these mechanisms has a parameter.

Constraints on key types and the length of the data for these mechanisms are summarized in the following table. In the table, k is the length in bytes of the RSA modulus. For the PKCS #1 v1.5 RSA signature with MD2 and PKCS #1 v1.5 RSA signature with MD5 mechanisms, k must be at least 27; for the PKCS #1 v1.5 RSA signature with SHA-1 mechanism, k must be at least 31, and so on for other underlying hash functions, where the minimum is always 11 bytes more than the length of the hash value.

Table <u>50</u>47, PKCS #1 v1.5 RSA Signatures with Various Hash Functions: Key And Data Length

Function	Key type	Input length	Output length	Comments
C_Sign	RSA private key	any	k	block type 01
C_Verify	RSA public key	any, k^2	N/A	block type 01

² Data length, signature length.

For these mechanisms, the *ulMinKeySize* and *ulMaxKeySize* fields of the **CK_MECHANISM_INFO** structure specify the supported range of RSA modulus sizes, in bits.

<u>12.4.1512.1.15</u> PKCS #1 RSA PSS signature with SHA-1, SHA-256, SHA-384 or SHA-512

The PKCS #1 RSA PSS signature with SHA-1 mechanism, denoted CKM_SHA1_RSA_PKCS_PSS, performs single- and multiple-part digital signatures and verification operations without message recovery. The operations performed are as described in PKCS #1 with the object identifier id-RSASSA-PSS, i.e., as in the scheme RSASSA-PSS in PKCS #1 where the underlying hash function is SHA-1.

The PKCS #1 RSA PSS signature with SHA-256, SHA-384, and SHA-512 mechanisms, denoted **CKM_SHA256_RSA_PKCS_PSS**, **CKM_SHA384_RSA_PKCS_PSS**, and **CKM_SHA512_RSA_PKCS_PSS** respectively, perform the same operations using the SHA-256, SHA-384 and SHA-512 hash functions.

The mechanisms have a parameter, a CK_RSA_PKCS_PSS_PARAMS structure. The *sLen* field must be less than or equal to k^* -2-hLen where hLen is the length in bytes of the hash value. k^* is the length in bytes of the RSA modulus, except if the length in bits

of the RSA modulus is one more than a multiple of 8, in which case k^* is one less than the length in bytes of the RSA modulus.

Constraints on key types and the length of the data are summarized in the following table. In the table, k is the length in bytes of the RSA modulus.

Table <u>5148</u>, PKCS #1 RSA PSS Signatures with Various Hash Functions: Key And Data Length

Function	Key type	Input length	Output length
C_Sign	RSA private key	any	k
C_Verify	RSA public key	any, k^2	N/A

² Data length, signature length.

For this mechanism, the *ulMinKeySize* and *ulMaxKeySize* fields of the **CK_MECHANISM_INFO** structure specify the supported range of RSA modulus sizes, in bits.

12.4.1612.1.16 ANSI X9.31 RSA signature with SHA-1

The ANSI X9.31 RSA signature with SHA-1 mechanism, denoted **CKM_SHA1_RSA_X9_31**, performs single- and multiple-part digital signatures and verification operations without message recovery. The operations performed are as described in ANSI X9.31.

This mechanism does not have a parameter.

Constraints on key types and the length of the data for these mechanisms are summarized in the following table. In the table, k is the length in bytes of the RSA modulus. For all operations, the k value must be at least 128 and a multiple of 32 as specified in ANSI X9.31.

Table 5249, ANSI X9.31 RSA Signatures with SHA-1: Key And Data Length

Function	Key type	Input length	Output length
C_Sign	RSA private key	any	k
C_Verify	RSA public key	any, k^2	N/A

² Data length, signature length.

For these mechanisms, the *ulMinKeySize* and *ulMaxKeySize* fields of the **CK_MECHANISM_INFO** structure specify the supported range of RSA modulus sizes, in bits.

12.512.2 DSA

12.5.112.2.1 Definitions

This section defines the key type "CKK_DSA" for type CK_KEY_TYPE as used in the CKA KEY TYPE attribute of DSA key objects.

Mechanisms:

```
CKM_DSA_KEY_PAIR_GEN
CKM_DSA
CKM_DSA_SHA1
CKM_DSA_PARAMETER_GEN
CKM_FORTEZZA_TIMESTAMP
```

12.5.212.2.2 DSA public key objects

DSA public key objects (object class **CKO_PUBLIC_KEY**, key type **CKK_DSA**) hold DSA public keys. The following table defines the DSA public key object attributes, in addition to the common attributes defined for this object class:

Table 5350, DSA Public Key Object Attributes

Attribute	Data type	Meaning
CKA_PRIME ^{1,3}	Big integer	Prime <i>p</i> (512 to 1024 bits, in steps of 64 bits)
CKA_SUBPRIME ^{1,3}	Big integer	Subprime <i>q</i> (160 bits)
CKA_BASE ^{1,3}	Big integer	Base g
CKA_VALUE ^{1,4}	Big integer	Public value y

Refer to table Table 15Table 15 for footnotes

The **CKA_PRIME**, **CKA_SUBPRIME** and **CKA_BASE** attribute values are collectively the "DSA domain parameters". See FIPS PUB 186-2 for more information on DSA keys.

The following is a sample template for creating a DSA public key object:

```
{CKA_TOKEN, &true, sizeof(true)},
{CKA_LABEL, label, sizeof(label)-1},
{CKA_PRIME, prime, sizeof(prime)},
{CKA_SUBPRIME, subprime, sizeof(subprime)},
{CKA_BASE, base, sizeof(base)},
{CKA_VALUE, value, sizeof(value)}
};
```

12.5.312.2.3 DSA private key objects

DSA private key objects (object class **CKO_PRIVATE_KEY**, key type **CKK_DSA**) hold DSA private keys. The following table defines the DSA private key object attributes, in addition to the common attributes defined for this object class:

Table <u>5451</u>, DSA Private Key Object Attributes

Attribute	Data type	Meaning
CKA_PRIME ^{1,4,6}	Big integer	Prime <i>p</i> (512 to 1024 bits, in steps of 64 bits)
CKA_SUBPRIME ^{1,4,6}	Big integer	Subprime q (160 bits)
CKA_BASE ^{1,4,6}	Big integer	Base g
CKA_VALUE ^{1,4,6,7}	Big integer	Private value <i>x</i>

Refer to table Table 15 Table 15 for footnotes

The **CKA_PRIME**, **CKA_SUBPRIME** and **CKA_BASE** attribute values are collectively the "DSA domain parameters". See FIPS PUB 186-2 for more information on DSA keys.

Note that when generating a DSA private key, the DSA domain parameters are *not* specified in the key's template. This is because DSA private keys are only generated as part of a DSA key *pair*, and the DSA domain parameters for the pair are specified in the template for the DSA public key.

The following is a sample template for creating a DSA private key object:

```
CK_OBJECT_CLASS class = CKO_PRIVATE_KEY;
CK_KEY_TYPE keyType = CKK_DSA;
CK_UTF8CHAR label[] = "A DSA private key object";
CK_BYTE subject[] = {...};
CK_BYTE id[] = {123};
CK_BYTE prime[] = {...};
CK_BYTE subprime[] = {...};
CK_BYTE base[] = {...};
CK_BYTE value[] = {...};
CK_BYTE value[] = {...};
CK_BBOOL true = TRUE;
CK_ATTRIBUTE template[] = {
    {CKA_CLASS, &class, sizeof(class)},
    {CKA_KEY_TYPE, &keyType, sizeof(keyType)},
```

```
{CKA_TOKEN, &true, sizeof(true)},
{CKA_LABEL, label, sizeof(label)-1},
{CKA_SUBJECT, subject, sizeof(subject)},
{CKA_ID, id, sizeof(id)},
{CKA_SENSITIVE, &true, sizeof(true)},
{CKA_SIGN, &true, sizeof(true)},
{CKA_PRIME, prime, sizeof(prime)},
{CKA_SUBPRIME, subprime, sizeof(subprime)},
{CKA_BASE, base, sizeof(base)},
{CKA_VALUE, value, sizeof(value)}
};
```

12.5.412.2.4 DSA domain parameter objects

DSA domain parameter objects (object class **CKO_DOMAIN_PARAMETERS**, key type **CKK_DSA**) hold DSA domain parameters. The following table defines the DSA domain parameter object attributes, in addition to the common attributes defined for this object class:

Table 5552, DSA Domain Parameter Object Attributes

Attribute	Data type	Meaning
CKA_PRIME ^{1,4}	Big integer	Prime p (512 to 1024 bits, in steps of 64 bits)
CKA_SUBPRIME ^{1,4}	Big integer	Subprime <i>q</i> (160 bits)
CKA_BASE ^{1,4}	Big integer	Base g
CKA_PRIME_BITS ^{2,3}	CK_ULONG	Length of the prime value.

Refer to table Table 15 Table 15 for footnotes

The **CKA_PRIME**, **CKA_SUBPRIME** and **CKA_BASE** attribute values are collectively the "DSA domain parameters". See FIPS PUB 186-2 for more information on DSA domain parameters.

The following is a sample template for creating a DSA domain parameter object:

```
CK_OBJECT_CLASS class = CKO_DOMAIN_PARAMETERS;
CK_KEY_TYPE keyType = CKK_DSA;
CK_UTF8CHAR label[] = "A DSA domain parameter object";
CK_BYTE prime[] = {...};
CK_BYTE subprime[] = {...};
CK_BYTE base[] = {...};
CK_BYTE base[] = {...};
CK_BBOOL true = TRUE;
CK_ATTRIBUTE template[] = {
    {CKA_CLASS, &class, sizeof(class)},
    {CKA_KEY_TYPE, &keyType, sizeof(keyType)},
    {CKA_TOKEN, &true, sizeof(true)},
    {CKA_LABEL, label, sizeof(label)-1},
    {CKA_PRIME, prime, sizeof(prime)},
    {CKA_SUBPRIME, subprime, sizeof(subprime)},
```

```
{CKA_BASE, base, sizeof(base)},
};
```

12.5.512.2.5 DSA key pair generation

The DSA key pair generation mechanism, denoted **CKM_DSA_KEY_PAIR_GEN**, is a key pair generation mechanism based on the Digital Signature Algorithm defined in FIPS PUB 186-2.

This mechanism does not have a parameter.

The mechanism generates DSA public/private key pairs with a particular prime, subprime and base, as specified in the CKA_PRIME, CKA_SUBPRIME, and CKA_BASE attributes of the template for the public key.

The mechanism contributes the CKA_CLASS, CKA_KEY_TYPE, and CKA_VALUE attributes to the new public key and the CKA_CLASS, CKA_KEY_TYPE, CKA_PRIME, CKA_SUBPRIME, CKA_BASE, and CKA_VALUE attributes to the new private key. Other attributes supported by the DSA public and private key types (specifically, the flags indicating which functions the keys support) may also be specified in the templates for the keys, or else are assigned default initial values.

For this mechanism, the *ulMinKeySize* and *ulMaxKeySize* fields of the **CK_MECHANISM_INFO** structure specify the supported range of DSA prime sizes, in bits.

12.5.612.2.6 DSA domain parameter generation

The DSA domain parameter generation mechanism, denoted CKM_DSA_PARAMETER_GEN, is a domain parameter generation mechanism based on the Digital Signature Algorithm defined in FIPS PUB 186-2.

This mechanism does not have a parameter.

The mechanism generates DSA domain parameters with a particular prime length in bits, as specified in the **CKA PRIME BITS** attribute of the template.

The mechanism contributes the CKA_CLASS, CKA_KEY_TYPE, CKA_PRIME, CKA_SUBPRIME, CKA_BASE and CKA_PRIME_BITS attributes to the new object. Other attributes supported by the DSA domain parameter types may also be specified in the template, or else are assigned default initial values.

For this mechanism, the *ulMinKeySize* and *ulMaxKeySize* fields of the **CK_MECHANISM_INFO** structure specify the supported range of DSA prime sizes, in bits.

12.5.712.2.7 DSA without hashing

The DSA without hashing mechanism, denoted **CKM_DSA**, is a mechanism for single-part signatures and verification based on the Digital Signature Algorithm defined in FIPS PUB 186-2. (This mechanism corresponds only to the part of DSA that processes the 20-byte hash value; it does not compute the hash value.)

For the purposes of this mechanism, a DSA signature is a 40-byte string, corresponding to the concatenation of the DSA values r and s, each represented most-significant byte first

It does not have a parameter.

Constraints on key types and the length of data are summarized in the following table:

Table 5653, DSA: Key And Data Length

Function	Key type	Input length	Output length
C_Sign ¹	DSA private key	20	40
C_Verify ¹	DSA public key	$20, 40^2$	N/A

¹ Single-part operations only.

For this mechanism, the *ulMinKeySize* and *ulMaxKeySize* fields of the **CK_MECHANISM_INFO** structure specify the supported range of DSA prime sizes, in bits.

12.5.812.2.8 DSA with SHA-1

The DSA with SHA-1 mechanism, denoted **CKM_DSA_SHA1**, is a mechanism for single- and multiple-part signatures and verification based on the Digital Signature Algorithm defined in FIPS PUB 186-2. This mechanism computes the entire DSA specification, including the hashing with SHA-1.

For the purposes of this mechanism, a DSA signature is a 40-byte string, corresponding to the concatenation of the DSA values r and s, each represented most-significant byte first.

This mechanism does not have a parameter.

Constraints on key types and the length of data are summarized in the following table:

² Data length, signature length.

129. MECHANISMS 229

Table <u>5754</u> , DSA with SHA-1: Key And Data Lengtl	Table 5754.	DSA wi	th SHA-1:	Kev And	l Data l	Length
---	--------------------	--------	-----------	---------	----------	--------

Function	Key type	Input length	Output length
C_Sign	DSA private key	any	40
C_Verify	DSA public key	any, 40^2	N/A

² Data length, signature length.

For this mechanism, the *ulMinKeySize* and *ulMaxKeySize* fields of the **CK_MECHANISM_INFO** structure specify the supported range of DSA prime sizes, in bits.

12.5.912.2.9 FORTEZZA timestamp

The FORTEZZA timestamp mechanism, denoted **CKM_FORTEZZA_TIMESTAMP**, is a mechanism for single-part signatures and verification. The signatures it produces and verifies are DSA digital signatures over the provided hash value and the current time.

It has no parameters.

Constraints on key types and the length of data are summarized in the following table. The input and output data may begin at the same location in memory.

Table <u>5855</u>, FORTEZZA Timestamp: Key And Data Length

Function	Key type	Input length	Output length
C_Sign ¹	DSA private key	20	40
C_Verify ¹	DSA public key	$20, 40^2$	N/A

¹ Single-part operations only.

For this mechanism, the *ulMinKeySize* and *ulMaxKeySize* fields of the **CK_MECHANISM_INFO** structure specify the supported range of DSA prime sizes, in bits.

² Data length, signature length.

12.612.3 Elliptic Curve

The Elliptic Curve (EC)cryptosystem (also related to ECDSA) in this document is the one described in the ANSI X9.62 standard and the ANSI X9.63 draft developed by the ANSI X9F1 working group.

Table 5956, Mechanism Information Flags

CKF_EC_F_P	0x00100000	TRUE if the mechanism can be used with EC domain parameters over F_p
CKF_EC_F_2M	0x00200000	TRUE if the mechanism can be used with EC domain parameters over F_{2^m}
CKF_EC_ECPARAMETERS	0x00400000	TRUE if the mechanism can be used with EC domain parameters of the choice ecParameters
CKF_EC_NAMEDCURVE	0x00800000	TRUE if the mechanism can be used with EC domain parameters of the choice namedCurve
CKF_EC_UNCOMPRESS	0x01000000	TRUE if the mechanism can be used with elliptic curve point uncompressed
CKF_EC_COMPRESS	0x02000000	TRUE if the mechanism can be used with elliptic curve point compressed

In these standards, there are two different varieties of EC defined:

- 1. EC using a field with an odd prime number of elements (i.e. the finite field F_p).
- 2. EC using a field of characteristic two (i.e. the finite field F_{2m}).

An EC key in Cryptoki contains information about which variety of EC it is suited for. It is preferable that a Cryptoki library, which can perform EC mechanisms, be capable of performing operations with the two varieties of EC, however this is not required. The $\mathbf{CK_MECHANISM_INFO}$ structure $\mathbf{CKF_EC_F_P}$ flag identifies a Cryptoki library supporting EC keys over F_p whereas the $\mathbf{CKF_EC_F_2M}$ flag identifies a Cryptoki library supporting EC keys over F_{2^m} . A Cryptoki library that can perform EC mechanisms must set either or both of these flags for each EC mechanism.

In these specifications there are also three representation methods to define the domain parameters for an EC key. Only the **ecParameters** and the **namedCurve** choices are supported in Cryptoki. The **CK_MECHANISM_INFO** structure **CKF_EC_ECPARAMETERS** flag identifies a Cryptoki library supporting the **ecParameters** choice whereas the **CKF_EC_NAMEDCURVE** flag identifies a Cryptoki library supporting the **namedCurve** choice. A Cryptoki library that can perform EC mechanisms must set either or both of these flags for each EC mechanism.

In these specifications, an EC public key (i.e. EC point Q) or the base point G when the **ecParameters** choice is used can be represented as an octet string of the uncompressed form or the compressed form. The **CK_MECHANISM_INFO** structure **CKF_EC_UNCOMPRESS** flag identifies a Cryptoki library supporting the uncompressed form whereas the **CKF_EC_COMPRESS** flag identifies a Cryptoki library supporting the compressed form. A Cryptoki library that can perform EC mechanisms must set either or both of these flags for each EC mechanism.

Note that an implementation of a Cryptoki library supporting EC with only one variety, one representation of domain parameters or one form may encounter difficulties achieving interoperability with other implementations.

If an attempt to create, generate, derive, or unwrap an EC key of an unsupported variety (or of an unsupported size of a supported variety) is made, that attempt should fail with the error code CKR TEMPLATE INCONSISTENT. If an attempt to create, generate, derive, or unwrap an EC key with invalid or of an unsupported representation of domain parameters is made. that attempt should fail with the error code CKR DOMAIN PARAMS INVALID. If an attempt to create, generate, derive, or unwrap an EC key of an unsupported form is made, that attempt should fail with the error code CKR TEMPLATE INCONSISTENT.

12.6.112.3.1 EC Signatures

For the purposes of these mechanisms, an ECDSA signature is an octet string of even length which is at most two times nLen octets, where nLen is the length in octets of the base point order n. The signature octets correspond to the concatenation of the ECDSA values r and s, both represented as an octet string of equal length of at most nLen with the most significant byte first. If r and s have different octet length, the shorter of both must be padded with leading zero octets such that both have the same octet length. Loosely spoken, the first half of the signature is r and the second half is s. For signatures created by a token, the resulting signature is always of length 2nLen. For signatures passed to a token for verification, the signature may have a shorter length but must be composed as specified before.

If the length of the hash value is larger than the bit length of n, only the leftmost bits of the hash up to the length of n will be used.

Note: For applications, it is recommended to encode the signature as an octet string of length two times nLen if possible. This ensures that the application works with PKCS#11 modules which have been implemented based on an older version of this document. Older versions required all signatures to have length two times nLen. It may be impossible to encode the signature with the maximum length of two times nLen if the application just gets the integer values of r and s (i.e. without leading zeros), but does not know the base point order n, because r and s can have any value between zero and the base point order n.

12.6.212.3.2 Definitions

This section defines the key type "CKK_ECDSA" and "CKK_EC" for type CK_KEY_TYPE as used in the CKA_KEY_TYPE attribute of key objects.

Mechanisms:

```
Note: CKM_ECDSA_KEY_PAIR_GEN is deprecated in v2.11
CKM_ECDSA_KEY_PAIR_GEN
CKM_EC_KEY_PAIR_GEN
CKM_ECDSA
CKM_ECDSA
CKM_ECDSA_SHA1
CKM_ECDH1_DERIVE
CKM_ECDH1_COFACTOR_DERIVE
CKM_ECMQV_DERIVE
```

12.6.312.3.3 ECDSA public key objects

EC (also related to ECDSA) public key objects (object class **CKO_PUBLIC_KEY**, key type **CKK_EC** or **CKK_ECDSA**) hold EC public keys. The following table defines the EC public key object attributes, in addition to the common attributes defined for this object class:

Table 6057, Elliptic Curve Public Key Object Attributes

Attribute	Data type	Meaning
CKA_EC_PARAMS ^{1,3}	Byte array	DER-encoding of an ANSI X9.62
(CKA_ECDSA_PARAMS)		Parameters value
CKA_EC_POINT ^{1,4}	Byte array	DER-encoding of ANSI X9.62
		ECPoint value Q

Refer to table Table 15Table 15 for footnotes

The **CKA_EC_PARAMS** or **CKA_ECDSA_PARAMS** attribute value is known as the "EC domain parameters" and is defined in ANSI X9.62 as a choice of three parameter representation methods with the following syntax:

This allows detailed specification of all required values using choice **ecParameters**, the use of a **namedCurve** as an object identifier substitute for a particular set of elliptic curve domain parameters, or **implicitlyCA** to indicate that the domain parameters are

explicitly defined elsewhere. The use of a **namedCurve** is recommended over the choice **ecParameters**. The choice **implicitlyCA** must not be used in Cryptoki.

The following is a sample template for creating an EC (ECDSA) public key object:

12.6.412.3.4 Elliptic curve private key objects

EC (also related to ECDSA) private key objects (object class **CKO_PRIVATE_KEY**, key type **CKK_EC** or **CKK_ECDSA**) hold EC private keys. See Section 12.3 for more information about EC. The following table defines the EC private key object attributes, in addition to the common attributes defined for this object class:

Table 6158, Elliptic Curve Private Key Object Attributes

Attribute	Data type	Meaning
CKA_EC_PARAMS ^{1,4,6}	Byte array	DER-encoding of an ANSI X9.62
(CKA_ECDSA_PARAMS)		Parameters value
CKA_VALUE ^{1,4,6,7}	Big integer	ANSI X9.62 private value d

Refer to table Table 15 Table 15 for footnotes

The CKA_EC_PARAMS or CKA_ECDSA_PARAMS attribute value is known as the "EC domain parameters" and is defined in ANSI X9.62 as a choice of three parameter representation methods with the following syntax:

This allows detailed specification of all required values using choice **ecParameters**, the use of a **namedCurve** as an object identifier substitute for a particular set of elliptic curve domain parameters, or **implicitlyCA** to indicate that the domain parameters are

explicitly defined elsewhere. The use of a **namedCurve** is recommended over the choice **ecParameters**. The choice **implicitlyCA** must not be used in Cryptoki.

Note that when generating an EC private key, the EC domain parameters are *not* specified in the key's template. This is because EC private keys are only generated as part of an EC key *pair*, and the EC domain parameters for the pair are specified in the template for the EC public key.

The following is a sample template for creating an EC (ECDSA) private key object:

```
CK OBJECT CLASS class = CKO PRIVATE KEY;
CK_KEY_TYPE keyType = CKK_EC;
CK_UTF8CHAR label[] = "An EC private key object";
CK_BYTE subject[] = {...};
CK_BYTE id[] = {123};
CK BYTE ecParams[] = \{...\};
CK_BYTE value[] = {...};
CK_BBOOL true = TRUE;
CK_ATTRIBUTE template[] = {
  {CKA_CLASS, &class, sizeof(class)},
   CKA_KEY_TYPE, &keyType, sizeof(keyType)},
   CKA_TOKEN, &true, sizeof(true)},
   CKA_LABEL, label, sizeof(label)-1},
   CKA_SUBJECT, subject, sizeof(subject)},
   CKA_ID, id, sizeof(id)},
   CKA_SENSITIVE, &true, sizeof(true)},
  {CKA DERIVE, &true, sizeof(true)},
  {CKA EC PARAMS, ecParams, sizeof(ecParams)},
  {CKA_VALUE, value, sizeof(value)}
};
```

12.6.512.3.5 Elliptic curve key pair generation

The EC (also related to ECDSA) key pair generation mechanism, denoted CKM_EC_KEY_PAIR_GEN or CKM_ECDSA_KEY_PAIR_GEN, is a key pair generation mechanism for EC.

This mechanism does not have a parameter.

The mechanism generates EC public/private key pairs with particular EC domain parameters, as specified in the **CKA_EC_PARAMS** or **CKA_ECDSA_PARAMS** attribute of the template for the public key. Note that this version of Cryptoki does not include a mechanism for generating these EC domain parameters.

The mechanism contributes the CKA_CLASS, CKA_KEY_TYPE, and CKA_EC_POINT attributes to the new public key and the CKA_CLASS, CKA_KEY_TYPE, CKA_EC_PARAMS or CKA_ECDSA_PARAMS and CKA_CKA_VALUE attributes to the new private key. Other attributes supported by

the EC public and private key types (specifically, the flags indicating which functions the keys support) may also be specified in the templates for the keys, or else are assigned default initial values.

For this mechanism, the *ulMinKeySize* and *ulMaxKeySize* fields of the **CK_MECHANISM_INFO** structure specify the minimum and maximum supported number of bits in the field sizes, respectively. For example, if a Cryptoki library supports only ECDSA using a field of characteristic 2 which has between 2^{200} and 2^{300} elements, then *ulMinKeySize* = 201 and *ulMaxKeySize* = 301 (when written in binary notation, the number 2^{200} consists of a 1 bit followed by 200 0 bits. It is therefore a 201-bit number. Similarly, 2^{300} is a 301-bit number).

12.6.612.3.6 ECDSA without hashing

Refer section 12.3.1 for signature encoding.

The ECDSA without hashing mechanism, denoted **CKM_ECDSA**, is a mechanism for single-part signatures and verification for ECDSA. (This mechanism corresponds only to the part of ECDSA that processes the hash value, which should not be longer than 1024 bits; it does not compute the hash value.)

This mechanism does not have a parameter.

Constraints on key types and the length of data are summarized in the following table:

Table 6259, ECDSA: Key And Data Length

Function	Key type	Input length	Output length
C_Sign ¹	ECDSA private key	any ³	2nLen
C_Verify ¹	ECDSA public key	any^3 , $\leq 2nLen^2$	N/A

¹ Single-part operations only.

For this mechanism, the *ulMinKeySize* and *ulMaxKeySize* fields of the **CK_MECHANISM_INFO** structure specify the minimum and maximum supported number of bits in the field sizes, respectively. For example, if a Cryptoki library supports only ECDSA using a field of characteristic 2 which has between 2^{200} and 2^{300} elements (inclusive), then *ulMinKeySize* = 201 and *ulMaxKeySize* = 301 (when written in binary notation, the number 2^{200} consists of a 1 bit followed by 200 0 bits. It is therefore a 201-bit number. Similarly, 2^{300} is a 301-bit number).

² Data length, signature length.

³ Truncated to the appropriate number of bits.

12.6.712.3.7 ECDSA with SHA-1

Refer section 12.3.1 for signature encoding.

The ECDSA with SHA-1 mechanism, denoted **CKM_ECDSA_SHA1**, is a mechanism for single- and multiple-part signatures and verification for ECDSA. This mechanism computes the entire ECDSA specification, including the hashing with SHA-1.

This mechanism does not have a parameter.

Constraints on key types and the length of data are summarized in the following table:

Table 6360, ECDSA with SHA-1: Key And Data Length

Function	Key type	Input length	Output length
C_Sign	ECDSA private key	any	2nLen
C_Verify	ECDSA public key	any, ≤2 $nLen$	N/A

² Data length, signature length.

For this mechanism, the *ulMinKeySize* and *ulMaxKeySize* fields of the **CK_MECHANISM_INFO** structure specify the minimum and maximum supported number of bits in the field sizes, respectively. For example, if a Cryptoki library supports only ECDSA using a field of characteristic 2 which has between 2^{200} and 2^{300} elements, then *ulMinKeySize* = 201 and *ulMaxKeySize* = 301 (when written in binary notation, the number 2^{200} consists of a 1 bit followed by 200 0 bits. It is therefore a 201-bit number. Similarly, 2^{300} is a 301-bit number).

12.6.812.3.8 EC mechanism parameters

◆ CK EC KDF TYPE, CK EC KDF TYPE PTR

CK_EC_KDF_TYPE is used to indicate the Key Derivation Function (KDF) applied to derive keying data from a shared secret. The key derivation function will be used by the EC key agreement schemes. It is defined as follows:

typedef CK_ULONG CK_EC_KDF_TYPE;

The following table lists the defined functions.

Table 6461, EC: Key Derivation Functions

Source Identifier	Value
CKD_NULL	0x00000001

CKD_SHA1_KDF	0x00000002

The key derivation function **CKD_NULL** produces a raw shared secret value without applying any key derivation function whereas the key derivation function **CKD_SHA1_KDF**, which is based on SHA-1, derives keying data from the shared secret value as defined in the ANSI X9.63 draft.

CK EC KDF TYPE PTR is a pointer to a CK EC KDF TYPE.

♦ CK ECDH1 DERIVE PARAMS, CK ECDH1 DERIVE PARAMS PTR

CK_ECDH1_DERIVE_PARAMS is a structure that provides the parameters for the **CKM_ECDH1_DERIVE** and **CKM_ECDH1_COFACTOR_DERIVE** key derivation mechanisms, where each party contributes one key pair. The structure is defined as follows:

```
typedef struct CK_ECDH1_DERIVE_PARAMS {
    CK_EC_KDF_TYPE kdf;
    CK_ULONG ulSharedDataLen;
    CK_BYTE_PTR pSharedData;
    CK_ULONG ulPublicDataLen;
    CK_BYTE_PTR pPublicData;
} CK_ECDH1 DERIVE PARAMS;
```

The fields of the structure have the following meanings:

```
    kdf key derivation function used on the shared secret value
    ulSharedDataLen the length in bytes of the shared info
    pSharedData some data shared between the two parties
    ulPublicDataLen the length in bytes of the other party's EC public key
    pPublicData pointer to other party's EC public key value
```

With the key derivation function **CKD_NULL**, *pSharedData* must be NULL and *ulSharedDataLen* must be zero. With the key derivation function **CKD_SHA1_KDF**, an optional *pSharedData* may be supplied, which consists of some data shared by the two parties intending to share the shared secret. Otherwise, *pSharedData* must be NULL and *ulSharedDataLen* must be zero.

CK_ECDH1_DERIVE_PARAMS_PTR is a pointer to a CK_ECDH1_DERIVE_PARAMS.

◆ CK_ ECMQV _DERIVE_PARAMS, CK_ ECMQV _DERIVE_PARAMS_PTR

CK_ ECMQV_DERIVE_PARAMS is a structure that provides the parameters to the **CKM_ECMQV_DERIVE** key derivation mechanism, where each party contributes two key pairs. The structure is defined as follows:

```
typedef struct CK_ECMQV_DERIVE_PARAMS {
    CK_EC_KDF_TYPE kdf;
    CK_ULONG ulSharedDataLen;
    CK_BYTE_PTR pSharedData;
    CK_ULONG ulPublicDataLen;
    CK_BYTE_PTR pPublicData;
    CK_ULONG ulPrivateDataLen;
    CK_OBJECT_HANDLE hPrivateData;
    CK_ULONG ulPublicDataLen2;
    CK_BYTE_PTR pPublicData2;
    CK_BYTE_PTR pPublicData2;
    CK_OBJECT_HANDLE publicKey;
} CK_ECMQV_DERIVE_PARAMS;
```

The fields of the structure have the following meanings:

kdf	key derivation function used on the shared secret value
ulSharedDataLen	the length in bytes of the shared info
pSharedData	some data shared between the two parties
ulPublicDataLen	the length in bytes of the other party's first EC public key
pPublicData	pointer to other party's first EC public key value
ulPrivateDataLen	the length in bytes of the second EC private key
hPrivateData	key handle for second EC private key value
ulPublicDataLen2	the length in bytes of the other party's second EC public key
pPublicData2	pointer to other party's second EC public key value
publicKey	Handle to the first party's ephemeral public key

With the key derivation function **CKD_NULL**, *pSharedData* must be NULL and *ulSharedDataLen* must be zero. With the key derivation function **CKD_SHA1_KDF**, an optional *pSharedData* may be supplied, which consists of some data shared by the two parties intending to share the shared secret. Otherwise, *pSharedData* must be NULL and *ulSharedDataLen* must be zero.

CK_ECMQV_DERIVE_PARAMS_PTR is a pointer to a CK_ECMQV_DERIVE_PARAMS.

12.6.912.3.9 Elliptic curve Diffie-Hellman key derivation

The elliptic curve Diffie-Hellman (ECDH) key derivation mechanism, denoted **CKM_ECDH1_DERIVE**, is a mechanism for key derivation based on the Diffie-Hellman version of the elliptic curve key agreement scheme, as defined in the ANSI X9.63 draft, where each party contributes one key pair all using the same EC domain parameters.

It has a parameter, a CK ECDH1 DERIVE PARAMS structure.

This mechanism derives a secret value, and truncates the result according to the CKA_KEY_TYPE attribute of the template and, if it has one and the key type supports it, the CKA_VALUE_LEN attribute of the template. (The truncation removes bytes from the leading end of the secret value.) The mechanism contributes the result as the CKA_VALUE attribute of the new key; other attributes required by the key type must be specified in the template.

This mechanism has the following rules about key sensitivity and extractability:

- The CKA_SENSITIVE and CKA_EXTRACTABLE attributes in the template for the new key can both be specified to be either TRUE or FALSE. If omitted, these attributes each take on some default value.
- If the base key has its CKA_ALWAYS_SENSITIVE attribute set to FALSE, then the derived key will as well. If the base key has its CKA_ALWAYS_SENSITIVE attribute set to TRUE, then the derived key has its CKA_ALWAYS_SENSITIVE attribute set to the same value as its CKA_SENSITIVE attribute.
- Similarly, if the base key has its CKA_NEVER_EXTRACTABLE attribute set to FALSE, then the derived key will, too. If the base key has its CKA_NEVER_EXTRACTABLE attribute set to TRUE, then the derived key has its CKA_NEVER_EXTRACTABLE attribute set to the *opposite* value from its CKA_EXTRACTABLE attribute.

For this mechanism, the *ulMinKeySize* and *ulMaxKeySize* fields of the **CK_MECHANISM_INFO** structure specify the minimum and maximum supported number of bits in the field sizes, respectively. For example, if a Cryptoki library supports only EC using a field of characteristic 2 which has between 2^{200} and 2^{300} elements, then *ulMinKeySize* = 201 and *ulMaxKeySize* = 301 (when written in binary notation, the number 2^{200} consists of a 1 bit followed by 200 0 bits. It is therefore a 201-bit number. Similarly, 2^{300} is a 301-bit number).

12.6.1012.3.10 Elliptic curve Diffie-Hellman with cofactor key derivation

The elliptic curve Diffie-Hellman (ECDH) with cofactor key derivation mechanism, denoted CKM_ECDH1_COFACTOR_DERIVE, is a mechanism for key derivation

based on the cofactor Diffie-Hellman version of the elliptic curve key agreement scheme, as defined in the ANSI X9.63 draft, where each party contributes one key pair all using the same EC domain parameters. Cofactor multiplication is computationally efficient and helps to prevent security problems like small group attacks.

It has a parameter, a **CK_ECDH1_DERIVE_PARAMS** structure.

This mechanism derives a secret value, and truncates the result according to the CKA_KEY_TYPE attribute of the template and, if it has one and the key type supports it, the CKA_VALUE_LEN attribute of the template. (The truncation removes bytes from the leading end of the secret value.) The mechanism contributes the result as the CKA_VALUE attribute of the new key; other attributes required by the key type must be specified in the template.

This mechanism has the following rules about key sensitivity and extractability:

- The CKA_SENSITIVE and CKA_EXTRACTABLE attributes in the template for the new key can both be specified to be either TRUE or FALSE. If omitted, these attributes each take on some default value.
- If the base key has its CKA_ALWAYS_SENSITIVE attribute set to FALSE, then the derived key will as well. If the base key has its CKA_ALWAYS_SENSITIVE attribute set to TRUE, then the derived key has its CKA_ALWAYS_SENSITIVE attribute set to the same value as its CKA_SENSITIVE attribute.
- Similarly, if the base key has its CKA_NEVER_EXTRACTABLE attribute set to FALSE, then the derived key will, too. If the base key has its CKA_NEVER_EXTRACTABLE attribute set to TRUE, then the derived key has its CKA_NEVER_EXTRACTABLE attribute set to the *opposite* value from its CKA_EXTRACTABLE attribute.

For this mechanism, the *ulMinKeySize* and *ulMaxKeySize* fields of the **CK_MECHANISM_INFO** structure specify the minimum and maximum supported number of bits in the field sizes, respectively. For example, if a Cryptoki library supports only EC using a field of characteristic 2 which has between 2^{200} and 2^{300} elements, then *ulMinKeySize* = 201 and *ulMaxKeySize* = 301 (when written in binary notation, the number 2^{200} consists of a 1 bit followed by 200 0 bits. It is therefore a 201-bit number. Similarly, 2^{300} is a 301-bit number).

12.6.1112.3.11 Elliptic curve Menezes-Qu-Vanstone key derivation

The elliptic curve Menezes-Qu-Vanstone (ECMQV) key derivation mechanism, denoted **CKM_ECMQV_DERIVE**, is a mechanism for key derivation based the MQV version of the elliptic curve key agreement scheme, as defined in the ANSI X9.63 draft, where each party contributes two key pairs all using the same EC domain parameters.

It has a parameter, a CK ECMQV DERIVE PARAMS structure.

This mechanism derives a secret value, and truncates the result according to the CKA_KEY_TYPE attribute of the template and, if it has one and the key type supports it, the CKA_VALUE_LEN attribute of the template. (The truncation removes bytes from the leading end of the secret value.) The mechanism contributes the result as the CKA_VALUE attribute of the new key; other attributes required by the key type must be specified in the template.

This mechanism has the following rules about key sensitivity and extractability:

- The **CKA_SENSITIVE** and **CKA_EXTRACTABLE** attributes in the template for the new key can both be specified to be either TRUE or FALSE. If omitted, these attributes each take on some default value.
- If the base key has its CKA_ALWAYS_SENSITIVE attribute set to FALSE, then the derived key will as well. If the base key has its CKA_ALWAYS_SENSITIVE attribute set to TRUE, then the derived key has its CKA_ALWAYS_SENSITIVE attribute set to the same value as its CKA_SENSITIVE attribute.
- Similarly, if the base key has its CKA_NEVER_EXTRACTABLE attribute set to FALSE, then the derived key will, too. If the base key has its CKA_NEVER_EXTRACTABLE attribute set to TRUE, then the derived key has its CKA_NEVER_EXTRACTABLE attribute set to the *opposite* value from its CKA_EXTRACTABLE attribute.

For this mechanism, the *ulMinKeySize* and *ulMaxKeySize* fields of the **CK_MECHANISM_INFO** structure specify the minimum and maximum supported number of bits in the field sizes, respectively. For example, if a Cryptoki library supports only EC using a field of characteristic 2 which has between 2^{200} and 2^{300} elements, then *ulMinKeySize* = 201 and *ulMaxKeySize* = 301 (when written in binary notation, the number 2^{200} consists of a 1 bit followed by 200 0 bits. It is therefore a 201-bit number. Similarly, 2^{300} is a 301-bit number).

12.712.4 Diffie-Hellman

12.7.112.4.1 Definitions

This section defines the key type "CKK_DH" for type CK_KEY_TYPE as used in the CKA KEY TYPE attribute of DH key objects.

Mechanisms:

```
CKM_DH_PKCS_KEY_PAIR_GEN
CKM_DH_PKCS_DERIVE
CKM_X9_42_DH_KEY_PAIR_GEN
CKM_X9_42_DH_DERIVE
CKM_X9_42_DH_HYBRID_DERIVE
CKM_X9_42_MQV_DERIVE
CKM_DH_PKCS_PARAMETER_GEN
CKM_X9_42_DH_PARAMETER_GEN
```

12.7.212.4.2 Diffie-Hellman public key objects

Diffie-Hellman public key objects (object class **CKO_PUBLIC_KEY**, key type **CKK_DH**) hold Diffie-Hellman public keys. The following table defines the Diffie-Hellman public key object attributes, in addition to the common attributes defined for this object class:

Table 6562, Diffie-Hellman Public Key Object Attributes

Attribute	Data type	Meaning
CKA_PRIME ^{1,3}	Big integer	Prime p
CKA_BASE ^{1,3}	Big integer	Base g
CKA_VALUE ^{1,4}	Big integer	Public value <i>y</i>

Refer to table Table 15 Table 15 for footnotes

The **CKA_PRIME** and **CKA_BASE** attribute values are collectively the "Diffie-Hellman domain parameters". Depending on the token, there may be limits on the length of the key components. See PKCS #3 for more information on Diffie-Hellman keys.

The following is a sample template for creating a Diffie-Hellman public key object:

```
CK_ATTRIBUTE template[] = {
    {CKA_CLASS, &class, sizeof(class)},
    {CKA_KEY_TYPE, &keyType, sizeof(keyType)},
    {CKA_TOKEN, &true, sizeof(true)},
    {CKA_LABEL, label, sizeof(label)-1},
    {CKA_PRIME, prime, sizeof(prime)},
    {CKA_BASE, base, sizeof(base)},
    {CKA_VALUE, value, sizeof(value)}
};
```

12.7.312.4.3 X9.42 Diffie-Hellman public key objects

X9.42 Diffie-Hellman public key objects (object class **CKO_PUBLIC_KEY**, key type **CKK_X9_42_DH**) hold X9.42 Diffie-Hellman public keys. The following table defines the X9.42 Diffie-Hellman public key object attributes, in addition to the common attributes defined for this object class:

Table 6663, X9.42 Diffie-Hellman Public Key Object Attributes

Attribute	Data type	Meaning
CKA_PRIME ^{1,3}	Big integer	Prime $p \ge 1024$ bits, in steps of 256 bits)
CKA_BASE ^{1,3}	Big integer	Base g
CKA_SUBPRIME ^{1,3}	Big integer	Subprime $q (\ge 160 \text{ bits})$
CKA_VALUE ^{1,4}	Big integer	Public value y

Refer to table Table 15 Table 15 for footnotes

The **CKA_PRIME**, **CKA_BASE** and **CKA_SUBPRIME** attribute values are collectively the "X9.42 Diffie-Hellman domain parameters". See the ANSI X9.42 standard for more information on X9.42 Diffie-Hellman keys.

The following is a sample template for creating a X9.42 Diffie-Hellman public key object:

```
CK_OBJECT_CLASS class = CKO_PUBLIC_KEY;
CK_KEY_TYPE keyType = CKK_X9_42_DH;
CK_UTF8CHAR label[] = "A X9.42 Diffie-Hellman public key object";
CK_BYTE prime[] = {...};
CK_BYTE base[] = {...};
CK_BYTE subprime[] = {...};
CK_BYTE value[] = {...};
CK_BYTE value[] = {...};
CK_BBOOL true = TRUE;
CK_ATTRIBUTE template[] = {
    {CKA_CLASS, &class, sizeof(class)},
    {CKA_KEY_TYPE, &keyType, sizeof(keyType)},
    {CKA_LABEL, label, sizeof(label)-1},
```

```
{CKA_PRIME, prime, sizeof(prime)},
{CKA_BASE, base, sizeof(base)},
{CKA_SUBPRIME, subprime, sizeof(subprime)},
{CKA_VALUE, value, sizeof(value)}
};
```

12.7.412.4.4 Diffie-Hellman private key objects

Diffie-Hellman private key objects (object class **CKO_PRIVATE_KEY**, key type **CKK_DH**) hold Diffie-Hellman private keys. The following table defines the Diffie-Hellman private key object attributes, in addition to the common attributes defined for this object class:

Table 6764, Diffie-Hellman Private Key Object Attributes

Attribute	Data type	Meaning
CKA_PRIME ^{1,4,6}	Big integer	Prime p
CKA_BASE ^{1,4,6}	Big integer	Base g
CKA_VALUE ^{1,4,6,7}	Big integer	Private value <i>x</i>
CKA_VALUE_BITS ^{2,6}	CK_ULONG	Length in bits of private value <i>x</i>

Refer to table Table 15 Table 15 for footnotes

The **CKA_PRIME** and **CKA_BASE** attribute values are collectively the "Diffie-Hellman domain parameters". Depending on the token, there may be limits on the length of the key components. See PKCS #3 for more information on Diffie-Hellman keys.

Note that when generating an Diffie-Hellman private key, the Diffie-Hellman parameters are *not* specified in the key's template. This is because Diffie-Hellman private keys are only generated as part of a Diffie-Hellman key *pair*, and the Diffie-Hellman parameters for the pair are specified in the template for the Diffie-Hellman public key.

The following is a sample template for creating a Diffie-Hellman private key object:

```
{CKA_LABEL, label, sizeof(label)-1},
{CKA_SUBJECT, subject, sizeof(subject)},
{CKA_ID, id, sizeof(id)},
{CKA_SENSITIVE, &true, sizeof(true)},
{CKA_DERIVE, &true, sizeof(true)},
{CKA_PRIME, prime, sizeof(prime)},
{CKA_BASE, base, sizeof(base)},
{CKA_VALUE, value, sizeof(value)}
};
```

12.7.512.4.5 X9.42 Diffie-Hellman private key objects

X9.42 Diffie-Hellman private key objects (object class **CKO_PRIVATE_KEY**, key type **CKK_X9_42_DH**) hold X9.42 Diffie-Hellman private keys. The following table defines the X9.42 Diffie-Hellman private key object attributes, in addition to the common attributes defined for this object class:

Table <u>6865</u>, X9.42 Diffie-Hellman Private Key Object Attributes

Attribute	Data type	Meaning
CKA_PRIME ^{1,4,6}	Big integer	Prime $p \ge 1024$ bits, in steps of 256 bits)
CKA_BASE ^{1,4,6}	Big integer	Base g
CKA_SUBPRIME ^{1,4,6}	Big integer	Subprime $q \ge 160 \text{ bits}$
CKA_VALUE ^{1,4,6,7}	Big integer	Private value <i>x</i>

Refer to table Table 15 Table 15 for footnotes

The **CKA_PRIME**, **CKA_BASE** and **CKA_SUBPRIME** attribute values are collectively the "X9.42 Diffie-Hellman domain parameters". Depending on the token, there may be limits on the length of the key components. See the ANSI X9.42 standard for more information on X9.42 Diffie-Hellman keys.

Note that when generating a X9.42 Diffie-Hellman private key, the X9.42 Diffie-Hellman domain parameters are *not* specified in the key's template. This is because X9.42 Diffie-Hellman private keys are only generated as part of a X9.42 Diffie-Hellman key *pair*, and the X9.42 Diffie-Hellman domain parameters for the pair are specified in the template for the X9.42 Diffie-Hellman public key.

The following is a sample template for creating a X9.42 Diffie-Hellman private key object:

```
CK_BYTE base[] = {...};
CK_BYTE subprime[] = {...};
CK_BYTE value[] = {...};
CK_BBOOL true = TRUE;
CK_ATTRIBUTE template[] = {
   CKA_CLASS, &class, sizeof(class)},
   CKA_KEY_TYPE, &keyType, sizeof(keyType)},
   CKA_TOKEN, &true, sizeof(true)},
   CKA_LABEL, label, sizeof(label)-1},
   CKA_SUBJECT, subject, sizeof(subject)},
   CKA_ID, id, sizeof(id)},
   CKA_SENSITIVE, &true, sizeof(true)},
   CKA_DERIVE, &true, sizeof(true)},
   CKA_PRIME, prime, sizeof(prime)},
   CKA_BASE, base, sizeof(base)},
  {CKA SUBPRIME, subprime, sizeof(subprime)},
  {CKA VALUE, value, sizeof(value)}
};
```

12.7.612.4.6 Diffie-Hellman domain parameter objects

Diffie-Hellman domain parameter objects (object class **CKO_DOMAIN_PARAMETERS**, key type **CKK_DH**) hold Diffie-Hellman domain parameters. The following table defines the Diffie-Hellman domain parameter object attributes, in addition to the common attributes defined for this object class:

Table 6966, Diffie-Hellman Domain Parameter Object Attributes

Attribute	Data type	Meaning
CKA_PRIME ^{1,4}	Big integer	Prime <i>p</i>
CKA_BASE ^{1,4}	Big integer	Base g
CKA_PRIME_BITS ^{2,3}	CK_ULONG	Length of the prime value.

Refer to table Table 15 Table 15 for footnotes

The **CKA_PRIME** and **CKA_BASE** attribute values are collectively the "Diffie-Hellman domain parameters". Depending on the token, there may be limits on the length of the key components. See PKCS #3 for more information on Diffie-Hellman domain parameters.

The following is a sample template for creating a Diffie-Hellman domain parameter object:

```
CK_OBJECT_CLASS class = CKO_DOMAIN_PARAMETERS;
CK_KEY_TYPE keyType = CKK_DH;
CK_UTF8CHAR label[] = "A Diffie-Hellman domain parameters object";
CK_BYTE prime[] = {...};
CK_BYTE base[] = {...};
```

```
CK_BBOOL true = TRUE;
CK_ATTRIBUTE template[] = {
    {CKA_CLASS, &class, sizeof(class)},
    {CKA_KEY_TYPE, &keyType, sizeof(keyType)},
    {CKA_TOKEN, &true, sizeof(true)},
    {CKA_LABEL, label, sizeof(label)-1},
    {CKA_PRIME, prime, sizeof(prime)},
    {CKA_BASE, base, sizeof(base)},
};
```

12.7.712.4.7 X9.42 Diffie-Hellman domain parameters objects

X9.42 Diffie-Hellman domain parameters objects (object class **CKO_DOMAIN_PARAMETERS**, key type **CKK_X9_42_DH**) hold X9.42 Diffie-Hellman domain parameters. The following table defines the X9.42 Diffie-Hellman domain parameters object attributes, in addition to the common attributes defined for this object class:

Table <u>7067</u>, X9.42 Diffie-Hellman Domain Parameters Object Attributes

Attribute	Data type	Meaning
CKA_PRIME ^{1,4}	Big integer	Prime $p \ge 1024$ bits, in steps of 256 bits)
CKA_BASE ^{1,4}	Big integer	Base g
CKA_SUBPRIME ^{1,4}	Big integer	Subprime $q (\ge 160 \text{ bits})$
CKA_PRIME_BITS ^{2,3}	CK_ULONG	Length of the prime value.
CKA_SUBPRIME_BITS ^{2,3}	CK_ULONG	Length of the subprime value.

Refer to table Table 15 Table 15 for footnotes

The **CKA_PRIME**, **CKA_BASE** and **CKA_SUBPRIME** attribute values are collectively the "X9.42 Diffie-Hellman domain parameters". Depending on the token, there may be limits on the length of the domain parameters components. See the ANSI X9.42 standard for more information on X9.42 Diffie-Hellman domain parameters.

The following is a sample template for creating a X9.42 Diffie-Hellman domain parameters object:

```
{CKA_TOKEN, &true, sizeof(true)},
{CKA_LABEL, label, sizeof(label)-1},
{CKA_PRIME, prime, sizeof(prime)},
{CKA_BASE, base, sizeof(base)},
{CKA_SUBPRIME, subprime, sizeof(subprime)},
};
```

12.7.812.4.8 PKCS #3 Diffie-Hellman key pair generation

The PKCS #3 Diffie-Hellman key pair generation mechanism, denoted **CKM_DH_PKCS_KEY_PAIR_GEN**, is a key pair generation mechanism based on Diffie-Hellman key agreement, as defined in PKCS #3. This is what PKCS #3 calls "phase I".

It does not have a parameter.

The mechanism generates Diffie-Hellman public/private key pairs with a particular prime and base, as specified in the CKA_PRIME and CKA_BASE attributes of the template for the public key. If the CKA_VALUE_BITS attribute of the private key is specified, the mechanism limits the length in bits of the private value, as described in PKCS #3.

The mechanism contributes the CKA_CLASS, CKA_KEY_TYPE, and CKA_VALUE attributes to the new public key and the CKA_CLASS, CKA_KEY_TYPE, CKA_PRIME, CKA_BASE, and CKA_VALUE (and the CKA_VALUE_BITS attribute, if it is not already provided in the template) attributes to the new private key; other attributes required by the Diffie-Hellman public and private key types must be specified in the templates.

For this mechanism, the *ulMinKeySize* and *ulMaxKeySize* fields of the **CK_MECHANISM_INFO** structure specify the supported range of Diffie-Hellman prime sizes, in bits.

12.7.912.4.9 PKCS #3 Diffie-Hellman domain parameter generation

The PKCS #3 Diffie-Hellman domain parameter generation mechanism, denoted **CKM_DH_PKCS_PARAMETER_GEN**, is a domain parameter generation mechanism based on Diffie-Hellman key agreement, as defined in PKCS #3.

It does not have a parameter.

The mechanism generates Diffie-Hellman domain parameters with a particular prime length in bits, as specified in the **CKA_PRIME_BITS** attribute of the template.

The mechanism contributes the CKA_CLASS, CKA_KEY_TYPE, CKA_PRIME, CKA_BASE, and CKA_PRIME_BITS attributes to the new object. Other attributes supported by the Diffie-Hellman domain parameter types may also be specified in the template, or else are assigned default initial values.

For this mechanism, the *ulMinKeySize* and *ulMaxKeySize* fields of the **CK_MECHANISM_INFO** structure specify the supported range of Diffie-Hellman prime sizes, in bits.

12.7.1012.4.10 PKCS #3 Diffie-Hellman key derivation

The PKCS #3 Diffie-Hellman key derivation mechanism, denoted **CKM_DH_PKCS_DERIVE**, is a mechanism for key derivation based on Diffie-Hellman key agreement, as defined in PKCS #3. This is what PKCS #3 calls "phase II".

It has a parameter, which is the public value of the other party in the key agreement protocol, represented as a Cryptoki "Big integer" (i.e., a sequence of bytes, most-significant byte first).

This mechanism derives a secret key from a Diffie-Hellman private key and the public value of the other party. It computes a Diffie-Hellman secret value from the public value and private key according to PKCS #3, and truncates the result according to the CKA_KEY_TYPE attribute of the template and, if it has one and the key type supports it, the CKA_VALUE_LEN attribute of the template. (The truncation removes bytes from the leading end of the secret value.) The mechanism contributes the result as the CKA_VALUE attribute of the new key; other attributes required by the key type must be specified in the template.

This mechanism has the following rules about key sensitivity and extractability[†]:

- The **CKA_SENSITIVE** and **CKA_EXTRACTABLE** attributes in the template for the new key can both be specified to be either TRUE or FALSE. If omitted, these attributes each take on some default value.
- If the base key has its CKA_ALWAYS_SENSITIVE attribute set to FALSE, then the derived key will as well. If the base key has its CKA_ALWAYS_SENSITIVE attribute set to TRUE, then the derived key has its CKA_ALWAYS_SENSITIVE attribute set to the same value as its CKA_SENSITIVE attribute.
- Similarly, if the base key has its **CKA_NEVER_EXTRACTABLE** attribute set to FALSE, then the derived key will, too. If the base key has its **CKA_NEVER_EXTRACTABLE** attribute set to TRUE, then the derived key has its **CKA_NEVER_EXTRACTABLE** attribute set to the *opposite* value from its **CKA_EXTRACTABLE** attribute.

[†] Note that the rules regarding the CKA_SENSITIVE, CKA_EXTRACTABLE, CKA_ALWAYS_SENSITIVE, and CKA_NEVER_EXTRACTABLE attributes have changed in version 2.11 to match the policy used by other key derivation mechanisms such as CKM SSL3 MASTER KEY DERIVE.

For this mechanism, the *ulMinKeySize* and *ulMaxKeySize* fields of the **CK_MECHANISM_INFO** structure specify the supported range of Diffie-Hellman prime sizes, in bits.

12.8X9.42 Diffie-Hellman

12.8.1Definitions

This section defines the key type "CKK_X9_42_DH" for type CK_KEY_TYPE as used in the CKA_KEY_TYPE attribute of DH key objects.

12.8.212.4.11 X9.42 Diffie-Hellman mechanism parameters

◆ CK X9 42 DH KDF TYPE, CK X9 42 DH KDF TYPE PTR

CK_X9_42_DH_KDF_TYPE is used to indicate the Key Derivation Function (KDF) applied to derive keying data from a shared secret. The key derivation function will be used by the X9.42 Diffie-Hellman key agreement schemes. It is defined as follows:

The following table lists the defined functions.

Table 7168, X9.42 Diffie-Hellman Key Derivation Functions

Source Identifier	Value
CKD_NULL	0x00000001
CKD_SHA1_KDF_ASN1	0x00000003
CKD_SHA1_KDF_CONCATENATE	0x00000004

The key derivation function **CKD_NULL** produces a raw shared secret value without applying any key derivation function whereas the key derivation functions **CKD_SHA1_KDF_ASN1** and **CKD_SHA1_KDF_CONCATENATE**, which are both based on SHA-1, derive keying data from the shared secret value as defined in the ANSI X9.42 standard.

CK_X9_42_DH_KDF_TYPE_PTR is a pointer to a CK_X9_42_DH_KDF_TYPE.

♦ CK_X9_42_DH1_DERIVE_PARAMS, CK X9 42 DH1 DERIVE PARAMS PTR

CK_X9_42_DH1_DERIVE_PARAMS is a structure that provides the parameters to the CKM_X9_42_DH_DERIVE key derivation mechanism, where each party contributes one key pair. The structure is defined as follows:

```
typedef struct CK_X9_42_DH1_DERIVE_PARAMS {
    CK_X9_42_DH_KDF_TYPE kdf;
    CK_ULONG ulOtherInfoLen;
    CK_BYTE_PTR pOtherInfo;
    CK_ULONG ulPublicDataLen;
    CK_BYTE_PTR pPublicData;
} CK_X9_42_DH1_DERIVE_PARAMS;
```

The fields of the structure have the following meanings:

kdf key derivation function used on the shared secret value

ulOtherInfoLen the length in bytes of the other info

pOtherInfo some data shared between the two parties

ulPublicDataLen the length in bytes of the other party's X9.42 Diffie-

Hellman public key

pPublicData pointer to other party's X9.42 Diffie-Hellman public

key value

With the key derivation function **CKD_NULL**, *pOtherInfo* must be NULL and *ulOtherInfoLen* must be zero. With the key derivation function **CKD_SHA1_KDF_ASN1**, *pOtherInfo* must be supplied, which contains an octet string, specified in ASN.1 DER encoding, consisting of mandatory and optional data shared by the two parties intending to share the shared secret. With the key derivation function **CKD_SHA1_KDF_CONCATENATE**, an optional *pOtherInfo* may be supplied, which consists of some data shared by the two parties intending to share the shared secret. Otherwise, *pOtherInfo* must be NULL and *ulOtherInfoLen* must be zero.

CK_X9_42_DH1_DERIVE_PARAMS_PTR is a pointer to a CK_X9_42_DH1_DERIVE_PARAMS.

♦ CK_X9_42_DH2_DERIVE_PARAMS, CK X9 42 DH2 DERIVE PARAMS PTR

CK_X9_42_DH2_DERIVE_PARAMS is a structure that provides the parameters to the CKM_X9_42_DH_HYBRID_DERIVE and CKM_X9_42_MQV_DERIVE key derivation mechanisms, where each party contributes two key pairs. The structure is defined as follows:

```
typedef struct CK_X9_42_DH2_DERIVE_PARAMS {
    CK_X9_42_DH_KDF_TYPE kdf;
    CK_ULONG ulOtherInfoLen;
    CK_BYTE_PTR pOtherInfo;
    CK_ULONG ulPublicDataLen;
    CK_BYTE_PTR pPublicData;
    CK_ULONG ulPrivateDataLen;
    CK_OBJECT_HANDLE hPrivateData;
    CK_ULONG ulPublicDataLen2;
    CK_BYTE_PTR pPublicData2;
} CK_X9_42_DH2_DERIVE_PARAMS;
```

The fields of the structure have the following meanings:

kdf key derivation function used on the shared secret value ulOtherInfoLen the length in bytes of the other info some data shared between the two parties *pOtherInfo* ulPublicDataLen the length in bytes of the other party's first X9.42 Diffie-Hellman public key *pPublicData* pointer to other party's first X9.42 Diffie-Hellman public key value ulPrivateDataLen the length in bytes of the second X9.42 Diffie-Hellman private kev *hPrivateData* key handle for second X9.42 Diffie-Hellman private key value ulPublicDataLen2 the length in bytes of the other party's second X9.42 Diffie-Hellman public key *pPublicData2* pointer to other party's second X9.42 Diffie-Hellman

public key value

With the key derivation function **CKD NULL**, *pOtherInfo* must be NULL and

the

key

With

must

be

zero.

ulOtherInfoLen

derivation

function

CKD_SHA1_KDF_ASN1, *pOtherInfo* must be supplied, which contains an octet string, specified in ASN.1 DER encoding, consisting of mandatory and optional data shared by the two parties intending to share the shared secret. With the key derivation function **CKD_SHA1_KDF_CONCATENATE**, an optional *pOtherInfo* may be supplied, which consists of some data shared by the two parties intending to share the shared secret. Otherwise, *pOtherInfo* must be NULL and *ulOtherInfoLen* must be zero.

CK_X9_42_DH2_DERIVE_PARAMS_PTR is a pointer to a CK_X9_42_DH2_DERIVE_PARAMS.

♦ CK_X9_42_MQV_DERIVE_PARAMS, CK X9 42 MQV DERIVE PARAMS PTR

CK_X9_42_MQV_DERIVE_PARAMS is a structure that provides the parameters to the CKM_X9_42_MQV_DERIVE key derivation mechanism, where each party contributes two key pairs. The structure is defined as follows:

```
typedef struct CK_X9_42_MQV_DERIVE_PARAMS {
    CK_X9_42_DH_KDF_TYPE kdf;
    CK_ULONG ulOtherInfoLen;
    CK_BYTE_PTR pOtherInfo;
    CK_ULONG ulPublicDataLen;
    CK_BYTE_PTR pPublicData;
    CK_ULONG ulPrivateDataLen;
    CK_OBJECT_HANDLE hPrivateData;
    CK_ULONG ulPublicDataLen2;
    CK_BYTE_PTR pPublicData2;
    CK_OBJECT_HANDLE publicKey;
} CK_X9_42_MQV_DERIVE_PARAMS;
```

The fields of the structure have the following meanings:

kdf	key derivation function used on the shared secret value
ulOtherInfoLen	the length in bytes of the other info
pOtherInfo	some data shared between the two parties
ulPublicDataLen	the length in bytes of the other party's first X9.42 Diffie-Hellman public key
pPublicData	pointer to other party's first X9.42 Diffie-Hellman public key value
ulPrivateDataLen	the length in bytes of the second X9.42 Diffie-Hellman private key

hPrivateData key handle for second X9.42 Diffie-Hellman private

key value

ulPublicDataLen2 the length in bytes of the other party's second X9.42

Diffie-Hellman public key

pPublicData2 pointer to other party's second X9.42 Diffie-Hellman

public key value

publicKey Handle to the first party's ephemeral public key

With the key derivation function CKD NULL, pOtherInfo must be NULL and ulOtherInfoLen must be zero. With the kev derivation function CKD SHA1 KDF ASN1, pOtherInfo must be supplied, which contains an octet string, specified in ASN.1 DER encoding, consisting of mandatory and optional data shared by the two parties intending to share the shared secret. With the key derivation function CKD SHA1 KDF CONCATENATE, an optional pOtherInfo may be supplied, which consists of some data shared by the two parties intending to share the shared secret. Otherwise, pOtherInfo must be NULL and ulOtherInfoLen must be zero.

CK_X9_42_MQV_DERIVE_PARAMS_PTR is a pointer to a CK X9 42 MQV DERIVE PARAMS.

12.8.312.4.12 X9.42 Diffie-Hellman key pair generation

The X9.42 Diffie-Hellman key pair generation mechanism, denoted **CKM_X9_42_DH_KEY_PAIR_GEN**, is a key pair generation mechanism based on Diffie-Hellman key agreement, as defined in the ANSI X9.42 standard.

It does not have a parameter.

The mechanism generates X9.42 Diffie-Hellman public/private key pairs with a particular prime, base and subprime, as specified in the **CKA_PRIME**, **CKA_BASE** and **CKA_SUBPRIME** attributes of the template for the public key.

The mechanism contributes the CKA_CLASS, CKA_KEY_TYPE, and CKA_VALUE attributes to the new public key and the CKA_CLASS, CKA_KEY_TYPE, CKA_PRIME, CKA_BASE, CKA_SUBPRIME, and CKA_VALUE attributes to the new private key; other attributes required by the X9.42 Diffie-Hellman public and private key types must be specified in the templates.

For this mechanism, the *ulMinKeySize* and *ulMaxKeySize* fields of the **CK_MECHANISM_INFO** structure specify the supported range of X9.42 Diffie-Hellman prime sizes, in bits, for the **CKA PRIME** attribute.

12.8.412.4.13 X9.42 Diffie-Hellman domain parameter generation

The X9.42 Diffie-Hellman domain parameter generation mechanism, denoted **CKM_X9_42_DH_PARAMETER_GEN**, is a domain parameters generation mechanism based on X9.42 Diffie-Hellman key agreement, as defined in the ANSI X9.42 standard.

It does not have a parameter.

The mechanism generates X9.42 Diffie-Hellman domain parameters with particular prime and subprime length in bits, as specified in the **CKA_PRIME_BITS** and **CKA SUBPRIME BITS** attributes of the template for the domain parameters.

The mechanism contributes the CKA_CLASS, CKA_KEY_TYPE, CKA_PRIME, CKA_BASE, CKA_SUBPRIME, CKA_PRIME_BITS and CKA_SUBPRIME_BITS attributes to the new object. Other attributes supported by the X9.42 Diffie-Hellman domain parameter types may also be specified in the template for the domain parameters, or else are assigned default initial values.

For this mechanism, the *ulMinKeySize* and *ulMaxKeySize* fields of the **CK_MECHANISM_INFO** structure specify the supported range of X9.42 Diffie-Hellman prime sizes, in bits.

12.8.512.4.14 X9.42 Diffie-Hellman key derivation

The X9.42 Diffie-Hellman key derivation mechanism, denoted CKM_X9_42_DH_DERIVE, is a mechanism for key derivation based on the Diffie-Hellman key agreement scheme, as defined in the ANSI X9.42 standard, where each party contributes one key pair, all using the same X9.42 Diffie-Hellman domain parameters.

It has a parameter, a CK X9 42 DH1 DERIVE PARAMS structure.

This mechanism derives a secret value, and truncates the result according to the CKA_KEY_TYPE attribute of the template and, if it has one and the key type supports it, the CKA_VALUE_LEN attribute of the template. (The truncation removes bytes from the leading end of the secret value.) The mechanism contributes the result as the CKA_VALUE attribute of the new key; other attributes required by the key type must be specified in the template. Note that in order to validate this mechanism it may be required to use the CKA_VALUE attribute as the key of a general-length MAC mechanism (e.g. CKM_SHA_1_HMAC_GENERAL) over some test data.

This mechanism has the following rules about key sensitivity and extractability:

• The CKA_SENSITIVE and CKA_EXTRACTABLE attributes in the template for the new key can both be specified to be either TRUE or FALSE. If omitted, these attributes each take on some default value.

- If the base key has its CKA_ALWAYS_SENSITIVE attribute set to FALSE, then the derived key will as well. If the base key has its CKA_ALWAYS_SENSITIVE attribute set to TRUE, then the derived key has its CKA_ALWAYS_SENSITIVE attribute set to the same value as its CKA_SENSITIVE attribute.
- Similarly, if the base key has its **CKA_NEVER_EXTRACTABLE** attribute set to FALSE, then the derived key will, too. If the base key has its **CKA_NEVER_EXTRACTABLE** attribute set to TRUE, then the derived key has its **CKA_NEVER_EXTRACTABLE** attribute set to the *opposite* value from its **CKA_EXTRACTABLE** attribute.

For this mechanism, the *ulMinKeySize* and *ulMaxKeySize* fields of the **CK_MECHANISM_INFO** structure specify the supported range of X9.42 Diffie-Hellman prime sizes, in bits, for the **CKA PRIME** attribute.

12.8.612.4.15 X9.42 Diffie-Hellman hybrid key derivation

The X9.42 Diffie-Hellman hybrid key derivation mechanism, denoted **CKM_X9_42_DH_HYBRID_DERIVE**, is a mechanism for key derivation based on the Diffie-Hellman hybrid key agreement scheme, as defined in the ANSI X9.42 standard, where each party contributes two key pair, all using the same X9.42 Diffie-Hellman domain parameters.

It has a parameter, a CK X9 42 DH2 DERIVE PARAMS structure.

This mechanism derives a secret value, and truncates the result according to the CKA_KEY_TYPE attribute of the template and, if it has one and the key type supports it, the CKA_VALUE_LEN attribute of the template. (The truncation removes bytes from the leading end of the secret value.) The mechanism contributes the result as the CKA_VALUE attribute of the new key; other attributes required by the key type must be specified in the template. Note that in order to validate this mechanism it may be required to use the CKA_VALUE attribute as the key of a general-length MAC mechanism (e.g. CKM SHA 1 HMAC GENERAL) over some test data.

This mechanism has the following rules about key sensitivity and extractability:

- The **CKA_SENSITIVE** and **CKA_EXTRACTABLE** attributes in the template for the new key can both be specified to be either TRUE or FALSE. If omitted, these attributes each take on some default value.
- If the base key has its CKA_ALWAYS_SENSITIVE attribute set to FALSE, then the derived key will as well. If the base key has its CKA_ALWAYS_SENSITIVE

attribute set to TRUE, then the derived key has its **CKA_ALWAYS_SENSITIVE** attribute set to the same value as its **CKA_SENSITIVE** attribute.

• Similarly, if the base key has its **CKA_NEVER_EXTRACTABLE** attribute set to FALSE, then the derived key will, too. If the base key has its **CKA_NEVER_EXTRACTABLE** attribute set to TRUE, then the derived key has its **CKA_NEVER_EXTRACTABLE** attribute set to the *opposite* value from its **CKA_EXTRACTABLE** attribute.

For this mechanism, the *ulMinKeySize* and *ulMaxKeySize* fields of the **CK_MECHANISM_INFO** structure specify the supported range of X9.42 Diffie-Hellman prime sizes, in bits, for the **CKA_PRIME** attribute.

12.8.712.4.16 X9.42 Diffie-Hellman Menezes-Qu-Vanstone key derivation

The X9.42 Diffie-Hellman Menezes-Qu-Vanstone (MQV) key derivation mechanism, denoted **CKM_X9_42_MQV_DERIVE**, is a mechanism for key derivation based the MQV scheme, as defined in the ANSI X9.42 standard, where each party contributes two key pairs, all using the same X9.42 Diffie-Hellman domain parameters.

It has a parameter, a CK X9 42 MQV DERIVE PARAMS structure.

This mechanism derives a secret value, and truncates the result according to the CKA_KEY_TYPE attribute of the template and, if it has one and the key type supports it, the CKA_VALUE_LEN attribute of the template. (The truncation removes bytes from the leading end of the secret value.) The mechanism contributes the result as the CKA_VALUE attribute of the new key; other attributes required by the key type must be specified in the template. Note that in order to validate this mechanism it may be required to use the CKA_VALUE attribute as the key of a general-length MAC mechanism (e.g. CKM SHA 1 HMAC GENERAL) over some test data.

This mechanism has the following rules about key sensitivity and extractability:

- The CKA_SENSITIVE and CKA_EXTRACTABLE attributes in the template for the new key can both be specified to be either TRUE or FALSE. If omitted, these attributes each take on some default value.
- If the base key has its CKA_ALWAYS_SENSITIVE attribute set to FALSE, then the derived key will as well. If the base key has its CKA_ALWAYS_SENSITIVE attribute set to TRUE, then the derived key has its CKA_ALWAYS_SENSITIVE attribute set to the same value as its CKA_SENSITIVE attribute.
- Similarly, if the base key has its **CKA_NEVER_EXTRACTABLE** attribute set to FALSE, then the derived key will, too. If the base key has its **CKA_NEVER_EXTRACTABLE** attribute set to TRUE, then the derived key has

<u>129</u>. <u>Mechanisms</u> 259

its CKA_NEVER_EXTRACTABLE attribute set to the *opposite* value from its CKA EXTRACTABLE attribute.

For this mechanism, the *ulMinKeySize* and *ulMaxKeySize* fields of the **CK_MECHANISM_INFO** structure specify the supported range of X9.42 Diffie-Hellman prime sizes, in bits, for the **CKA_PRIME** attribute.

12.912.5 KEA

12.9.112.5.1 Definitions

This section defines the key type "CKK_KEA" for type CK_KEY_TYPE as used in the CKA KEY TYPE attribute of key objects.

Mechanisms:

```
CKM_KEA_KEY_PAIR_GEN
CKM_KEA_KEY_DERIVE
```

12.9.212.5.2 KEA mechanism parameters

♦ CK KEA DERIVE PARAMS; CK KEA DERIVE PARAMS PTR

CK_KEA_DERIVE_PARAMS is a structure that provides the parameters to the **CKM KEA DERIVE** mechanism. It is defined as follows:

```
typedef struct CK_KEA_DERIVE_PARAMS {
   CK_BBOOL isSender;
   CK_ULONG ulRandomLen;
   CK_BYTE_PTR pRandomA;
   CK_BYTE_PTR pRandomB;
   CK_ULONG ulPublicDataLen;
   CK_BYTE_PTR pPublicData;
} CK_KEA_DERIVE_PARAMS;
```

The fields of the structure have the following meanings:

isSender Option for generating the key (called a TEK). The

value is TRUE if the sender (originator) generates the TEK, FALSE if the recipient is regenerating the TEK.

ulRandomLen size of random Ra and Rb, in bytes

pRandomA pointer to Ra data

pRandomB pointer to Rb data

ulPublicDataLen other party's KEA public key size

pPublicData pointer to other party's KEA public key value

CK_KEA_DERIVE_PARAMS_PTR is a pointer to a CK KEA DERIVE PARAMS.

12.9.312.5.3 KEA public key objects

KEA public key objects (object class **CKO_PUBLIC_KEY**, key type **CKK_KEA**) hold KEA public keys. The following table defines the KEA public key object attributes, in addition to the common attributes defined for this object class:

Table <u>7269</u>, KEA Public Key Object Attributes

Attribute	Data type	Meaning
CKA_PRIME ^{1,3}	Big integer	Prime p (512 to 1024 bits, in steps of 64 bits)
CKA_SUBPRIME ^{1,3}	Big integer	Subprime <i>q</i> (160 bits)
CKA_BASE ^{1,3}	Big integer	Base <i>g</i> (512 to 1024 bits, in steps of 64 bits)
CKA_VALUE ^{1,4}	Big integer	Public value y

Refer to table Table 15 Table 15 for footnotes

The **CKA_PRIME**, **CKA_SUBPRIME** and **CKA_BASE** attribute values are collectively the "KEA domain parameters".

The following is a sample template for creating a KEA public key object:

```
CK_OBJECT_CLASS class = CKO_PUBLIC_KEY;
CK_KEY_TYPE keyType = CKK_KEA;
CK UTF8CHAR label[] = "A KEA public key object";
CK_BYTE prime[] = {...};
CK_BYTE subprime[] = {...};
CK_BYTE base[] = {...};
CK_BYTE value[] = {...};
CK BBOOL true = TRUE;
CK_ATTRIBUTE template[] = {
  {CKA_CLASS, &class, sizeof(class)},
  {CKA_KEY_TYPE, &keyType, sizeof(keyType)},
  {CKA_TOKEN, &true, sizeof(true)},
   CKA_LABEL, label, sizeof(label)-1},
  {CKA PRIME, prime, sizeof(prime)},
  {CKA_SUBPRIME, subprime, sizeof(subprime)},
  {CKA_BASE, base, sizeof(base)},
  {CKA VALUE, value, sizeof(value)}
};
```

12.9.412.5.4 KEA private key objects

KEA private key objects (object class **CKO_PRIVATE_KEY**, key type **CKK_KEA**) hold KEA private keys. The following table defines the KEA private key object attributes, in addition to the common attributes defined for this object class:

Table 7370, KEA Private Key Object Attributes

Attribute	Data type	Meaning
CKA_PRIME ^{1,4,6}	Big integer	Prime <i>p</i> (512 to 1024 bits, in steps of 64 bits)
CKA_SUBPRIME ^{1,4,6}	Big integer	Subprime <i>q</i> (160 bits)
CKA_BASE ^{1,4,6}	Big integer	Base <i>g</i> (512 to 1024 bits, in steps of 64 bits)
CKA_VALUE ^{1,4,6,7}	Big integer	Private value <i>x</i>

Refer to table Table 15Table 15 for footnotes

The **CKA_PRIME**, **CKA_SUBPRIME** and **CKA_BASE** attribute values are collectively the "KEA domain parameters".

Note that when generating a KEA private key, the KEA parameters are *not* specified in the key's template. This is because KEA private keys are only generated as part of a KEA key *pair*, and the KEA parameters for the pair are specified in the template for the KEA public key.

The following is a sample template for creating a KEA private key object:

```
CK OBJECT CLASS class = CKO PRIVATE KEY;
CK_KEY_TYPE keyType = CKK_KEA;
CK UTF8CHAR label[] = "A KEA private key object";
CK_BYTE subject[] = {...};
CK_BYTE id[] = {123};
CK_BYTE prime[] = {...};
CK_BYTE subprime[] = {...};
CK_BYTE base[] = {...};
CK_BYTE value[] = {...};
CK_BBOOL true = TRUE;
CK_ATTRIBUTE template[] = {
  {CKA CLASS, &class, sizeof(class)},
   CKA_KEY_TYPE, &keyType, sizeof(keyType)},
  {CKA_TOKEN, &true, sizeof(true)},
   CKA_LABEL, label, sizeof(label)-1},
   CKA_SUBJECT, subject, sizeof(subject)},
   CKA_ID, id, sizeof(id)},
   CKA_SENSITIVE, &true, sizeof(true)},
   CKA DERIVE, &true, sizeof(true)},
   CKA_PRIME, prime, sizeof(prime) },
  {CKA SUBPRIME, subprime, sizeof(subprime)},
  {CKA_BASE, base, sizeof(base)},
  {CKA VALUE, value, sizeof(value)}
};
```

12.9.512.5.5 KEA key pair generation

The KEA key pair generation mechanism, denoted **CKM_KEA_KEY_PAIR_GEN**, generates key pairs for the Key Exchange Algorithm, as defined by NIST's "SKIPJACK and KEA Algorithm Specification Version 2.0", 29 May 1998.

It does not have a parameter.

The mechanism generates KEA public/private key pairs with a particular prime, subprime and base, as specified in the **CKA_PRIME**, **CKA_SUBPRIME**, and **CKA_BASE** attributes of the template for the public key. Note that this version of Cryptoki does not include a mechanism for generating these KEA domain parameters.

The mechanism contributes the CKA_CLASS, CKA_KEY_TYPE and CKA_VALUE attributes to the new public key and the CKA_CLASS, CKA_KEY_TYPE, CKA_PRIME, CKA_SUBPRIME, CKA_BASE, and CKA_VALUE attributes to the new private key. Other attributes supported by the KEA public and private key types (specifically, the flags indicating which functions the keys support) may also be specified in the templates for the keys, or else are assigned default initial values.

For this mechanism, the *ulMinKeySize* and *ulMaxKeySize* fields of the **CK_MECHANISM_INFO** structure specify the supported range of KEA prime sizes, in bits.

12.9.612.5.6 KEA key derivation

The KEA key derivation mechanism, denoted **CKM_KEA_DERIVE**, is a mechanism for key derivation based on KEA, the Key Exchange Algorithm, as defined by NIST's "SKIPJACK and KEA Algorithm Specification Version 2.0", 29 May 1998.

It has a parameter, a **CK_KEA_DERIVE_PARAMS** structure.

This mechanism derives a secret value, and truncates the result according to the CKA_KEY_TYPE attribute of the template and, if it has one and the key type supports it, the CKA_VALUE_LEN attribute of the template. (The truncation removes bytes from the leading end of the secret value.) The mechanism contributes the result as the CKA_VALUE attribute of the new key; other attributes required by the key type must be specified in the template.

As defined in the Specification, KEA can be used in two different operational modes: full mode and e-mail mode. Full mode is a two-phase key derivation sequence that requires real-time parameter exchange between two parties. E-mail mode is a one-phase key derivation sequence that does not require real-time parameter exchange. By convention, e-mail mode is designated by use of a fixed value of one (1) for the KEA parameter R_b (*pRandomB*).

The operation of this mechanism depends on two of the values in the supplied CK KEA DERIVE PARAMS structure, as detailed in the table below. Note that, in all cases, the data buffers pointed to by the parameter structure fields pRandomA and pRandomB must be allocated by the caller prior to invoking C DeriveKev. Also, the values pointed to by pRandomA and pRandomB are represented as Cryptoki "Big integer" data (i.e., a sequence of bytes, most-significant byte first).

Table 7471, KEA Parameter Values and Operations

Value of	Value of	
boolean	big integer	Token Action
isSender	pRandomB	(after checking parameter and template values)
TRUE	0	Compute KEA R _a value, store it in <i>pRandomA</i> , return CKR_OK. No derived key object is created.
TRUE	1	Compute KEA R _a value, store it in <i>pRandomA</i> , derive key value using e-mail mode, create key object, return CKR_OK.
TRUE	>1	Compute KEA R _a value, store it in <i>pRandomA</i> , derive key value using full mode, create key object, return CKR_OK.
FALSE	0	Compute KEA R _b value, store it in <i>pRandomB</i> , return CKR_OK. No derived key object is created.
FALSE	1	Derive key value using e-mail mode, create key object, return CKR_OK.
FALSE	>1	Derive key value using full mode, create key object, return CKR_OK.

Note that the parameter value pRandomB==0 is a flag that the KEA mechanism is being invoked to compute the party's public random value (R_a or R_b, for sender or recipient, respectively), not to derive a key. In these cases, any object template supplied as the C DeriveKey pTemplate argument should be ignored.

This mechanism has the following rules about key sensitivity and extractability[‡]:

The CKA SENSITIVE and CKA EXTRACTABLE attributes in the template for the new key can both be specified to be either TRUE or FALSE. If omitted, these attributes each take on some default value.

regarding that the rules the CKA SENSITIVE, CKA EXTRACTABLE, CKA ALWAYS SENSITIVE, and CKA NEVER EXTRACTABLE attributes have changed in version 2.11 to match the policy used by other key derivation mechanisms such as CKM SSL3 MASTER KEY DERIVE.

<u>129</u>. <u>Mechanisms</u> 265

• If the base key has its CKA_ALWAYS_SENSITIVE attribute set to FALSE, then the derived key will as well. If the base key has its CKA_ALWAYS_SENSITIVE attribute set to TRUE, then the derived key has its CKA_ALWAYS_SENSITIVE attribute set to the same value as its CKA_SENSITIVE attribute.

• Similarly, if the base key has its CKA_NEVER_EXTRACTABLE attribute set to FALSE, then the derived key will, too. If the base key has its CKA_NEVER_EXTRACTABLE attribute set to TRUE, then the derived key has its CKA_NEVER_EXTRACTABLE attribute set to the *opposite* value from its CKA_EXTRACTABLE attribute.

For this mechanism, the *ulMinKeySize* and *ulMaxKeySize* fields of the **CK_MECHANISM_INFO** structure specify the supported range of KEA prime sizes, in bits.

12.1012.6 Wrapping/unwrapping private keys

Cryptoki Versions 2.01 and up allow the use of secret keys for wrapping and unwrapping RSA private keys, Diffie-Hellman private keys, X9.42 Diffie-Hellman private keys, EC (also related to ECDSA) private keys and DSA private keys. For wrapping, a private key is BER-encoded according to PKCS #8's PrivateKeyInfo ASN.1 type. PKCS #8 requires an algorithm identifier for the type of the private key. The object identifiers for the required algorithm identifiers are as follows:

```
rsaEncryption OBJECT IDENTIFIER ::= { pkcs-1 1 }

dhKeyAgreement OBJECT IDENTIFIER ::= { pkcs-3 1 }

dhpublicnumber OBJECT IDENTIFIER ::= { iso(1) member-body(2) us(840) ansi-x942(10046) number-type(2) 1 }

id-ecPublicKey OBJECT IDENTIFIER ::= { iso(1) member-body(2) us(840) ansi-x9-62(10045) publicKeyType(2) 1 }

id-dsa OBJECT IDENTIFIER ::= { iso(1) member-body(2) us(840) x9-57(10040) x9cm(4) 1 }

where

pkcs-1 OBJECT IDENTIFIER ::= { iso(1) member-body(2) Us(840) rsadsi(113549) pkcs(1) 1 }

pkcs-3 OBJECT IDENTIFIER ::= { iso(1) member-body(2) Us(840) rsadsi(113549) pkcs(1) 3 }
}
```

These parameters for the algorithm identifiers have the following types, respectively:

```
NULL
DHParameter ::= SEQUENCE {
  prime
                       INTEGER,
  base
                      INTEGER, -- q
  privateValueLength INTEGER OPTIONAL
DomainParameters ::= SEQUENCE {
 prime INTEGER, -- p
base INTEGER, -- g
subprime INTEGER, -- q
cofactor INTEGER OPTIONAL, -- j
validationParms ValidationParms OPTIONAL
ValidationParms ::= SEQUENCE {
  Seed BIT STRING, -- seed
  PGenCounter INTEGER -- parameter verification
Parameters ::= CHOICE {
  ecParameters ECParameters,
  implicitlyCA NULL
Dss-Parms ::= SEQUENCE {
  p INTEGER,
  q INTEGER,
  q INTEGER
```

For the X9.42 Diffie-Hellman domain parameters, the **cofactor** and the **validationParms** optional fields should not be used when wrapping or unwrapping X9.42 Diffie-Hellman private keys since their values are not stored within the token.

For the EC domain parameters, the use of **namedCurve** is recommended over the choice **ecParameters**. The choice **implicitlyCA** must not be used in Cryptoki.

Within the PrivateKeyInfo type:

• RSA private keys are BER-encoded according to PKCS #1's RSAPrivateKey ASN.1 type. This type requires values to be present for *all* the attributes specific to Cryptoki's RSA private key objects. In other words, if a Cryptoki library does not have values for an RSA private key's CKA_MODULUS, CKA PUBLIC EXPONENT, CKA PRIVATE EXPONENT, CKA PRIME 1,

<u>129</u>. <u>Mechanisms</u> 267

CKA_PRIME_2, CKA_EXPONENT_1, CKA_EXPONENT2, and CKA_COEFFICIENT values, it cannot create an RSAPrivateKey BER-encoding of the key, and so it cannot prepare it for wrapping.

- Diffie-Hellman private keys are represented as BER-encoded ASN.1 type INTEGER.
- X9.42 Diffie-Hellman private keys are represented as BER-encoded ASN.1 type INTEGER.
- EC (also related with ECDSA) private keys are BER-encoded according to SECG SEC 1 ECPrivateKey ASN.1 type:

Since the EC domain parameters are placed in the PKCS #8's privateKeyAlgorithm field, the optional **parameters** field in an ECPrivateKey must be omitted. A Cryptoki application must be able to unwrap an ECPrivateKey that contains the optional **publicKey** field; however, what is done with this **publicKey** field is outside the scope of Cryptoki.

• DSA private keys are represented as BER-encoded ASN.1 type INTEGER.

Once a private key has been BER-encoded as a PrivateKeyInfo type, the resulting string of bytes is encrypted with the secret key. This encryption must be done in CBC mode with PKCS padding.

Unwrapping a wrapped private key undoes the above procedure. The CBC-encrypted ciphertext is decrypted, and the PKCS padding is removed. The data thereby obtained are parsed as a PrivateKeyInfo type, and the wrapped key is produced. An error will result if the original wrapped key does not decrypt properly, or if the decrypted unpadded data does not parse properly, or its type does not match the key type specified in the template for the new key. The unwrapping mechanism contributes only those attributes specified in the PrivateKeyInfo type to the newly-unwrapped key; other attributes must be specified in the template, or will take their default values.

Earlier drafts of PKCS #11 Version 2.0 and Version 2.01 used the object identifier

with associated parameters

```
DSAParameters ::= SEQUENCE {
  prime1 INTEGER, -- modulus p
  prime2 INTEGER, -- modulus q
  base INTEGER -- base g
}
```

for wrapping DSA private keys. Note that although the two structures for holding DSA domain parameters appear identical when instances of them are encoded, the two corresponding object identifiers are different.

12.1112.7 Generic secret key

12.11.112.7.1 Definitions

This section defines the key type "CKK_GENERIC_SECRET" for type CK KEY TYPE as used in the CKA KEY TYPE attribute of key objects.

Mechanisms:

```
CKM_GENERIC_SECRET_KEY_GEN
```

12.11.212.7.2 Generic secret key objects

Generic secret key objects (object class **CKO_SECRET_KEY**, key type **CKK_GENERIC_SECRET**) hold generic secret keys. These keys do not support encryption, decryption, signatures or verification; however, other keys can be derived from them. The following table defines the generic secret key object attributes, in addition to the common attributes defined for this object class:

These key types are used in several of the mechanisms described in this section.

Table 7572, Generic Secret Key Object Attributes

Attribute	Data type	Meaning
CKA_VALUE ^{1,4,6,7}	Byte array	Key value (arbitrary length)
CKA_VALUE_LEN ^{2,3}	CK_ULONG	Length in bytes of key value

Refer to table Table 15 Table 15 for footnotes

The following is a sample template for creating a generic secret key object:

```
CK_OBJECT_CLASS class = CKO_SECRET_KEY;
CK_KEY_TYPE keyType = CKK_GENERIC_SECRET;
CK_UTF8CHAR label[] = "A generic secret key object";
CK_BYTE value[] = { ... };
CK_BBOOL true = TRUE;
CK_ATTRIBUTE template[] = {
    {CKA_CLASS, &class, sizeof(class)},
    {CKA_KEY_TYPE, &keyType, sizeof(keyType)},
    {CKA_TOKEN, &true, sizeof(true)},
    {CKA_LABEL, label, sizeof(label)-1},
    {CKA_DERIVE, &true, sizeof(true)},
    {CKA_VALUE, value, sizeof(value)}
};
```

CKA_CHECK_VALUE: The value of this attribute is derived from the key object by taking the first three bytes of the SHA-1 hash of the generic secret key object's CKA VALUE attribute.

12.11.312.7.3 Generic secret key generation

The generic secret key generation mechanism, denoted CKM_GENERIC_SECRET_KEY_GEN, is used to generate generic secret keys. The generated keys take on any attributes provided in the template passed to the C_GenerateKey call, and the CKA_VALUE_LEN attribute specifies the length of the key to be generated.

It does not have a parameter.

The template supplied must specify a value for the **CKA_VALUE_LEN** attribute. If the template specifies an object type and a class, they must have the following values:

For this mechanism, the *ulMinKeySize* and *ulMaxKeySize* fields of the **CK_MECHANISM_INFO** structure specify the supported range of key sizes, in bits.

12.1212.8 HMAC mechanisms

Refer **RFC2104** and **FIPS 198** for HMAC algorithm description. The HMAC secret key shall correspond to the PKCS11 generic secret key type. Such keys, for use with HMAC operations can be created using C CreateObject or C GenerateKey.

The RFC also specifies test vectors for the various hash function based HMAC mechanisms described in the respective hash mechanism descriptions. The RFC should be consulted to obtain these test vectors.

12.1312.9 RC2

RC2 is a block cipher which is trademarked by RSA Security. It has a variable keysize and an additional parameter, the "effective number of bits in the RC2 search space", which can take on values in the range 1-1024, inclusive. The effective number of bits in the RC2 search space is sometimes specified by an RC2 "version number"; this "version number" is *not* the same thing as the "effective number of bits", however. There is a canonical way to convert from one to the other.

12.13.112.9.1 Definitions

This section defines the key type "CKK_RC2" for type CK_KEY_TYPE as used in the CKA_KEY_TYPE attribute of key objects.

Mechanisms:

```
CKM_RC2_KEY_GEN
CKM_RC2_ECB
CKM_RC2_CBC
CKM_RC2_MAC
CKM_RC2_MAC_GENERAL
CKM_RC2_CBC_PAD
```

12.9.2 RC2 secret key objects

RC2 secret key objects (object class **CKO SECRET KEY**, key type **CKK RC2**) hold RC2 keys. The following table defines the RC2 secret key object attributes, in addition to the common attributes defined for this object class:

Table 76, RC2 Secret Key Object Attributes

Attribute	Data type	Meaning
CKA_VALUE ^{1,4,6,7}	Byte array	Key value (1 to 128 bytes)
CKA_VALUE_LEN ^{2,3}	CK_ULONG	Length in bytes of key value

Refer to table Table 15 for footnotes

The following is a sample template for creating an RC2 secret key object:

```
{CKA_KEY_TYPE, &keyType, sizeof(keyType)},
    {CKA_TOKEN, &true, sizeof(true)},
    {CKA_LABEL, label, sizeof(label)-1},
    {CKA_ENCRYPT, &true, sizeof(true)},
    {CKA_VALUE, value, sizeof(value)}
};
```

12.13.212.9.3 RC2 mechanism parameters

♦ CK_RC2_PARAMS; CK_RC2_PARAMS_PTR

CK_RC2_PARAMS provides the parameters to the **CKM_RC2_ECB** and **CKM_RC2_MAC** mechanisms. It holds the effective number of bits in the RC2 search space. It is defined as follows:

```
typedef CK_ULONG CK_RC2_PARAMS;
```

CK RC2 PARAMS PTR is a pointer to a CK RC2 PARAMS.

♦ CK RC2 CBC PARAMS; CK RC2 CBC PARAMS PTR

CK_RC2_CBC_PARAMS is a structure that provides the parameters to the CKM RC2 CBC and CKM RC2 CBC PAD mechanisms. It is defined as follows:

```
typedef struct CK_RC2_CBC_PARAMS {
   CK_ULONG uleffectiveBits;
   CK_BYTE iv[8];
} CK_RC2_CBC_PARAMS;
```

The fields of the structure have the following meanings:

ulEffectiveBits the effective number of bits in the RC2 search space

iv the initialization vector (IV) for cipher block chaining mode

CK RC2 CBC PARAMS PTR is a pointer to a CK RC2 CBC PARAMS.

♦ CK_RC2_MAC_GENERAL_PARAMS; CK RC2 MAC GENERAL PARAMS PTR

CK_RC2_MAC_GENERAL_PARAMS is a structure that provides the parameters to the CKM RC2 MAC GENERAL mechanism. It is defined as follows:

```
typedef struct CK_RC2_MAC_GENERAL_PARAMS {
   CK_ULONG ulEffectiveBits;
   CK_ULONG ulMacLength;
} CK_RC2_MAC_GENERAL_PARAMS;
```

The fields of the structure have the following meanings:

ulEffectiveBits the effective number of bits in the RC2 search space

ulMacLength length of the MAC produced, in bytes

CK_RC2_MAC_GENERAL_PARAMS_PTR is a pointer to a CK_RC2_MAC_GENERAL_PARAMS.

12.13.3RC2 secret key objects

RC2 secret key objects (object class CKO_SECRET_KEY, key type CKK_RC2) hold RC2 keys. The following table defines the RC2 secret key object attributes, in addition to the common attributes defined for this object class:

Table 73, RC2 Secret Key Object Attributes

Attribute	Data type	Meaning
CKA_VALUE ^{1,4,6,7}	Byte array	Key value (1 to 128
		bytes)
CKA_VALUE_LEN ^{2,3}	CK_ULONG	Length in bytes of key
		value

Refer to table Table 15 for footnotes

The following is a sample template for creating an RC2 secret key object:

```
--{CKA_ENCRYPT, &true, sizeof(true)},
--{CKA_VALUE, value, sizeof(value)}
};
```

12.13.412.9.4 RC2 key generation

The RC2 key generation mechanism, denoted **CKM_RC2_KEY_GEN**, is a key generation mechanism for RSA Security's block cipher RC2.

It does not have a parameter.

The mechanism generates RC2 keys with a particular length in bytes, as specified in the CKA_VALUE_LEN attribute of the template for the key.

The mechanism contributes the CKA_CLASS, CKA_KEY_TYPE, and CKA_VALUE attributes to the new key. Other attributes supported by the RC2 key type (specifically, the flags indicating which functions the key supports) may be specified in the template for the key, or else are assigned default initial values.

For this mechanism, the *ulMinKeySize* and *ulMaxKeySize* fields of the **CK_MECHANISM_INFO** structure specify the supported range of RC2 key sizes, in bits.

12.13.512.9.5 RC2-ECB

RC2-ECB, denoted **CKM_RC2_ECB**, is a mechanism for single- and multiple-part encryption and decryption; key wrapping; and key unwrapping, based on RSA Security's block cipher RC2 and electronic codebook mode as defined in FIPS PUB 81.

It has a parameter, a **CK_RC2_PARAMS**, which indicates the effective number of bits in the RC2 search space.

This mechanism can wrap and unwrap any secret key. Of course, a particular token may not be able to wrap/unwrap every secret key that it supports. For wrapping, the mechanism encrypts the value of the **CKA_VALUE** attribute of the key that is wrapped, padded on the trailing end with up to seven null bytes so that the resulting length is a multiple of eight. The output data is the same length as the padded input data. It does not wrap the key type, key length, or any other information about the key; the application must convey these separately.

For unwrapping, the mechanism decrypts the wrapped key, and truncates the result according to the CKA_KEY_TYPE attribute of the template and, if it has one, and the key type supports it, the CKA_VALUE_LEN attribute of the template. The mechanism contributes the result as the CKA_VALUE attribute of the new key; other attributes required by the key type must be specified in the template.

<u>129. MECHANISMS</u> 275

Function	Key	Input length	Output length	Comments
	type			
C_Encrypt	RC2	multiple of 8	same as input length	no final part
C_Decrypt	RC2	multiple of 8	same as input length	no final part
C_WrapKey	RC2	any	input length rounded up to multiple of 8	
C_UnwrapKey	RC2	multiple of 8	determined by type of key being unwrapped or CKA_VALUE_LEN	

Table 7874, RC2-ECB: Key And Data Length

For this mechanism, the *ulMinKeySize* and *ulMaxKeySize* fields of the **CK_MECHANISM_INFO** structure specify the supported range of RC2 effective number of bits.

<u>12.13.612.9.6</u> RC2-CBC

RC2-CBC, denoted CKM_RC2_CBC, is a mechanism for single- and multiple-part encryption and decryption; key wrapping; and key unwrapping, based on RSA Security's block cipher RC2 and cipher-block chaining mode as defined in FIPS PUB 81.

It has a parameter, a **CK_RC2_CBC_PARAMS** structure, where the first field indicates the effective number of bits in the RC2 search space, and the next field is the initialization vector for cipher block chaining mode.

This mechanism can wrap and unwrap any secret key. Of course, a particular token may not be able to wrap/unwrap every secret key that it supports. For wrapping, the mechanism encrypts the value of the **CKA_VALUE** attribute of the key that is wrapped, padded on the trailing end with up to seven null bytes so that the resulting length is a multiple of eight. The output data is the same length as the padded input data. It does not wrap the key type, key length, or any other information about the key; the application must convey these separately.

For unwrapping, the mechanism decrypts the wrapped key, and truncates the result according to the **CKA_KEY_TYPE** attribute of the template and, if it has one, and the key type supports it, the **CKA_VALUE_LEN** attribute of the template. The mechanism contributes the result as the **CKA_VALUE** attribute of the new key; other attributes required by the key type must be specified in the template.

Function	Key type	Input length	Output length	Comments
C_Encrypt	RC2	multiple of 8	same as input length	no final part
C_Decrypt	RC2	multiple of 8	same as input length	no final part
C_WrapKey	RC2	any	input length rounded up to multiple of 8	
C_UnwrapKey	RC2	multiple of 8	determined by type of key being unwrapped or CKA_VALUE_LEN	

Table 7975, RC2-CBC: Key And Data Length

For this mechanism, the *ulMinKeySize* and *ulMaxKeySize* fields of the **CK_MECHANISM_INFO** structure specify the supported range of RC2 effective number of bits.

12.13.712.9.7 RC2-CBC with PKCS padding

RC2-CBC with PKCS padding, denoted **CKM_RC2_CBC_PAD**, is a mechanism for single- and multiple-part encryption and decryption; key wrapping; and key unwrapping, based on RSA Security's block cipher RC2; cipher-block chaining mode as defined in FIPS PUB 81; and the block cipher padding method detailed in PKCS #7.

It has a parameter, a **CK_RC2_CBC_PARAMS** structure, where the first field indicates the effective number of bits in the RC2 search space, and the next field is the initialization vector.

The PKCS padding in this mechanism allows the length of the plaintext value to be recovered from the ciphertext value. Therefore, when unwrapping keys with this mechanism, no value should be specified for the CKA_VALUE_LEN attribute.

In addition to being able to wrap and unwrap secret keys, this mechanism can wrap and unwrap RSA, Diffie-Hellman, X9.42 Diffie-Hellman, EC (also related to ECDSA) and DSA private keys (see Section 12.612.7 for details). The entries in the table below for data length constraints when wrapping and unwrapping keys do not apply to wrapping and unwrapping private keys.

Table 8076, RC2-CBC with PKCS Padding: Key And Data Length

Function	Key type	Input length	Output length
C_Encrypt	RC2	any	input length rounded up to multiple of 8
C_Decrypt	RC2	multiple of 8	between 1 and 8 bytes shorter than input length
C_WrapKey	RC2	any	input length rounded up to multiple of 8
C_UnwrapKey	RC2	multiple of 8	between 1 and 8 bytes shorter than input length

For this mechanism, the *ulMinKeySize* and *ulMaxKeySize* fields of the **CK_MECHANISM_INFO** structure specify the supported range of RC2 effective number of bits.

12.13.812.9.8 General-length RC2-MAC

General-length RC2-MAC, denoted **CKM_RC2_MAC_GENERAL**, is a mechanism for single- and multiple-part signatures and verification, based on RSA Security's block cipher RC2 and data authentication as defined in FIPS PUB 113.

It has a parameter, a **CK_RC2_MAC_GENERAL_PARAMS** structure, which specifies the effective number of bits in the RC2 search space and the output length desired from the mechanism.

The output bytes from this mechanism are taken from the start of the final RC2 cipher block produced in the MACing process.

Constraints on key types and the length of data are summarized in the following table:

Table 8177, General-length RC2-MAC: Key And Data Length

Function	Key type	Data length	Signature length
C_Sign	RC2	any	0-8, as specified in parameters
C_Verify	RC2	any	0-8, as specified in parameters

12.13.912.9.9 RC2-MAC

RC2-MAC, denoted by **CKM_RC2_MAC**, is a special case of the general-length RC2-MAC mechanism (see Section 12.9.812.10.8). Instead of taking a **CK_RC2_MAC_GENERAL_PARAMS** parameter, it takes a **CK_RC2_PARAMS** parameter, which only contains the effective number of bits in the RC2 search space. RC2-MAC always produces and verifies 4-byte MACs.

Constraints on key types and the length of data are summarized in the following table:

Table 8278, RC2-MAC: Key And Data Length

Function	Key type	Data length	Signature length
C_Sign	RC2	any	4
C_Verify	RC2	any	4

12.1412.10 RC4

12.14.112.10.1 Definitions

This section defines the key type "CKK_RC4" for type CK_KEY_TYPE as used in the CKA_KEY_TYPE attribute of key objects.

Mechanisms:

```
CKM_RC4_KEY_GEN
CKM_RC4
```

12.14.212.10.2 RC4 secret key objects

RC4 secret key objects (object class **CKO_SECRET_KEY**, key type **CKK_RC4**) hold RC4 keys. The following table defines the RC4 secret key object attributes, in addition to the common attributes defined for this object class:

Table 8379, RC4 Secret Key Object

Attribute	Data type	Meaning
CKA_VALUE ^{1,4,6,7}	Byte array	Key value (1 to 256 bytes)
CKA_VALUE_LEN ^{2,3,6}	CK_ULONG	Length in bytes of key value

Refer to table Table 15 Table 15 for footnotes

The following is a sample template for creating an RC4 secret key object:

```
CK_OBJECT_CLASS class = CKO_SECRET_KEY;
CK_KEY_TYPE keyType = CKK_RC4;
CK_UTF8CHAR label[] = "An RC4 secret key object";
CK_BYTE value[] = {...};
CK_BBOOL true = TRUE;
CK_ATTRIBUTE template[] = {
    {CKA_CLASS, &class, sizeof(class)},
    {CKA_KEY_TYPE, &keyType, sizeof(keyType)},
    {CKA_TOKEN, &true, sizeof(true)},
    {CKA_LABEL, label, sizeof(label)-1},
    {CKA_ENCRYPT, &true, sizeof(true)},
    {CKA_VALUE, value, sizeof(value)}
};
```

12.14.312.10.3 RC4 key generation

The RC4 key generation mechanism, denoted **CKM_RC4_KEY_GEN**, is a key generation mechanism for RSA Security's proprietary stream cipher RC4.

It does not have a parameter.

The mechanism generates RC4 keys with a particular length in bytes, as specified in the CKA_VALUE_LEN attribute of the template for the key.

The mechanism contributes the CKA_CLASS, CKA_KEY_TYPE, and CKA_VALUE attributes to the new key. Other attributes supported by the RC4 key type (specifically, the flags indicating which functions the key supports) may be specified in the template for the key, or else are assigned default initial values.

For this mechanism, the *ulMinKeySize* and *ulMaxKeySize* fields of the **CK_MECHANISM_INFO** structure specify the supported range of RC4 key sizes, in bits.

12.14.412.10.4 RC4 mechanism

RC4, denoted **CKM_RC4**, is a mechanism for single- and multiple-part encryption and decryption based on RSA Security's proprietary stream cipher RC4.

It does not have a parameter.

Constraints on key types and the length of input and output data are summarized in the following table:

Table 8480, RC4: Key And Data Length

Function	Key type	Input length	Output length	Comments
C_Encrypt	RC4	any	same as input length	no final part
C_Decrypt	RC4	any	same as input length	no final part

<u>129</u>. <u>Mechanisms</u> 281

12.1512.11 RC5

RC5 is a parametrizable block cipher patented by RSA Security. It has a variable wordsize, a variable keysize, and a variable number of rounds. The blocksize of RC5 is always equal to twice its wordsize.

12.15.112.11.1 Definitions

This section defines the key type "CKK_RC5" for type CK_KEY_TYPE as used in the CKA KEY TYPE attribute of key objects.

Mechanisms:

```
CKM_RC5_KEY_GEN
CKM_RC5_ECB
CKM_RC5_CBC
CKM_RC5_MAC
CKM_RC5_MAC_GENERAL
CKM_RC5_CBC PAD
```

12.15.212.11.2 RC5 secret key objects

RC5 secret key objects (object class **CKO_SECRET_KEY**, key type **CKK_RC5**) hold RC5 keys. The following table defines the RC5 secret key object attributes, in addition to the common attributes defined for this object class:

Table 8581, RC5 Secret Key Object

Attribute	Data type	Meaning
CKA_VALUE ^{1,4,6,7}	Byte array	Key value (0 to 255 bytes)
CKA_VALUE_LEN ^{2,3,6}	CK_ULONG	Length in bytes of key value

Refer to table <u>Table 15</u> For footnotes

The following is a sample template for creating an RC5 secret key object:

```
CK_OBJECT_CLASS class = CKO_SECRET_KEY;
CK_KEY_TYPE keyType = CKK_RC5;
CK_UTF8CHAR label[] = "An RC5 secret key object";
CK_BYTE value[] = {...};
CK_BBOOL true = TRUE;
CK_ATTRIBUTE template[] = {
    {CKA_CLASS, &class, sizeof(class)},
    {CKA_KEY_TYPE, &keyType, sizeof(keyType)},
    {CKA_TOKEN, &true, sizeof(label)-1},
    {CKA_LABEL, label, sizeof(label)-1},
```

♦ CK RC5 PARAMS; CK RC5 PARAMS PTR

CK_RC5_PARAMS provides the parameters to the CKM_RC5_ECB and CKM_RC5_MAC mechanisms. It is defined as follows:

```
typedef struct CK_RC5_PARAMS {
   CK_ULONG ulWordsize;
   CK_ULONG ulRounds;
} CK_RC5_PARAMS;
```

The fields of the structure have the following meanings:

ulWordsize wordsize of RC5 cipher in bytes

ulRounds number of rounds of RC5 encipherment

CK RC5 PARAMS PTR is a pointer to a CK RC5 PARAMS.

◆ CK_RC5_CBC_PARAMS; CK_RC5_CBC_PARAMS_PTR

CK_RC5_CBC_PARAMS is a structure that provides the parameters to the CKM RC5 CBC and CKM RC5 CBC PAD mechanisms. It is defined as follows:

```
typedef struct CK_RC5_CBC_PARAMS {
   CK_ULONG ulWordsize;
   CK_ULONG ulRounds;
   CK_BYTE_PTR pIv;
   CK_ULONG ulIvLen;
} CK_RC5_CBC_PARAMS;
```

The fields of the structure have the following meanings:

pIv

ulWordsize wordsize of RC5 cipher in bytesulRounds number of rounds of RC5 encipherment

.

pointer to initialization vector (IV) for CBC encryption

ulIvLen length of initialization vector (must be same as

blocksize)

CK RC5 CBC PARAMS PTR is a pointer to a CK RC5 CBC PARAMS.

♦ CK_RC5_MAC_GENERAL_PARAMS; CK RC5 MAC GENERAL PARAMS PTR

CK_RC5_MAC_GENERAL_PARAMS is a structure that provides the parameters to the CKM RC5 MAC GENERAL mechanism. It is defined as follows:

```
typedef struct CK_RC5_MAC_GENERAL_PARAMS {
   CK_ULONG ulWordsize;
   CK_ULONG ulRounds;
   CK_ULONG ulMacLength;
} CK_RC5_MAC_GENERAL_PARAMS;
```

The fields of the structure have the following meanings:

ulWordsize wordsize of RC5 cipher in bytes

ulRounds number of rounds of RC5 encipherment

ulMacLength length of the MAC produced, in bytes

CK_RC5_MAC_GENERAL_PARAMS_PTR is a pointer to a CK_RC5_MAC_GENERAL_PARAMS.

12.15.412.11.4 RC5 key generation

The RC5 key generation mechanism, denoted **CKM_RC5_KEY_GEN**, is a key generation mechanism for RSA Security's block cipher RC5.

It does not have a parameter.

The mechanism generates RC5 keys with a particular length in bytes, as specified in the CKA_VALUE_LEN attribute of the template for the key.

The mechanism contributes the CKA_CLASS, CKA_KEY_TYPE, and CKA_VALUE attributes to the new key. Other attributes supported by the RC5 key type (specifically, the flags indicating which functions the key supports) may be specified in the template for the key, or else are assigned default initial values.

12.15.512.11.5 RC5-ECB

RC5-ECB, denoted **CKM_RC5_ECB**, is a mechanism for single- and multiple-part encryption and decryption; key wrapping; and key unwrapping, based on RSA Security's block cipher RC5 and electronic codebook mode as defined in FIPS PUB 81.

It has a parameter, a **CK_RC5_PARAMS**, which indicates the wordsize and number of rounds of encryption to use.

This mechanism can wrap and unwrap any secret key. Of course, a particular token may not be able to wrap/unwrap every secret key that it supports. For wrapping, the mechanism encrypts the value of the **CKA_VALUE** attribute of the key that is wrapped, padded on the trailing end with null bytes so that the resulting length is a multiple of the cipher blocksize (twice the wordsize). The output data is the same length as the padded input data. It does not wrap the key type, key length, or any other information about the key; the application must convey these separately.

For unwrapping, the mechanism decrypts the wrapped key, and truncates the result according to the CKA_KEY_TYPE attributes of the template and, if it has one, and the key type supports it, the CKA_VALUE_LEN attribute of the template. The mechanism contributes the result as the CKA_VALUE attribute of the new key; other attributes required by the key type must be specified in the template.

Constraints on key types and the length of data are summarized in the following table:

Table 8682 , RC5-ECB:	Key And Data	Length
------------------------------	---------------------	--------

Function	Key type	Input length	Output length	Comments
C_Encrypt	RC5	multiple of blocksize	same as input length	no final part
C_Decrypt	RC5	multiple of blocksize	same as input length	no final part
C_WrapKey	RC5	any	input length rounded up to multiple of blocksize	
C_UnwrapKey	RC5	multiple of blocksize	determined by type of key being unwrapped or CKA_VALUE_LEN	

12.15.612.11.6 RC5-CBC

RC5-CBC, denoted **CKM_RC5_CBC**, is a mechanism for single- and multiple-part encryption and decryption; key wrapping; and key unwrapping, based on RSA Security's block cipher RC5 and cipher-block chaining mode as defined in FIPS PUB 81.

It has a parameter, a **CK_RC5_CBC_PARAMS** structure, which specifies the wordsize and number of rounds of encryption to use, as well as the initialization vector for cipher block chaining mode.

This mechanism can wrap and unwrap any secret key. Of course, a particular token may not be able to wrap/unwrap every secret key that it supports. For wrapping, the mechanism encrypts the value of the **CKA_VALUE** attribute of the key that is wrapped, padded on the trailing end with up to seven null bytes so that the resulting length is a multiple of eight. The output data is the same length as the padded input data. It does not wrap the key type, key length, or any other information about the key; the application must convey these separately.

For unwrapping, the mechanism decrypts the wrapped key, and truncates the result according to the **CKA_KEY_TYPE** attribute of the template and, if it has one, and the key type supports it, the **CKA_VALUE_LEN** attribute of the template. The mechanism contributes the result as the **CKA_VALUE** attribute of the new key; other attributes required by the key type must be specified in the template.

Constraints on key types and the length of data are summarized in the following table:

Table 8783, RC5-CBC: Key And Data Length

Function	Key type	Input length	Output length	Comments
C_Encrypt	RC5	multiple of blocksize	same as input length	no final part
C_Decrypt	RC5	multiple of blocksize	same as input length	no final part
C_WrapKey	RC5	any	input length rounded up to multiple of blocksize	
C_UnwrapKey	RC5	multiple of blocksize	determined by type of key being unwrapped or CKA_VALUE_LEN	

12.15.712.11.7 RC5-CBC with PKCS padding

RC5-CBC with PKCS padding, denoted **CKM_RC5_CBC_PAD**, is a mechanism for single- and multiple-part encryption and decryption; key wrapping; and key unwrapping, based on RSA Security's block cipher RC5; cipher-block chaining mode as defined in FIPS PUB 81; and the block cipher padding method detailed in PKCS #7.

It has a parameter, a **CK_RC5_CBC_PARAMS** structure, which specifies the wordsize and number of rounds of encryption to use, as well as the initialization vector for cipher block chaining mode.

The PKCS padding in this mechanism allows the length of the plaintext value to be recovered from the ciphertext value. Therefore, when unwrapping keys with this mechanism, no value should be specified for the CKA_VALUE_LEN attribute.

In addition to being able to wrap and unwrap secret keys, this mechanism can wrap and unwrap RSA, Diffie-Hellman, X9.42 Diffie-Hellman, EC (also related to ECDSA) and DSA private keys (see Section 12.612.7 for details). The entries in the table below for data length constraints when wrapping and unwrapping keys do not apply to wrapping and unwrapping private keys.

Constraints on key types and the length of data are summarized in the following table:

Table 8884 .	RC5-CBC with	PKCS Padding:	Key And Data Length
	,	9	• •

Function	Key	Input length	Output length
C_Encrypt	RC5	any	input length rounded up to multiple of blocksize
C_Decrypt	RC5	multiple of blocksize	between 1 and blocksize bytes shorter than input length
C_WrapKey	RC5	any	input length rounded up to multiple of blocksize
C_UnwrapKey	RC5	multiple of blocksize	between 1 and blocksize bytes shorter than input length

<u>129</u>. <u>Mechanisms</u> 287

12.15.812.11.8 General-length RC5-MAC

General-length RC5-MAC, denoted **CKM_RC5_MAC_GENERAL**, is a mechanism for single- and multiple-part signatures and verification, based on RSA Security's block cipher RC5 and data authentication as defined in FIPS PUB 113.

It has a parameter, a **CK_RC5_MAC_GENERAL_PARAMS** structure, which specifies the wordsize and number of rounds of encryption to use and the output length desired from the mechanism.

The output bytes from this mechanism are taken from the start of the final RC5 cipher block produced in the MACing process.

Constraints on key types and the length of data are summarized in the following table:

Table 8985, General-length RC2-MAC: Key And Data Length

Function	Key type	Data length	Signature length
C_Sign	RC5	any	0-blocksize, as specified in
			parameters
C_Verify	RC5	any	0-blocksize, as specified in
			parameters

For this mechanism, the *ulMinKeySize* and *ulMaxKeySize* fields of the **CK_MECHANISM_INFO** structure specify the supported range of RC5 key sizes, in bytes.

12.15.912.11.9 RC5-MAC

RC5-MAC, denoted by **CKM_RC5_MAC**, is a special case of the general-length RC5-MAC mechanism. Instead of taking a **CK_RC5_MAC_GENERAL_PARAMS** parameter, it takes a **CK_RC5_PARAMS** parameter. RC5-MAC always produces and verifies MACs half as large as the RC5 blocksize.

Constraints on key types and the length of data are summarized in the following table:

Table 9086, RC5-MAC: Key And Data Length

Function	Key type	Data length	Signature length
C_Sign	RC5	any	RC5 wordsize = $\lfloor blocksize/2 \rfloor$
C_Verify	RC5	any	RC5 wordsize = blocksize/2

12.1612.12 AES

For the Advanced Encryption Standard (AES) see [FIPS PUB 197].

12.16.112.12.1 Definitions

This section defines the key type "CKK_AES" for type CK_KEY_TYPE as used in the CKA KEY TYPE attribute of key objects.

Mechanisms:

```
CKM_AES_KEY_GEN
CKM_AES_ECB
CKM_AES_CBC
CKM_AES_MAC
CKM_AES_MAC_GENERAL
CKM_AES_CBC PAD
```

12.16.212.12.2 AES secret key objects

AES secret key objects (object class **CKO_SECRET_KEY**, key type **CKK_AES**) hold AES keys. The following table defines the AES secret key object attributes, in addition to the common attributes defined for this object class:

Table 9187, AES Secret Key Object Attributes

Attribute	Data type	Meaning
CKA_VALUE ^{1,4,6,7}	Byte array	Key value (16, 24, or 32
		bytes)
CKA_VALUE_LEN ^{2,3,6}	CK_ULONG	Length in bytes of key
		value

Refer to table Table 15 Table 15 for footnotes

The following is a sample template for creating an AES secret key object:

```
CK_OBJECT_CLASS class = CKO_SECRET_KEY;
CK_KEY_TYPE keyType = CKK_AES;
CK_UTF8CHAR label[] = "An AES secret key object";
CK_BYTE value[] = {...};
CK_BBOOL true = TRUE;
CK_ATTRIBUTE template[] = {
    {CKA_CLASS, &class, sizeof(class)},
    {CKA_KEY_TYPE, &keyType, sizeof(keyType)},
    {CKA_TOKEN, &true, sizeof(true)},
    {CKA_LABEL, label, sizeof(true)},
    {CKA_VALUE, value, sizeof(value)}
```

};

CKA_CHECK_VALUE: The value of this attribute is derived from the key object by taking the first three bytes of the ECB encryption of a single block of null (0x00) bytes, using the default cipher associated with the key type of the secret key object.

12.16.312.12.3 AES key generation

The AES key generation mechanism, denoted **CKM_AES_KEY_GEN**, is a key generation mechanism for NIST's Advanced Encryption Standard.

It does not have a parameter.

The mechanism generates AES keys with a particular length in bytes, as specified in the CKA_VALUE_LEN attribute of the template for the key.

The mechanism contributes the CKA_CLASS, CKA_KEY_TYPE, and CKA_VALUE attributes to the new key. Other attributes supported by the AES key type (specifically, the flags indicating which functions the key supports) may be specified in the template for the key, or else are assigned default initial values.

For this mechanism, the *ulMinKeySize* and *ulMaxKeySize* fields of the **CK_MECHANISM_INFO** structure specify the supported range of AES key sizes, in bytes.

12.16.412.12.4 AES-ECB

AES-ECB, denoted **CKM_AES_ECB**, is a mechanism for single- and multiple-part encryption and decryption; key wrapping; and key unwrapping, based on NIST Advanced Encryption Standard and electronic codebook mode.

It does not have a parameter.

This mechanism can wrap and unwrap any secret key. Of course, a particular token may not be able to wrap/unwrap every secret key that it supports. For wrapping, the mechanism encrypts the value of the **CKA_VALUE** attribute of the key that is wrapped, padded on the trailing end with up to block size minus one null bytes so that the resulting length is a multiple of the block size. The output data is the same length as the padded input data. It does not wrap the key type, key length, or any other information about the key; the application must convey these separately.

For unwrapping, the mechanism decrypts the wrapped key, and truncates the result according to the CKA_KEY_TYPE attribute of the template and, if it has one, and the key type supports it, the CKA_VALUE_LEN attribute of the template. The mechanism

contributes the result as the CKA_VALUE attribute of the new key; other attributes required by the key type must be specified in the template.

Constraints on key types and the length of data are summarized in the following table:

Table 9288, AES-ECB: Key And Data Length

Function	Key	Input length	Output length	Comments
	type			
C_Encrypt	AES	multiple of block size	same as input length	no final part
C_Decrypt	AES	multiple of block size	same as input length	no final part
C_WrapKey	AES	any	input length rounded up to multiple of block size	
C_UnwrapKey	AES	multiple of block size	determined by type of key being unwrapped or CKA_VALUE_LEN	

For this mechanism, the *ulMinKeySize* and *ulMaxKeySize* fields of the **CK_MECHANISM_INFO** structure specify the supported range of AES key sizes, in bytes.

12.16.512.12.5 AES-CBC

AES-CBC, denoted **CKM_AES_CBC**, is a mechanism for single- and multiple-part encryption and decryption; key wrapping; and key unwrapping, based on NIST's Advanced Encryption Standard and cipher-block chaining mode.

It has a parameter, a 16-byte initialization vector.

This mechanism can wrap and unwrap any secret key. Of course, a particular token may not be able to wrap/unwrap every secret key that it supports. For wrapping, the mechanism encrypts the value of the **CKA_VALUE** attribute of the key that is wrapped, padded on the trailing end with up to block size minus one null bytes so that the resulting length is a multiple of the block size. The output data is the same length as the padded input data. It does not wrap the key type, key length, or any other information about the key; the application must convey these separately.

For unwrapping, the mechanism decrypts the wrapped key, and truncates the result according to the CKA_KEY_TYPE attribute of the template and, if it has one, and the key type supports it, the CKA_VALUE_LEN attribute of the template. The mechanism contributes the result as the CKA_VALUE attribute of the new key; other attributes required by the key type must be specified in the template.

Constraints on key types and the length of data are summarized in the following table:

Table 9389, AES-CBC: Key And Data Length

Function	Key	Input length	Output length	Comments
	type			
C_Encrypt	AES	multiple of block size	same as input length	no final part
C_Decrypt	AES	multiple of block size	same as input length	no final part
C_WrapKey	AES	any	input length rounded up to multiple of the block size	
C_UnwrapKey	AES	multiple of block size	determined by type of key being unwrapped or CKA_VALUE_LEN	

For this mechanism, the *ulMinKeySize* and *ulMaxKeySize* fields of the **CK_MECHANISM_INFO** structure specify the supported range of AES key sizes, in bytes.

12.16.612.12.6 AES-CBC with PKCS padding

AES-CBC with PKCS padding, denoted **CKM_AES_CBC_PAD**, is a mechanism for single- and multiple-part encryption and decryption; key wrapping; and key unwrapping, based on NIST's Advanced Encryption Standard; cipher-block chaining mode; and the block cipher padding method detailed in PKCS #7.

It has a parameter, a 16-byte initialization vector.

The PKCS padding in this mechanism allows the length of the plaintext value to be recovered from the ciphertext value. Therefore, when unwrapping keys with this mechanism, no value should be specified for the CKA VALUE LEN attribute.

In addition to being able to wrap and unwrap secret keys, this mechanism can wrap and unwrap RSA, Diffie-Hellman, X9.42 Diffie-Hellman, EC (also related to ECDSA) and DSA private keys (see Section 12.612.7 for details). The entries in the table below for data length constraints when wrapping and unwrapping keys do not apply to wrapping and unwrapping private keys.

Function	Key type	Input length	Output length
C_Encrypt	AES	any	input length rounded up to multiple of the block size
C_Decrypt	AES	multiple of block size	between 1 and block size bytes shorter than input length
C_WrapKey	AES	any	input length rounded up to multiple of the block size
C_UnwrapKey	AES	multiple of block size	between 1 and block length bytes shorter than input length

Table 9490, AES-CBC with PKCS Padding: Key And Data Length

For this mechanism, the *ulMinKeySize* and *ulMaxKeySize* fields of the **CK_MECHANISM_INFO** structure specify the supported range of AES key sizes, in bytes.

12.16.712.12.7 General-length AES-MAC

General-length AES-MAC, denoted **CKM_AES_MAC_GENERAL**, is a mechanism for single- and multiple-part signatures and verification, based on NIST Advanced Encryption Standard as defined in FIPS PUB 197 and data authentication as defined in FIPS PUB 113.

It has a parameter, a **CK_MAC_GENERAL_PARAMS** structure, which specifies the output length desired from the mechanism.

The output bytes from this mechanism are taken from the start of the final AES cipher block produced in the MACing process.

Constraints on key types and the length of data are summarized in the following table:

Table <u>95</u>91, General-length AES-MAC: Key And Data Length

Function	Key type	Data length	Signature length
C_Sign	AES	any	0-block size, as specified in
			parameters
C_Verify	AES	any	0-block size, as specified in
			parameters

12.16.812.12.8 AES-MAC

AES-MAC, denoted by **CKM_AES_MAC**, is a special case of the general-length AES-MAC mechanism. AES-MAC always produces and verifies MACs that are half the block size in length.

It does not have a parameter.

Constraints on key types and the length of data are summarized in the following table:

Table 9692, AES-MAC: Key And Data Length

Function	Key type	Data length	Signature length
C_Sign	AES	any	½ block size (8 bytes)
C_Verify	AES	any	½ block size (8 bytes)

12.1712.13 General block cipher

For brevity's sake, the mechanisms for the DES, CAST, CAST3, CAST128 (CAST5), IDEA, and CDMF block ciphers will be described together here. Each of these ciphers has the following mechanisms, which will be described in a templatized form.

12.17.112.13.1 Definitions

This section defines the key types "CKK_DES", "CKK_CAST", "CKK_CAST3", "CKK_CAST5" (deprecated in v2.11), "CKK_CAST128", "CKK_IDEA" and "CKK_CDMF" for type CK_KEY_TYPE as used in the CKA_KEY_TYPE attribute of key objects.

Mechanisms:

```
CKM_DES_KEY_GEN
CKM_DES_ECB
CKM DES CBC
CKM_DES_MAC
CKM_DES_MAC_GENERAL
CKM_DES_CBC_PAD
CKM_CDMF_KEY_GEN
CKM CDMF ECB
CKM CDMF CBC
CKM_CDMF_MAC
CKM CDMF MAC GENERAL
CKM_CDMF_CBC_PAD
CKM_DES_OFB64
CKM DES OFB8
CKM_DES_CFB64
CKM_DES_CFB8
CKM_CAST_KEY_GEN
CKM CAST ECB
CKM_CAST_CBC
CKM CAST MAC
CKM_CAST_MAC_GENERAL
CKM_CAST_CBC_PAD
CKM CAST3 KEY GEN
CKM_CAST3_ECB
CKM_CAST3_CBC
CKM_CAST3_MAC
CKM_CAST3_MAC_GENERAL
CKM_CAST3_CBC_PAD
CKM CAST5 KEY GEN
CKM_CAST128_KEY_GEN
CKM_CAST5_ECB
CKM_CAST128_ECB
CKM_CAST5_CBC
```

```
CKM_CAST128_CBC
CKM_CAST5_MAC
CKM_CAST5_MAC
CKM_CAST5_MAC_GENERAL
CKM_CAST5_MAC_GENERAL
CKM_CAST5_CBC_PAD
CKM_CAST128_CBC_PAD
CKM_IDEA_KEY_GEN
CKM_IDEA_ECB
CKM_IDEA_CBC
CKM_IDEA_MAC
CKM_IDEA_MAC
CKM_IDEA_MAC_GENERAL
CKM_IDEA_CBC_PAD
```

12.17.212.13.2 DES secret key objects

DES secret key objects (object class **CKO_SECRET_KEY**, key type **CKK_DES**) hold single-length DES keys. The following table defines the DES secret key object attributes, in addition to the common attributes defined for this object class:

Table 9793, DES Secret Key Object

Attribute	Data type	Meaning
CKA_VALUE ^{1,4,6,7}	Byte array	Key value (always 8 bytes
		long)

Refer to table Table 15 Table 15 for footnotes

DES keys must always have their parity bits properly set as described in FIPS PUB 46-3. Attempting to create or unwrap a DES key with incorrect parity will return an error.

The following is a sample template for creating a DES secret key object:

```
CK_OBJECT_CLASS class = CKO_SECRET_KEY;
CK_KEY_TYPE keyType = CKK_DES;
CK_UTF8CHAR label[] = "A DES secret key object";
CK_BYTE value[8] = {...};
CK_BBOOL true = TRUE;
CK_ATTRIBUTE template[] = {
    {CKA_CLASS, &class, sizeof(class)},
    {CKA_KEY_TYPE, &keyType, sizeof(keyType)},
    {CKA_TOKEN, &true, sizeof(true)},
    {CKA_LABEL, label, sizeof(label)-1},
    {CKA_ENCRYPT, &true, sizeof(true)},
    {CKA_VALUE, value, sizeof(value)}
};
```

CKA_CHECK_VALUE: The value of this attribute is derived from the key object by taking the first three bytes of the ECB encryption of a single block of null (0x00) bytes, using the default cipher associated with the key type of the secret key object.

12.17.312.13.3 CAST secret key objects

CAST secret key objects (object class **CKO_SECRET_KEY**, key type **CKK_CAST**) hold CAST keys. The following table defines the CAST secret key object attributes, in addition to the common attributes defined for this object class:

Table 9894, CAST Secret Key Object Attributes

Attribute	Data type	Meaning
CKA_VALUE ^{1,4,6,7}	Byte array	Key value (1 to 8 bytes)
CKA_VALUE_LEN ^{2,3,6}	CK_ULONG	Length in bytes of key value

Refer to table <u>Table 15</u> for footnotes

The following is a sample template for creating a CAST secret key object:

```
CK_OBJECT_CLASS class = CKO_SECRET_KEY;
CK_KEY_TYPE keyType = CKK_CAST;
CK_UTF8CHAR label[] = "A CAST secret key object";
CK_BYTE value[] = {...};
CK_BBOOL true = TRUE;
CK_ATTRIBUTE template[] = {
    {CKA_CLASS, &class, sizeof(class)},
    {CKA_KEY_TYPE, &keyType, sizeof(keyType)},
    {CKA_TOKEN, &true, sizeof(true)},
    {CKA_LABEL, label, sizeof(label)-1},
    {CKA_ENCRYPT, &true, sizeof(true)},
    {CKA_VALUE, value, sizeof(value)}
};
```

12.17.412.13.4 CAST3 secret key objects

CAST3 secret key objects (object class **CKO_SECRET_KEY**, key type **CKK_CAST3**) hold CAST3 keys. The following table defines the CAST3 secret key object attributes, in addition to the common attributes defined for this object class:

Table 9995, CAST3 Secret Key Object Attributes

Attribute	Data type	Meaning
CKA_VALUE ^{1,4,6,7}	Byte array	Key value (1 to 8 bytes)
CKA_VALUE_LEN ^{2,3,6}	CK_ULONG	Length in bytes of key value

Refer to table Table 15 Table 15 for footnotes

The following is a sample template for creating a CAST3 secret key object:

```
CK_OBJECT_CLASS class = CKO_SECRET_KEY;
CK_KEY_TYPE keyType = CKK_CAST3;
CK_UTF8CHAR label[] = "A CAST3 secret key object";
CK_BYTE value[] = {...};
CK_BBOOL true = TRUE;
CK_ATTRIBUTE template[] = {
    {CKA_CLASS, &class, sizeof(class)},
    {CKA_KEY_TYPE, &keyType, sizeof(keyType)},
    {CKA_TOKEN, &true, sizeof(true)},
    {CKA_LABEL, label, sizeof(label)-1},
    {CKA_ENCRYPT, &true, sizeof(true)},
    {CKA_VALUE, value, sizeof(value)}
};
```

12.17.512.13.5 CAST128 (CAST5) secret key objects

CAST128 (also known as CAST5) secret key objects (object class CKO_SECRET_KEY, key type CKK_CAST128 or CKK_CAST5) hold CAST128 keys. The following table defines the CAST128 secret key object attributes, in addition to the common attributes defined for this object class:

Table 100%, CAST128 (CAST5) Secret Key Object Attributes

Attribute	Data type	Meaning
CKA_VALUE ^{1,4,6,7}	Byte array	Key value (1 to 16 bytes)
CKA_VALUE_LEN ^{2,3,6}	CK_ULONG	Length in bytes of key value

Refer to table Table 15 Table 15 for footnotes

The following is a sample template for creating a CAST128 (CAST5) secret key object:

```
CK_OBJECT_CLASS class = CKO_SECRET_KEY;
CK_KEY_TYPE keyType = CKK_CAST128;
CK_UTF8CHAR label[] = "A CAST128 secret key object";
CK_BYTE value[] = { . . . };
CK_BBOOL true = TRUE;
CK_ATTRIBUTE template[] = {
    {CKA_CLASS, &class, sizeof(class)},
    {CKA_KEY_TYPE, &keyType, sizeof(keyType)},
    {CKA_TOKEN, &true, sizeof(true)},
    {CKA_LABEL, label, sizeof(label)-1},
    {CKA_ENCRYPT, &true, sizeof(true)},
    {CKA_VALUE, value, sizeof(value)}
};
```

12.17.612.13.6 IDEA secret key objects

IDEA secret key objects (object class **CKO_SECRET_KEY**, key type **CKK_IDEA**) hold IDEA keys. The following table defines the IDEA secret key object attributes, in addition to the common attributes defined for this object class:

Table 10197, IDEA Secret Key Object

Attribute	Data type	Meaning
CKA_VALUE ^{1,4,6,7}	Byte array	Key value (always 16 bytes
		long)

Refer to table Table 15 Table 15 for footnotes

The following is a sample template for creating an IDEA secret key object:

```
CK_OBJECT_CLASS class = CKO_SECRET_KEY;
CK_KEY_TYPE keyType = CKK_IDEA;
CK_UTF8CHAR label[] = "An IDEA secret key object";
CK_BYTE value[16] = { ... };
CK_BBOOL true = TRUE;
CK_ATTRIBUTE template[] = {
    {CKA_CLASS, &class, sizeof(class)},
    {CKA_KEY_TYPE, &keyType, sizeof(keyType)},
    {CKA_TOKEN, &true, sizeof(true)},
    {CKA_LABEL, label, sizeof(label)-1},
    {CKA_ENCRYPT, &true, sizeof(true)},
    {CKA_VALUE, value, sizeof(value)}
};
```

12.17.712.13.7 CDMF secret key objects

CDMF secret key objects (object class **CKO_SECRET_KEY**, key type **CKK_CDMF**) hold single-length CDMF keys. The following table defines the CDMF secret key object attributes, in addition to the common attributes defined for this object class:

Table <u>102</u>98, CDMF Secret Key Object

Attribute	Data type	Meaning
CKA_VALUE ^{1,4,6,7}	Byte array	Key value (always 8 bytes
		long)

Refer to table Table 15 Table 15 for footnotes

CDMF keys must always have their parity bits properly set in exactly the same fashion described for DES keys in FIPS PUB 46-3. Attempting to create or unwrap a CDMF key with incorrect parity will return an error.

The following is a sample template for creating a CDMF secret key object:

```
CK_OBJECT_CLASS class = CKO_SECRET_KEY;
CK_KEY_TYPE keyType = CKK_CDMF;
CK_UTF8CHAR label[] = "A CDMF secret key object";
CK_BYTE value[8] = {...};
CK_BBOOL true = TRUE;
CK_ATTRIBUTE template[] = {
    {CKA_CLASS, &class, sizeof(class)},
    {CKA_KEY_TYPE, &keyType, sizeof(keyType)},
    {CKA_TOKEN, &true, sizeof(true)},
    {CKA_LABEL, label, sizeof(label)-1},
    {CKA_ENCRYPT, &true, sizeof(true)},
    {CKA_VALUE, value, sizeof(value)}
};
```

12.17.812.13.8 General block cipher mechanism parameters

♦ CK MAC GENERAL PARAMS; CK MAC GENERAL PARAMS PTR

CK_MAC_GENERAL_PARAMS provides the parameters to the general-length MACing mechanisms of the DES, DES3 (triple-DES), CAST, CAST3, CAST128 (CAST5), IDEA, CDMF and AES ciphers. It also provides the parameters to the general-length HMACing mechanisms (i.e. MD2, MD5, SHA-1, SHA-256, SHA-384, SHA-512, RIPEMD-128 and RIPEMD-160) and the two SSL 3.0 MACing mechanisms (i.e. MD5 and SHA-1). It holds the length of the MAC that these mechanisms will produce. It is defined as follows:

```
typedef CK_ULONG CK_MAC_GENERAL_PARAMS;
```

CK_MAC_GENERAL_PARAMS_PTR is a pointer to a CK MAC GENERAL PARAMS.

12.17.912.13.9 General block cipher key generation

Cipher <NAME> has a key generation mechanism, "<NAME> key generation", denoted CKM_<NAME>_KEY_GEN.

This mechanism does not have a parameter.

The mechanism contributes the CKA_CLASS, CKA_KEY_TYPE, and CKA_VALUE attributes to the new key. Other attributes supported by the key type (specifically, the flags indicating which functions the key supports) may be specified in the template for the key, or else are assigned default initial values.

When DES keys or CDMF keys are generated, their parity bits are set properly, as specified in FIPS PUB 46-3. Similarly, when a triple-DES key is generated, each of the DES keys comprising it has its parity bits set properly.

When DES or CDMF keys are generated, it is token-dependent whether or not it is possible for "weak" or "semi-weak" keys to be generated. Similarly, when triple-DES keys are generated, it is token dependent whether or not it is possible for any of the component DES keys to be "weak" or "semi-weak" keys.

When CAST, CAST3, or CAST128 (CAST5) keys are generated, the template for the secret key must specify a **CKA VALUE LEN** attribute.

For this mechanism, the *ulMinKeySize* and *ulMaxKeySize* fields of the **CK_MECHANISM_INFO** structure may or may not be used. The CAST, CAST3, and CAST128 (CAST5) ciphers have variable key sizes, and so for the key generation mechanisms for these ciphers, the *ulMinKeySize* and *ulMaxKeySize* fields of the **CK_MECHANISM_INFO** structure specify the supported range of key sizes, in bytes. For the DES, DES3 (triple-DES), IDEA, and CDMF ciphers, these fields are not used.

12.17.1012.13.10 General block cipher ECB

Cipher <NAME> has an electronic codebook mechanism, "<NAME>-ECB", denoted **CKM_<NAME>_ECB**. It is a mechanism for single- and multiple-part encryption and decryption; key wrapping; and key unwrapping with <NAME>.

It does not have a parameter.

This mechanism can wrap and unwrap any secret key. Of course, a particular token may not be able to wrap/unwrap every secret key that it supports. For wrapping, the mechanism encrypts the value of the **CKA_VALUE** attribute of the key that is wrapped, padded on the trailing end with null bytes so that the resulting length is a multiple of <NAME>'s blocksize. The output data is the same length as the padded input data. It does not wrap the key type, key length or any other information about the key; the application must convey these separately.

<u>129. MECHANISMS</u> 301

For unwrapping, the mechanism decrypts the wrapped key, and truncates the result according to the CKA_KEY_TYPE attribute of the template and, if it has one, and the key type supports it, the CKA_VALUE_LEN attribute of the template. The mechanism contributes the result as the CKA_VALUE attribute of the new key; other attributes required by the key type must be specified in the template.

Constraints on key types and the length of data are summarized in the following table:

Table 10399,	General 1	Block Ci	pher ECB:	Kev And	d Data Length
, ,				- •/	

Function	Key type	Input	Output length	Comments
		length		
C_Encrypt	<name></name>	multiple of	same as input length	no final
		blocksize		part
C_Decrypt	<name></name>	multiple of	same as input length	no final
		blocksize		part
C_WrapKey	<name></name>	any	input length rounded up to	
			multiple of blocksize	
C_UnwrapKey	<name></name>	any	determined by type of key	
			being unwrapped or	
			CKA_VALUE_LEN	

For this mechanism, the *ulMinKeySize* and *ulMaxKeySize* fields of the **CK_MECHANISM_INFO** structure may or may not be used. The CAST, CAST3, and CAST128 (CAST5) ciphers have variable key sizes, and so for these ciphers, the *ulMinKeySize* and *ulMaxKeySize* fields of the **CK_MECHANISM_INFO** structure specify the supported range of key sizes, in bytes. For the DES, DES3 (triple-DES), IDEA, and CDMF ciphers, these fields are not used.

12.17.1112.13.11 General block cipher CBC

Cipher <NAME> has a cipher-block chaining mode, "<NAME>-CBC", denoted CKM_<NAME>_CBC. It is a mechanism for single- and multiple-part encryption and decryption; key wrapping; and key unwrapping with <NAME>.

It has a parameter, an initialization vector for cipher block chaining mode. The initialization vector has the same length as <NAME>'s blocksize.

Function	Key type	Input length	Output length	Comments
C_Encrypt	<name></name>	multiple of blocksize	same as input length	no final part
C_Decrypt	<name></name>	multiple of blocksize	same as input length	no final part
C_WrapKey	<name></name>	any	input length rounded up to multiple of blocksize	
C_UnwrapKey	<name></name>	any	determined by type of key being unwrapped or CKA_VALUE_LEN	

Table 104100, General Block Cipher CBC: Key And Data Length

For this mechanism, the *ulMinKeySize* and *ulMaxKeySize* fields of the **CK_MECHANISM_INFO** structure may or may not be used. The CAST, CAST3, and CAST128 (CAST5) ciphers have variable key sizes, and so for these ciphers, the *ulMinKeySize* and *ulMaxKeySize* fields of the **CK_MECHANISM_INFO** structure specify the supported range of key sizes, in bytes. For the DES, DES3 (triple-DES), IDEA, and CDMF ciphers, these fields are not used.

12.17.1212.13.12 General block cipher CBC with PKCS padding

Cipher <NAME> has a cipher-block chaining mode with PKCS padding, "<NAME>-CBC with PKCS padding", denoted **CKM_<NAME>_CBC_PAD**. It is a mechanism for single- and multiple-part encryption and decryption; key wrapping; and key unwrapping with <NAME>. All ciphertext is padded with PKCS padding.

It has a parameter, an initialization vector for cipher block chaining mode. The initialization vector has the same length as <NAME>'s blocksize.

The PKCS padding in this mechanism allows the length of the plaintext value to be recovered from the ciphertext value. Therefore, when unwrapping keys with this mechanism, no value should be specified for the CKA_VALUE_LEN attribute.

In addition to being able to wrap and unwrap secret keys, this mechanism can wrap and unwrap RSA, Diffie-Hellman, X9.42 Diffie-Hellman, EC (also related to ECDSA) and DSA private keys (see Section 12.612.7 for details). The entries in the table below for data length constraints when wrapping and unwrapping keys do not apply to wrapping and unwrapping private keys.

Table 105101, General Block Cipher CBC with PKCS Padding: Key And Data Length

Function	Key type	Input length	Output length
C_Encrypt	<name></name>	any	input length rounded up to multiple of blocksize
C_Decrypt	<name></name>	multiple of blocksize	between 1 and blocksize bytes shorter than input length
C_WrapKey	<name></name>	any	input length rounded up to multiple of blocksize
C_UnwrapKey	<name></name>	multiple of blocksize	between 1 and blocksize bytes shorter than input length

For this mechanism, the *ulMinKeySize* and *ulMaxKeySize* fields of the **CK_MECHANISM_INFO** structure may or may not be used. The CAST, CAST3, and CAST128 (CAST5) ciphers have variable key sizes, and so for these ciphers, the *ulMinKeySize* and *ulMaxKeySize* fields of the **CK_MECHANISM_INFO** structure specify the supported range of key sizes, in bytes. For the DES, DES3 (triple-DES), IDEA, and CDMF ciphers, these fields are not used.

12.17.1312.13.13 General-length general block cipher MAC

Cipher <NAME> has a general-length MACing mode, "General-length <NAME>-MAC", denoted **CKM_<NAME>_MAC_GENERAL**. It is a mechanism for single- and multiple-part signatures and verification, based on the <NAME> encryption algorithm and data authentication as defined in FIPS PUB 113.

It has a parameter, a **CK_MAC_GENERAL_PARAMS**, which specifies the size of the output.

The output bytes from this mechanism are taken from the start of the final cipher block produced in the MACing process.

 Function
 Key type
 Data length
 Signature length

 C_Sign
 <NAME>
 any
 0-blocksize, depending on parameters

 C_Verify
 <NAME>
 any
 0-blocksize, depending on parameters

Table 106102, General-length General Block Cipher MAC: Key And Data Length

For this mechanism, the *ulMinKeySize* and *ulMaxKeySize* fields of the **CK_MECHANISM_INFO** structure may or may not be used. The CAST, CAST3, and CAST128 (CAST5) ciphers have variable key sizes, and so for these ciphers, the *ulMinKeySize* and *ulMaxKeySize* fields of the **CK_MECHANISM_INFO** structure specify the supported range of key sizes, in bytes. For the DES, DES3 (triple-DES), IDEA, and CDMF ciphers, these fields are not used.

12.17.1412.13.14 General block cipher MAC

Cipher <NAME> has a MACing mechanism, "<NAME>-MAC", denoted CKM_<NAME>_MAC. This mechanism is a special case of the CKM_<NAME>_MAC_GENERAL mechanism described above. It always produces an output of size half as large as <NAME>'s blocksize.

This mechanism has no parameters.

Constraints on key types and the length of data are summarized in the following table:

Table 107103, General Block Cipher MAC: Key And Data Length

Function	Key type	Data length	Signature length
C_Sign	<name></name>	any	blocksize/2
C_Verify	<name></name>	any	_blocksize/2_

For this mechanism, the *ulMinKeySize* and *ulMaxKeySize* fields of the **CK_MECHANISM_INFO** structure may or may not be used. The CAST, CAST3, and CAST128 (CAST5) ciphers have variable key sizes, and so for these ciphers, the *ulMinKeySize* and *ulMaxKeySize* fields of the **CK_MECHANISM_INFO** structure specify the supported range of key sizes, in bytes. For the DES, DES3 (triple-DES), IDEA, and CDMF ciphers, these fields are not used.

12.1812.14 Key derivation by data encryption – DES & AES

These mechanisms allow derivation of keys using the result of an encryption operation as the key value. They are for use with the C_DeriveKey function.

12.18.112.14.1 Definitions

Mechanisms:

```
CKM DES ECB ENCRYPT DATA
CKM_DES_CBC_ENCRYPT_DATA
CKM_DES3_ECB_ENCRYPT_DATA
CKM_DES3_CBC_ENCRYPT_DATA
CKM AES ECB ENCRYPT DATA
CKM_AES_CBC_ENCRYPT_DATA
typedef struct CK_DES_CBC_ENCRYPT_DATA_PARAMS {
  CK BYTE
               iv[8];
  CK_BYTE_PTR pData;
  CK ULONG
               length;
} CK_DES_CBC_ENCRYPT_DATA_PARAMS;
typedef CK_DES_CBC_ENCRYPT_DATA_PARAMS CK_PTR
        CK DES CBC ENCRYPT DATA PARAMS PTR;
typedef struct CK_AES_CBC_ENCRYPT_DATA_PARAMS {
  CK BYTE
               iv[16];
  CK_BYTE_PTR pData;
  CK ULONG
               length;
} CK AES CBC ENCRYPT DATA PARAMS;
typedef CK_DES_CBC_ENCRYPT_DATA_PARAMS CK_PTR
CK_DES_CBC_ENCRYPT_DATA_PARAMS_PTR;
```

12.18.212.14.2 Mechanism Parameters

Uses CK_KEY_DERIVATION_STRING_DATA as defined in section 12.34.212.35.212.1.1

Table 108104, Mechanism Parameters

CKM_DES_ECB_ENCRYPT_DATA	Uses
CKM_DES3_ECB_ENCRYPT_DATA	CK_KEY_DERIVATION_STRING_DATA
	structure. Parameter is the data to be encrypted
	and must be a multiple of 8 bytes long.
CKM_AES_ECB_ENCRYPT_DATA	Uses
	CK_KEY_DERIVATION_STRING_DATA
	structure. Parameter is the data to be encrypted
	and must be a multiple of 16 long.

CKM_DES_CBC_ENCRYPT_DATA	Uses
CKM DES3 CBC ENCRYPT DATA	CK_DES_CBC_ENCRYPT_DATA_PARAMS.
	Parameter is an 8 byte IV value followed by the
	data. The data value part must be a multiple of 8
	bytes long.
CKM_AES_CBC_ENCRYPT_DATA	Uses
	CK_AES_CBC_ENCRYPT_DATA_PARAMS.
	Parameter is an 16 byte IV value followed by
	the data. The data value part
	must be a multiple of 16 bytes long.

12.18.312.14.3 Mechanism Description

The mechanisms will function by performing the encryption over the data provided using the base key. The resulting cipher text shall be used to create the key value of the resulting key. If not all the cipher text is used then the part discarded will be from the trailing end (least significant bytes) of the cipher text data. The derived key shall be defined by the attribute template supplied but constrained by the length of cipher text available for the key value and other normal PKCS11 derivation constraints.

Attribute template handling, attribute defaulting and key value preparation will operate as per the SHA-1 Key Derivation mechanism in section 12.21.512.22.5.

If the data is too short to make the requested key then the mechanism returns CKR_DATA_LENGTH_INVALID.

12.1912.15 Double and Triple-length DES

12.19.112.15.1 Definitions

This section defines the key type "CKK_DES2" and "CKK_DES3" for type CK_KEY_TYPE as used in the CKA_KEY_TYPE attribute of key objects.

Mechanisms:

```
CKM_DES2_KEY_GEN
CKM_DES3_KEY_GEN
CKM_DES3_ECB
CKM_DES3_CBC
CKM_DES3_MAC
CKM_DES3_MAC_GENERAL
CKM_DES3_CBC_PAD
```

12.19.212.15.2 DES2 secret key objects

DES2 secret key objects (object class **CKO_SECRET_KEY**, key type **CKK_DES2**) hold double-length DES keys. The following table defines the DES2 secret key object attributes, in addition to the common attributes defined for this object class:

Table <u>109</u>105, DES2 Secret Key Object Attributes

Attribute	Data type	Meaning
CKA_VALUE ^{1,4,6,7}	Byte array	Key value (always 16 bytes
		long)

⁻Refer to table Table 15Table 15 for footnotes

DES2 keys must always have their parity bits properly set as described in FIPS PUB 46-3 (*i.e.*, each of the DES keys comprising a DES2 key must have its parity bits properly set). Attempting to create or unwrap a DES2 key with incorrect parity will return an error.

The following is a sample template for creating a double-length DES secret key object:

```
CK_OBJECT_CLASS class = CKO_SECRET_KEY;
CK_KEY_TYPE keyType = CKK_DES2;
CK_UTF8CHAR label[] = "A DES2 secret key object";
CK_BYTE value[16] = {...};
CK_BBOOL true = TRUE;
CK_ATTRIBUTE template[] = {
    {CKA_CLASS, &class, sizeof(class)},
    {CKA_KEY_TYPE, &keyType, sizeof(keyType)},
    {CKA_TOKEN, &true, sizeof(true)},
    {CKA_LABEL, label, sizeof(true)},
    {CKA_ENCRYPT, &true, sizeof(true)},
```

```
{CKA_VALUE, value, sizeof(value)}
};
```

CKA_CHECK_VALUE: The value of this attribute is derived from the key object by taking the first three bytes of the ECB encryption of a single block of null (0x00) bytes, using the default cipher associated with the key type of the secret key object.

12.19.312.15.3 DES3 secret key objects

DES3 secret key objects (object class **CKO_SECRET_KEY**, key type **CKK_DES3**) hold triple-length DES keys. The following table defines the DES3 secret key object attributes, in addition to the common attributes defined for this object class:

Table 110106, DES3 Secret Key Object Attributes

Attribute	Data type	Meaning
CKA_VALUE ^{1,4,6,7}	Byte array	Key value (always 24 bytes long)

Refer to table Table 15 Table 15 for footnotes

DES3 keys must always have their parity bits properly set as described in FIPS PUB 46-3 (*i.e.*, each of the DES keys comprising a DES3 key must have its parity bits properly set). Attempting to create or unwrap a DES3 key with incorrect parity will return an error.

The following is a sample template for creating a triple-length DES secret key object:

```
CK_OBJECT_CLASS class = CKO_SECRET_KEY;
CK_KEY_TYPE keyType = CKK_DES3;
CK_UTF8CHAR label[] = "A DES3 secret key object";
CK_BYTE value[24] = {...};
CK_BBOOL true = TRUE;
CK_ATTRIBUTE template[] = {
    {CKA_CLASS, &class, sizeof(class)},
    {CKA_KEY_TYPE, &keyType, sizeof(keyType)},
    {CKA_TOKEN, &true, sizeof(true)},
    {CKA_LABEL, label, sizeof(true)},
    {CKA_ENCRYPT, &true, sizeof(true)},
    {CKA_VALUE, value, sizeof(value)}
};
```

CKA_CHECK_VALUE: The value of this attribute is derived from the key object by taking the first three bytes of the ECB encryption of a single block of null (0x00) bytes, using the default cipher associated with the key type of the secret key object.

12.19.412.15.4 Double-length DES key generation

The double-length DES key generation mechanism, denoted **CKM_DES2_KEY_GEN**, is a key generation mechanism for double-length DES keys. The DES keys making up a double-length DES key both have their parity bits set properly, as specified in FIPS PUB 46-3.

It does not have a parameter.

The mechanism contributes the CKA_CLASS, CKA_KEY_TYPE, and CKA_VALUE attributes to the new key. Other attributes supported by the double-length DES key type (specifically, the flags indicating which functions the key supports) may be specified in the template for the key, or else are assigned default initial values.

Double-length DES keys can be used with all the same mechanisms as triple-DES keys: CKM_DES3_ECB, CKM_DES3_CBC, CKM_DES3_CBC_PAD, CKM_DES3_MAC_GENERAL, and CKM_DES3_MAC (these mechanisms are described in templatized form in Section 12.1312.14. Triple-DES encryption with a double-length DES key is equivalent to encryption with a triple-length DES key with K1=K3 as specified in FIPS PUB 46-3.

When double-length DES keys are generated, it is token-dependent whether or not it is possible for either of the component DES keys to be "weak" or "semi-weak" keys.

12.19.512.15.5 Triple-length DES Order of Operations

Triple-length DES encryptions are carried out as specified in FIPS PUB 46-3: encrypt, decrypt, encrypt, Decryptions are carried out with the opposite three steps: decrypt, encrypt, decrypt. The mathematical representations of the encrypt and decrypt operations are as follows:

DES3-E(
$$\{K1,K2,K3\}, P$$
) = E($K3, D(K2, E(K1, P))$)
DES3-D($\{K1,K2,K3\}, C$) = D($K1, E(K2, D(K3, P))$)

12.19.612.15.6 Triple-length DES in CBC Mode

Triple-length DES operations in CBC mode, with double or triple-length keys, are performed using outer CBC as defined in X9.52. X9.52 describes this mode as TCBC. The mathematical representations of the CBC encrypt and decrypt operations are as follows:

DES3-CBC-E(
$$\{K1,K2,K3\}, P$$
) = E($K3, D(K2, E(K1, P + I))$)
DES3-CBC-D($\{K1,K2,K3\}, C$) = D($K1, E(K2, D(K3, P))$) + I

The value I is either an 8-byte initialization vector or the previous block of cipher text that is added to the current input block. The addition operation is used is addition modulo-2 (XOR).

<u>12.19.712.15.7</u> DES and Triple length DES in OFB Mode

Cipher DES has a output feedback mode, DES-OFB, denoted **CKM_DES_OFB8** and **CKM_DES_OFB64**. It is a mechanism for single and multiple-part encryption and decryption with DES.

It has a parameter, an initialization vector for this mode. The initialization vector has the same length as the blocksize.

Constraints on key types and the length of data are summarized in the following table:

Table 111107, OFB: Key And Data Length

Function	Key type	Input length	Output length	Comments
C_Encrypt	CKK_DES, CKK_DES2, CKK_DES3	any	same as input length	no final part
C_Decrypt	CKK_DES, CKK_DES2, CKK_DES3	any	same as input length	no final part

For this mechanism the **CK_MECHANISM_INFO** structure is as specified for CBC mode.

12.19.812.15.8 DES and Triple length DES in CFB Mode

Cipher DES has a cipher feedback mode, DES-CFB, denoted **CKM_DES_CFB8** and **CKM_DES_CFB64**. It is a mechanism for single and multiple-part encryption and decryption with DES.

It has a parameter, an initialization vector for this mode. The initialization vector has the same length as the blocksize.

Table 112108, CFB: Key And Data Length

Function	Key type	Input length	Output length	Comments
C_Encrypt	CKK_DES, CKK_DES2, CKK_DES3	any	same as input length	no final part
C_Decrypt	CKK_DES, CKK_DES2, CKK_DES3	any	same as input length	no final part

For this mechanism the **CK_MECHANISM_INFO** structure is as specified for CBC mode.

12.2012.16 SKIPJACK

12.20.112.16.1 Definitions

This section defines the key type "CKK_SKIPJACK" for type CK_KEY_TYPE as used in the CKA_KEY_TYPE attribute of key objects.

Mechanisms:

```
CKM_SKIPJACK_KEY_GEN
CKM_SKIPJACK_ECB64
CKM_SKIPJACK_CBC64
CKM_SKIPJACK_OFB64
CKM_SKIPJACK_CFB64
CKM_SKIPJACK_CFB32
CKM_SKIPJACK_CFB16
CKM_SKIPJACK_CFB16
CKM_SKIPJACK_CFB8
CKM_SKIPJACK_PB8
CKM_SKIPJACK_WRAP
CKM_SKIPJACK_PRIVATE_WRAP
CKM_SKIPJACK_RELAYX
```

12.20.212.16.2 SKIPJACK secret key objects

SKIPJACK secret key objects (object class CKO_SECRET_KEY, key type CKK_SKIPJACK) holds a single-length MEK or a TEK. The following table defines the SKIPJACK secret key object attributes, in addition to the common attributes defined for this object class:

Table 113109, SKIPJACK Secret Key Object

Attribute	Data type	Meaning
CKA_VALUE ^{1,4,6,7}	Byte array	Key value (always 12 bytes
		long)

Refer to table Table 15 Table 15 for footnotes

SKIPJACK keys have 16 checksum bits, and these bits must be properly set. Attempting to create or unwrap a SKIPJACK key with incorrect checksum bits will return an error.

It is not clear that any tokens exist (or will ever exist) which permit an application to create a SKIPJACK key with a specified value. Nonetheless, we provide templates for doing so.

The following is a sample template for creating a SKIPJACK MEK secret key object:

```
CK_OBJECT_CLASS class = CKO_SECRET_KEY;
CK_KEY_TYPE keyType = CKK_SKIPJACK;
CK_UTF8CHAR label[] = "A SKIPJACK MEK secret key object";
```

```
CK_BYTE value[12] = {...};
CK_BBOOL true = TRUE;
CK_ATTRIBUTE template[] = {
    {CKA_CLASS, &class, sizeof(class)},
    {CKA_KEY_TYPE, &keyType, sizeof(keyType)},
    {CKA_TOKEN, &true, sizeof(true)},
    {CKA_LABEL, label, sizeof(label)-1},
    {CKA_ENCRYPT, &true, sizeof(true)},
    {CKA_VALUE, value, sizeof(value)}
};
```

The following is a sample template for creating a SKIPJACK TEK secret key object:

```
CK_OBJECT_CLASS class = CKO_SECRET_KEY;
CK_KEY_TYPE keyType = CKK_SKIPJACK;
CK_UTF8CHAR label[] = "A SKIPJACK TEK secret key object";
CK_BYTE value[12] = {...};
CK_BBOOL true = TRUE;
CK_ATTRIBUTE template[] = {
    {CKA_CLASS, &class, sizeof(class)},
    {CKA_KEY_TYPE, &keyType, sizeof(keyType)},
    {CKA_TOKEN, &true, sizeof(true)},
    {CKA_LABEL, label, sizeof(label)-1},
    {CKA_ENCRYPT, &true, sizeof(true)},
    {CKA_WRAP, &true, sizeof(true)},
    {CKA_VALUE, value, sizeof(value)}
};
```

12.20.312.16.3 SKIPJACK Mechanism parameters

◆ CK_SKIPJACK_PRIVATE_WRAP_PARAMS; CK_SKIPJACK_PRIVATE_WRAP_PARAMS_PTR

CK_SKIPJACK_PRIVATE_WRAP_PARAMS is a structure that provides the parameters to the **CKM_SKIPJACK_PRIVATE_WRAP** mechanism. It is defined as follows:

```
typedef struct CK_SKIPJACK_PRIVATE_WRAP_PARAMS {
   CK_ULONG ulPasswordLen;
   CK_BYTE_PTR pPassword;
   CK_ULONG ulPublicDataLen;
   CK_BYTE_PTR pPublicData;
   CK_ULONG ulPandGLen;
   CK_ULONG ulQLen;
   CK_ULONG ulQLen;
   CK_BYTE_PTR pRandomA;
   CK_BYTE_PTR pRandomA;
   CK_BYTE_PTR pPrimeP;
   CK_BYTE_PTR pBaseG;
   CK_BYTE_PTR pSubprimeQ;
} CK_SKIPJACK_PRIVATE_WRAP_PARAMS;
```

The fields of the structure have the following meanings:

```
ulPasswordLen
                    length of the password
     pPassword
                    pointer to the buffer which contains the user-supplied
                    password
ulPublicDataLen
                    other party's key exchange public key size
                    pointer to other party's key exchange public key value
   pPublicData
   ulPandGLen
                    length of prime and base values
         ulOLen
                    length of subprime value
  ulRandomLen
                    size of random Ra, in bytes
     pRandomA
                    pointer to Ra data
       pPrimeP
                    pointer to Prime, p, value
        pBaseG
                    pointer to Base, g, value
   pSubprimeQ
                    pointer to Subprime, q, value
```

CK_SKIPJACK_PRIVATE_WRAP_PARAMS_PTR is a pointer to a CK PRIVATE WRAP PARAMS.

♦ CK_SKIPJACK_RELAYX_PARAMS;
CK_SKIPJACK_RELAYX_PARAMS_PTR

CK_SKIPJACK_RELAYX_PARAMS is a structure that provides the parameters to the **CKM_SKIPJACK_RELAYX** mechanism. It is defined as follows:

```
typedef struct CK_SKIPJACK_RELAYX_PARAMS {
  CK_ULONG ulOldWrappedXLen;
 CK_BYTE_PTR pOldWrappedX;
  CK ULONG ulOldPasswordLen;
  CK_BYTE_PTR pOldPassword;
  CK_ULONG ulOldPublicDataLen;
 CK BYTE PTR pOldPublicData;
  CK_ULONG ulOldRandomLen;
  CK BYTE PTR pOldRandomA;
  CK_ULONG ulNewPasswordLen;
  CK_BYTE_PTR pNewPassword;
 CK ULONG ulNewPublicDataLen;
 CK BYTE PTR pNewPublicData;
  CK_ULONG ulNewRandomLen;
  CK_BYTE_PTR pNewRandomA;
} CK_SKIPJACK_RELAYX_PARAMS;
```

The fields of the structure have the following meanings:

```
ulOldWrappedXLen
                       length of old wrapped key in bytes
    pOldWrappedX
                       pointer to old wrapper key
 ulOldPasswordLen
                       length of the old password
     pOldPassword
                       pointer to the buffer which contains the old user-
                       supplied password
                       old key exchange public key size
ulOldPublicDataLen
   pOldPublicData
                       pointer to old key exchange public key value
   ulOldRandomLen
                       size of old random Ra in bytes
     pOldRandomA
                       pointer to old Ra data
ulNewPasswordLen
                       length of the new password
```

pNewPassword pointer to the buffer which contains the new user-

supplied password

ulNewPublicDataLen new key exchange public key size

pNewPublicData pointer to new key exchange public key value

ulNewRandomLen size of new random Ra in bytes

pNewRandomA pointer to new Ra data

CK_SKIPJACK_RELAYX_PARAMS_PTR is a pointer to a CK_SKIPJACK_RELAYX_PARAMS.

12.20.412.16.4 SKIPJACK key generation

The SKIPJACK key generation mechanism, denoted **CKM_SKIPJACK_KEY_GEN**, is a key generation mechanism for SKIPJACK. The output of this mechanism is called a Message Encryption Key (MEK).

It does not have a parameter.

The mechanism contributes the CKA_CLASS, CKA_KEY_TYPE, and CKA_VALUE attributes to the new key.

12.20.512.16.5 SKIPJACK-ECB64

SKIPJACK-ECB64, denoted **CKM_SKIPJACK_ECB64**, is a mechanism for singleand multiple-part encryption and decryption with SKIPJACK in 64-bit electronic codebook mode as defined in FIPS PUB 185.

It has a parameter, a 24-byte initialization vector. During an encryption operation, this IV is set to some value generated by the token—in other words, the application cannot specify a particular IV when encrypting. It can, of course, specify a particular IV when decrypting.

Table 114110, SKIPJACK-ECB64: Data and Length

Function	Key type	Input length	Output length	Comments
C_Encrypt	SKIPJACK	multiple of 8	same as input length	no final part
C_Decrypt	SKIPJACK	multiple of 8	same as input length	no final part

12.20.612.16.6 SKIPJACK-CBC64

SKIPJACK-CBC64, denoted **CKM_SKIPJACK_CBC64**, is a mechanism for single-and multiple-part encryption and decryption with SKIPJACK in 64-bit cipher-block chaining mode as defined in FIPS PUB 185.

It has a parameter, a 24-byte initialization vector. During an encryption operation, this IV is set to some value generated by the token—in other words, the application cannot specify a particular IV when encrypting. It can, of course, specify a particular IV when decrypting.

Constraints on key types and the length of data are summarized in the following table:

Table 115111, SKIPJACK-CBC64: Data and Length

Function	Key type	Input length	Output length	Comments
C_Encrypt	SKIPJACK	multiple of 8	same as input length	no final part
C_Decrypt	SKIPJACK	multiple of 8	same as input length	no final part

12.20.712.16.7 SKIPJACK-OFB64

SKIPJACK-OFB64, denoted **CKM_SKIPJACK_OFB64**, is a mechanism for single-and multiple-part encryption and decryption with SKIPJACK in 64-bit output feedback mode as defined in FIPS PUB 185.

It has a parameter, a 24-byte initialization vector. During an encryption operation, this IV is set to some value generated by the token—in other words, the application cannot specify a particular IV when encrypting. It can, of course, specify a particular IV when decrypting.

Table 116112, SKIPJACK-OFB64: Data and Length

Function	Key type	Input length	Output length	Comments
C_Encrypt	SKIPJACK	multiple of 8	same as input length	no final part
C_Decrypt	SKIPJACK	multiple of 8	same as input length	no final part

12.20.812.16.8 SKIPJACK-CFB64

SKIPJACK-CFB64, denoted **CKM_SKIPJACK_CFB64**, is a mechanism for singleand multiple-part encryption and decryption with SKIPJACK in 64-bit cipher feedback mode as defined in FIPS PUB 185.

It has a parameter, a 24-byte initialization vector. During an encryption operation, this IV is set to some value generated by the token—in other words, the application cannot specify a particular IV when encrypting. It can, of course, specify a particular IV when decrypting.

Constraints on key types and the length of data are summarized in the following table:

Table 117413, SKIPJACK-CFB64: Data and Length

Function	Key type	Input length	Output length	Comments
C_Encrypt	SKIPJACK	multiple of 8	same as input length	no final part
C_Decrypt	SKIPJACK	multiple of 8	same as input length	no final part

12.20.912.16.9 SKIPJACK-CFB32

SKIPJACK-CFB32, denoted **CKM_SKIPJACK_CFB32**, is a mechanism for single-and multiple-part encryption and decryption with SKIPJACK in 32-bit cipher feedback mode as defined in FIPS PUB 185.

It has a parameter, a 24-byte initialization vector. During an encryption operation, this IV is set to some value generated by the token—in other words, the application cannot specify a particular IV when encrypting. It can, of course, specify a particular IV when decrypting.

<u>129. MECHANISMS</u> 319

Table 118114, SKIPJACK-CFB32: Data and Length

Function	Key type	Input length	Output length	Comments
C_Encrypt	SKIPJACK	multiple of 4	same as input length	no final part
C_Decrypt	SKIPJACK	multiple of 4	same as input length	no final part

12.20.1012.16.10 SKIPJACK-CFB16

SKIPJACK-CFB16, denoted **CKM_SKIPJACK_CFB16**, is a mechanism for single-and multiple-part encryption and decryption with SKIPJACK in 16-bit cipher feedback mode as defined in FIPS PUB 185.

It has a parameter, a 24-byte initialization vector. During an encryption operation, this IV is set to some value generated by the token—in other words, the application cannot specify a particular IV when encrypting. It can, of course, specify a particular IV when decrypting.

Constraints on key types and the length of data are summarized in the following table:

Table 119115, SKIPJACK-CFB16: Data and Length

Function	Key type	Input length	Output length	Comments
C_Encrypt	SKIPJACK	multiple of 4	same as input length	no final part
C_Decrypt	SKIPJACK	multiple of 4	same as input length	no final part

12.20.1112.16.11 SKIPJACK-CFB8

SKIPJACK-CFB8, denoted **CKM_SKIPJACK_CFB8**, is a mechanism for single- and multiple-part encryption and decryption with SKIPJACK in 8-bit cipher feedback mode as defined in FIPS PUB 185.

It has a parameter, a 24-byte initialization vector. During an encryption operation, this IV is set to some value generated by the token—in other words, the application cannot specify a particular IV when encrypting. It can, of course, specify a particular IV when decrypting.

Table 120116, SKIPJACK-CFB8: Data and Length

Function	Key type	Input length	Output length	Comments
C_Encrypt	SKIPJACK	multiple of 4	same as input length	no final part
C_Decrypt	SKIPJACK	multiple of 4	same as input length	no final part

12.20.1212.16.12 SKIPJACK-WRAP

The SKIPJACK-WRAP mechanism, denoted **CKM_SKIPJACK_WRAP**, is used to wrap and unwrap a secret key (MEK). It can wrap or unwrap SKIPJACK, BATON, and JUNIPER keys.

It does not have a parameter.

12.20.1312.16.13 SKIPJACK-PRIVATE-WRAP

The SKIPJACK-PRIVATE-WRAP mechanism, denoted CKM_SKIPJACK_PRIVATE_WRAP, is used to wrap and unwrap a private key. It can wrap KEA and DSA private keys.

It has a parameter, a CK SKIPJACK PRIVATE WRAP PARAMS structure.

12.20.1412.16.14 SKIPJACK-RELAYX

The SKIPJACK-RELAYX mechanism, denoted **CKM_SKIPJACK_RELAYX**, is used with the **C_WrapKey** function to "change the wrapping" on a private key which was wrapped with the SKIPJACK-PRIVATE-WRAP mechanism (see Section 12.16.1312.17.13).

It has a parameter, a CK SKIPJACK RELAYX PARAMS structure.

Although the SKIPJACK-RELAYX mechanism is used with **C_WrapKey**, it differs from other key-wrapping mechanisms. Other key-wrapping mechanisms take a key handle as one of the arguments to **C_WrapKey**; however, for the SKIPJACK_RELAYX mechanism, the [always invalid] value 0 should be passed as the key handle for **C_WrapKey**, and the already-wrapped key should be passed in as part of the **CK_SKIPJACK_RELAYX_PARAMS** structure.

12.2112.17 BATON

12.21.112.17.1 Definitions

This section defines the key type "CKK_BATON" for type CK_KEY_TYPE as used in the CKA_KEY_TYPE attribute of key objects.

Mechanisms:

```
CKM_BATON_KEY_GEN
CKM_BATON_ECB128
CKM_BATON_ECB96
CKM_BATON_CBC128
CKM_BATON_COUNTER
CKM_BATON_SHUFFLE
CKM_BATON_WRAP
```

12.21.212.17.2 BATON secret key objects

BATON secret key objects (object class **CKO_SECRET_KEY**, key type **CKK_BATON**) hold single-length BATON keys. The following table defines the BATON secret key object attributes, in addition to the common attributes defined for this object class:

Table 121117, BATON Secret Key Object

Attribute	Data type	Meaning
CKA_VALUE ^{1,4,6,7}	Byte array	Key value (always 40 bytes
		long)

Refer to table Table 15 Table 15 for footnotes

BATON keys have 160 checksum bits, and these bits must be properly set. Attempting to create or unwrap a BATON key with incorrect checksum bits will return an error.

It is not clear that any tokens exist (or will ever exist) which permit an application to create a BATON key with a specified value. Nonetheless, we provide templates for doing so.

The following is a sample template for creating a BATON MEK secret key object:

```
{CKA_KEY_TYPE, &keyType, sizeof(keyType)},
{CKA_TOKEN, &true, sizeof(true)},
{CKA_LABEL, label, sizeof(label)-1},
{CKA_ENCRYPT, &true, sizeof(true)},
{CKA_VALUE, value, sizeof(value)}
};
```

The following is a sample template for creating a BATON TEK secret key object:

```
CK_OBJECT_CLASS class = CKO_SECRET_KEY;
CK_KEY_TYPE keyType = CKK_BATON;
CK_UTF8CHAR label[] = "A BATON TEK secret key object";
CK_BYTE value[40] = {...};
CK_BBOOL true = TRUE;
CK_ATTRIBUTE template[] = {
    {CKA_CLASS, &class, sizeof(class)},
    {CKA_KEY_TYPE, &keyType, sizeof(keyType)},
    {CKA_TOKEN, &true, sizeof(true)},
    {CKA_LABEL, label, sizeof(label)-1},
    {CKA_ENCRYPT, &true, sizeof(true)},
    {CKA_WRAP, &true, sizeof(true)},
    {CKA_VALUE, value, sizeof(value)}
};
```

12.21.312.17.3 BATON key generation

The BATON key generation mechanism, denoted **CKM_BATON_KEY_GEN**, is a key generation mechanism for BATON. The output of this mechanism is called a Message Encryption Key (MEK).

It does not have a parameter.

This mechanism contributes the CKA_CLASS, CKA_KEY_TYPE, and CKA_VALUE attributes to the new key.

12.21.412.17.4 BATON-ECB128

BATON-ECB128, denoted **CKM_BATON_ECB128**, is a mechanism for single- and multiple-part encryption and decryption with BATON in 128-bit electronic codebook mode.

It has a parameter, a 24-byte initialization vector. During an encryption operation, this IV is set to some value generated by the token—in other words, the application cannot specify a particular IV when encrypting. It can, of course, specify a particular IV when decrypting.

Table 122118, BATON-ECB128: Data and Length

Function	Key type	Input length	Output length	Comments
C_Encrypt	BATON	multiple of 16	same as input length	no final part
C_Decrypt	BATON	multiple of 16	same as input length	no final part

12.21.512.17.5 BATON-ECB96

BATON-ECB96, denoted **CKM_BATON_ECB96**, is a mechanism for single- and multiple-part encryption and decryption with BATON in 96-bit electronic codebook mode.

It has a parameter, a 24-byte initialization vector. During an encryption operation, this IV is set to some value generated by the token—in other words, the application cannot specify a particular IV when encrypting. It can, of course, specify a particular IV when decrypting.

Constraints on key types and the length of data are summarized in the following table:

Table 123119, BATON-ECB96: Data and Length

Function	Key type	Input length	Output length	Comments
C_Encrypt	BATON	multiple of 12	same as input length	no final part
C_Decrypt	BATON	multiple of 12	same as input length	no final part

<u>12.21.612.17.6</u> BATON-CBC128

BATON-CBC128, denoted **CKM_BATON_CBC128**, is a mechanism for single- and multiple-part encryption and decryption with BATON in 128-bit cipher-block chaining mode.

It has a parameter, a 24-byte initialization vector. During an encryption operation, this IV is set to some value generated by the token—in other words, the application cannot specify a particular IV when encrypting. It can, of course, specify a particular IV when decrypting.

Table 124120, BATON-CBC128: Data and Length

Function	Key type	Input length	Output length	Comments
C_Encrypt	BATON	multiple of 16	same as input length	no final part
C_Decrypt	BATON	multiple of 16	same as input length	no final part

12.21.712.17.7 BATON-COUNTER

BATON-COUNTER, denoted **CKM_BATON_COUNTER**, is a mechanism for single-and multiple-part encryption and decryption with BATON in counter mode.

It has a parameter, a 24-byte initialization vector. During an encryption operation, this IV is set to some value generated by the token—in other words, the application cannot specify a particular IV when encrypting. It can, of course, specify a particular IV when decrypting.

Constraints on key types and the length of data are summarized in the following table:

Table 125121, BATON-COUNTER: Data and Length

Function	Key type	Input length	Output length	Comments
C_Encrypt	BATON	multiple of 16	same as input length	no final part
C_Decrypt	BATON	multiple of 16	same as input length	no final part

12.21.812.17.8 BATON-SHUFFLE

BATON-SHUFFLE, denoted **CKM_BATON_SHUFFLE**, is a mechanism for single-and multiple-part encryption and decryption with BATON in shuffle mode.

It has a parameter, a 24-byte initialization vector. During an encryption operation, this IV is set to some value generated by the token—in other words, the application cannot specify a particular IV when encrypting. It can, of course, specify a particular IV when decrypting.

129. <u>MECHANISMS</u> 325

Table 126122, BATON-SHUFFLE: Data and Length

Function	Key type	Input length	Output length	Comments
C_Encrypt	BATON	multiple of 16	same as input length	no final part
C_Decrypt	BATON	multiple of 16	same as input length	no final part

12.21.912.17.9 BATON WRAP

The BATON wrap and unwrap mechanism, denoted **CKM_BATON_WRAP**, is a function used to wrap and unwrap a secret key (MEK). It can wrap and unwrap SKIPJACK, BATON, and JUNIPER keys.

It has no parameters.

When used to unwrap a key, this mechanism contributes the CKA_CLASS, CKA_KEY_TYPE, and CKA_VALUE attributes to it.

12.2212.18 JUNIPER

12.22.112.18.1 Definitions

This section defines the key type "CKK_JUNIPER" for type CK_KEY_TYPE as used in the CKA_KEY_TYPE attribute of key objects.

Mechanisms:

```
CKM_JUNIPER_KEY_GEN
CKM_JUNIPER_ECB128
CKM_JUNIPER_CBC128
CKM_JUNIPER_COUNTER
CKM_JUNIPER_SHUFFLE
CKM_JUNIPER_WRAP
```

12.22.212.18.2 JUNIPER secret key objects

JUNIPER secret key objects (object class **CKO_SECRET_KEY**, key type **CKK_JUNIPER**) hold single-length JUNIPER keys. The following table defines the JUNIPER secret key object attributes, in addition to the common attributes defined for this object class:

Table 127123, JUNIPER Secret Key Object

Attribute	Data type	Meaning
CKA_VALUE ^{1,4,6,7}	Byte array	Key value (always 40 bytes long)

Refer to table <u>Table 15</u> for footnotes

JUNIPER keys have 160 checksum bits, and these bits must be properly set. Attempting to create or unwrap a JUNIPER key with incorrect checksum bits will return an error.

It is not clear that any tokens exist (or will ever exist) which permit an application to create a JUNIPER key with a specified value. Nonetheless, we provide templates for doing so.

The following is a sample template for creating a JUNIPER MEK secret key object:

```
{CKA_TOKEN, &true, sizeof(true)},
{CKA_LABEL, label, sizeof(label)-1},
{CKA_ENCRYPT, &true, sizeof(true)},
{CKA_VALUE, value, sizeof(value)}
};
```

The following is a sample template for creating a JUNIPER TEK secret key object:

```
CK_OBJECT_CLASS class = CKO_SECRET_KEY;
CK_KEY_TYPE keyType = CKK_JUNIPER;
CK_UTF8CHAR label[] = "A JUNIPER TEK secret key object";
CK_BYTE value[40] = {...};
CK_BBOOL true = TRUE;
CK_ATTRIBUTE template[] = {
    {CKA_CLASS, &class, sizeof(class)},
    {CKA_KEY_TYPE, &keyType, sizeof(keyType)},
    {CKA_TOKEN, &true, sizeof(true)},
    {CKA_LABEL, label, sizeof(label)-1},
    {CKA_ENCRYPT, &true, sizeof(true)},
    {CKA_WRAP, &true, sizeof(true)},
    {CKA_VALUE, value, sizeof(value)}
};
```

<u>12.22.312.18.3</u> JUNIPER key generation

The JUNIPER key generation mechanism, denoted **CKM_JUNIPER_KEY_GEN**, is a key generation mechanism for JUNIPER. The output of this mechanism is called a Message Encryption Key (MEK).

It does not have a parameter.

The mechanism contributes the CKA_CLASS, CKA_KEY_TYPE, and CKA_VALUE attributes to the new key.

12.22.412.18.4 JUNIPER-ECB128

JUNIPER-ECB128, denoted **CKM_JUNIPER_ECB128**, is a mechanism for single- and multiple-part encryption and decryption with JUNIPER in 128-bit electronic codebook mode.

It has a parameter, a 24-byte initialization vector. During an encryption operation, this IV is set to some value generated by the token—in other words, the application cannot specify a particular IV when encrypting. It can, of course, specify a particular IV when decrypting.

Constraints on key types and the length of data are summarized in the following table. For encryption and decryption, the input and output data (parts) may begin at the same location in memory.

Table 128124, JUNIPER-ECB128: Data and Length

Function	Key type	Input length	Output length	Comments
C_Encrypt	JUNIPER	multiple of 16	same as input length	no final part
C_Decrypt	JUNIPER	multiple of 16	same as input length	no final part

12.22.512.18.5 JUNIPER-CBC128

JUNIPER-CBC128, denoted **CKM_JUNIPER_CBC128**, is a mechanism for single- and multiple-part encryption and decryption with JUNIPER in 128-bit cipher-block chaining mode.

It has a parameter, a 24-byte initialization vector. During an encryption operation, this IV is set to some value generated by the token—in other words, the application cannot specify a particular IV when encrypting. It can, of course, specify a particular IV when decrypting.

Constraints on key types and the length of data are summarized in the following table. For encryption and decryption, the input and output data (parts) may begin at the same location in memory.

Table 129125, JUNIPER-CBC128: Data and Length

Function	Key type	Input length	Output length	Comments
C_Encrypt	JUNIPER	multiple of 16	same as input length	no final part
C_Decrypt	JUNIPER	multiple of 16	same as input length	no final part

12.22.612.18.6 **JUNIPER-COUNTER**

JUNIPER COUNTER, denoted **CKM_JUNIPER_COUNTER**, is a mechanism for single- and multiple-part encryption and decryption with JUNIPER in counter mode.

It has a parameter, a 24-byte initialization vector. During an encryption operation, this IV is set to some value generated by the token—in other words, the application cannot specify a particular IV when encrypting. It can, of course, specify a particular IV when decrypting.

Constraints on key types and the length of data are summarized in the following table. For encryption and decryption, the input and output data (parts) may begin at the same location in memory.

Table 130126, JUNIPER-COUNTER: Data and Length

Function	Key type	Input length	Output length	Comments
C_Encrypt	JUNIPER	multiple of 16	same as input length	no final part
C_Decrypt	JUNIPER	multiple of 16	same as input length	no final part

<u>12.22.712.18.7</u> JUNIPER-SHUFFLE

JUNIPER-SHUFFLE, denoted **CKM_JUNIPER_SHUFFLE**, is a mechanism for single- and multiple-part encryption and decryption with JUNIPER in shuffle mode.

It has a parameter, a 24-byte initialization vector. During an encryption operation, this IV is set to some value generated by the token—in other words, the application cannot specify a particular IV when encrypting. It can, of course, specify a particular IV when decrypting.

Constraints on key types and the length of data are summarized in the following table. For encryption and decryption, the input and output data (parts) may begin at the same location in memory.

Table 131127, JUNIPER-SHUFFLE: Data and Length

Function	Key type	Input length	Output length	Comments
C_Encrypt	JUNIPER	multiple of 16	same as input length	no final part
C_Decrypt	JUNIPER	multiple of 16	same as input length	no final part

12.22.812.18.8 JUNIPER WRAP

The JUNIPER wrap and unwrap mechanism, denoted **CKM_JUNIPER_WRAP**, is a function used to wrap and unwrap an MEK. It can wrap or unwrap SKIPJACK, BATON, and JUNIPER keys.

It has no parameters.

When used to unwrap a key, this mechanism contributes the CKA_CLASS, CKA_KEY_TYPE, and CKA_VALUE attributes to it.

12.2312.19 MD2

12.23.112.19.1 Definitions

Mechanisms:

CKM_MD2 CKM_MD2_HMAC CKM_MD2_HMAC_GENERAL CKM_MD2_KEY_DERIVATION

12.23.212.19.2 MD2 digest

The MD2 mechanism, denoted **CKM_MD2**, is a mechanism for message digesting, following the MD2 message-digest algorithm defined in RFC 1319.

It does not have a parameter.

Constraints on the length of data are summarized in the following table:

Table 132128, MD2: Data Length

Function	Data length	Digest length
C_Digest	any	16

12.23.312.19.3 General-length MD2-HMAC

The general-length MD2-HMAC mechanism, denoted **CKM_MD2_HMAC_GENERAL**, is a mechanism for signatures and verification. It uses the HMAC construction, based on the MD2 hash function. The keys it uses are generic secret keys.

It has a parameter, a **CK_MAC_GENERAL_PARAMS**, which holds the length in bytes of the desired output. This length should be in the range 0-16 (the output size of MD2 is 16 bytes). Signatures (MACs) produced by this mechanism will be taken from the start of the full 16-byte HMAC output.

Table 133129, General-length MD2-HMAC: Key And Data Length

Function	Key type	Data length	Signature length
C_Sign	generic secret	any	0-16, depending on parameters
C_Verify	generic secret	any	0-16, depending on parameters

12.23.412.19.4 MD2-HMAC

The MD2-HMAC mechanism, denoted **CKM_MD2_HMAC**, is a special case of the general-length MD2-HMAC mechanism in Section <u>12.19.312.20.3</u>.

It has no parameter, and always produces an output of length 16.

12.23.512.19.5 MD2 key derivation

MD2 key derivation, denoted **CKM_MD2_KEY_DERIVATION**, is a mechanism which provides the capability of deriving a secret key by digesting the value of another secret key with MD2.

The value of the base key is digested once, and the result is used to make the value of derived secret key.

- If no length or key type is provided in the template, then the key produced by this mechanism will be a generic secret key. Its length will be 16 bytes (the output size of MD2).
- If no key type is provided in the template, but a length is, then the key produced by this mechanism will be a generic secret key of the specified length.
- If no length was provided in the template, but a key type is, then that key type must have a well-defined length. If it does, then the key produced by this mechanism will be of the type specified in the template. If it doesn't, an error will be returned.
- If both a key type and a length are provided in the template, the length must be compatible with that key type. The key produced by this mechanism will be of the specified type and length.

If a DES, DES2, or CDMF key is derived with this mechanism, the parity bits of the key will be set properly.

If the requested type of key requires more than 16 bytes, such as DES3, an error is generated.

This mechanism has the following rules about key sensitivity and extractability:

- The CKA_SENSITIVE and CKA_EXTRACTABLE attributes in the template for the new key can both be specified to be either TRUE or FALSE. If omitted, these attributes each take on some default value.
- If the base key has its CKA_ALWAYS_SENSITIVE attribute set to FALSE, then the derived key will as well. If the base key has its CKA_ALWAYS_SENSITIVE attribute set to TRUE, then the derived key has its CKA_ALWAYS_SENSITIVE attribute set to the same value as its CKA_SENSITIVE attribute.

• Similarly, if the base key has its CKA_NEVER_EXTRACTABLE attribute set to FALSE, then the derived key will, too. If the base key has its CKA_NEVER_EXTRACTABLE attribute set to TRUE, then the derived key has its CKA_NEVER_EXTRACTABLE attribute set to the *opposite* value from its CKA_EXTRACTABLE attribute.

12.2412.20 MD5

12.24.112.20.1 Definitions

Mechanisms:

```
CKM_MD5
CKM_MD5_HMAC
CKM_MD5_HMAC_GENERAL
CKM_MD5_KEY_DERIVATION
```

12.24.212.20.2 MD5 digest

The MD5 mechanism, denoted **CKM_MD5**, is a mechanism for message digesting, following the MD5 message-digest algorithm defined in RFC 1321.

It does not have a parameter.

Constraints on the length of input and output data are summarized in the following table. For single-part digesting, the data and the digest may begin at the same location in memory.

Table 134130, MD5: Data Length

Function	Data length	Digest length
C_Digest	any	16

<u>12.24.312.20.3</u> General-length MD5-HMAC

The general-length MD5-HMAC mechanism, denoted CKM_MD5_HMAC_GENERAL, is a mechanism for signatures and verification. It uses the HMAC construction, based on the MD5 hash function. The keys it uses are generic secret keys.

It has a parameter, a **CK_MAC_GENERAL_PARAMS**, which holds the length in bytes of the desired output. This length should be in the range 0-16 (the output size of MD5 is 16 bytes). Signatures (MACs) produced by this mechanism will be taken from the start of the full 16-byte HMAC output.

Table 135131, General-length MD5-HMAC: Key And Data Length

Function	Key type	Data length	Signature length
C_Sign	generic secret	any	0-16, depending on parameters
C_Verify	generic secret	any	0-16, depending on parameters

12.24.412.20.4 MD5-HMAC

The MD5-HMAC mechanism, denoted **CKM_MD5_HMAC**, is a special case of the general-length MD5-HMAC mechanism in Section <u>12.20.312.21.3</u>.

It has no parameter, and always produces an output of length 16.

12.24.512.20.5 MD5 key derivation

MD5 key derivation, denoted **CKM_MD5_KEY_DERIVATION**, is a mechanism which provides the capability of deriving a secret key by digesting the value of another secret key with MD5.

The value of the base key is digested once, and the result is used to make the value of derived secret key.

- If no length or key type is provided in the template, then the key produced by this mechanism will be a generic secret key. Its length will be 16 bytes (the output size of MD5).
- If no key type is provided in the template, but a length is, then the key produced by this mechanism will be a generic secret key of the specified length.
- If no length was provided in the template, but a key type is, then that key type must have a well-defined length. If it does, then the key produced by this mechanism will be of the type specified in the template. If it doesn't, an error will be returned.
- If both a key type and a length are provided in the template, the length must be compatible with that key type. The key produced by this mechanism will be of the specified type and length.

If a DES, DES2, or CDMF key is derived with this mechanism, the parity bits of the key will be set properly.

If the requested type of key requires more than 16 bytes, such as DES3, an error is generated.

This mechanism has the following rules about key sensitivity and extractability:

• The **CKA_SENSITIVE** and **CKA_EXTRACTABLE** attributes in the template for the new key can both be specified to be either TRUE or FALSE. If omitted, these attributes each take on some default value.

- If the base key has its CKA_ALWAYS_SENSITIVE attribute set to FALSE, then the derived key will as well. If the base key has its CKA_ALWAYS_SENSITIVE attribute set to TRUE, then the derived key has its CKA_ALWAYS_SENSITIVE attribute set to the same value as its CKA_SENSITIVE attribute.
- Similarly, if the base key has its CKA_NEVER_EXTRACTABLE attribute set to FALSE, then the derived key will, too. If the base key has its CKA_NEVER_EXTRACTABLE attribute set to TRUE, then the derived key has its CKA_NEVER_EXTRACTABLE attribute set to the *opposite* value from its CKA_EXTRACTABLE attribute.

12.2512.21 SHA-1

12.25.112.21.1 Definitions

Mechanisms:

```
CKM_SHA_1
CKM_SHA_1_HMAC
CKM_SHA_1_HMAC_GENERAL
CKM_SHA1_KEY_DERIVATION
```

12.25.212.21.2 SHA-1 digest

The SHA-1 mechanism, denoted **CKM_SHA_1**, is a mechanism for message digesting, following the Secure Hash Algorithm with a 160-bit message digest defined in FIPS PUB 180-2.

It does not have a parameter.

Constraints on the length of input and output data are summarized in the following table. For single-part digesting, the data and the digest may begin at the same location in memory.

Table 136132, SHA-1: Data Length

Function	Input length	Digest length
C_Digest	any	20

12.25.312.21.3 General-length SHA-1-HMAC

The general-length SHA-1-HMAC mechanism, denoted **CKM_SHA_1_HMAC_GENERAL**, is a mechanism for signatures and verification. It uses the HMAC construction, based on the SHA-1 hash function. The keys it uses are generic secret keys.

It has a parameter, a **CK_MAC_GENERAL_PARAMS**, which holds the length in bytes of the desired output. This length should be in the range 0-20 (the output size of SHA-1 is 20 bytes). Signatures (MACs) produced by this mechanism will be taken from the start of the full 20-byte HMAC output.

	Table 137 133 ,	General-length	SHA-1-HMAC: H	Key And Data Length
--	----------------------------	----------------	---------------	----------------------------

Function	Key type	Data length	Signature length
C_Sign	generic secret	any	0-20, depending on parameters
C_Verify	generic secret	any	0-20, depending on parameters

12.25.412.21.4 SHA-1-HMAC

The SHA-1-HMAC mechanism, denoted **CKM_SHA_1_HMAC**, is a special case of the general-length SHA-1-HMAC mechanism in Section <u>12.21.312.22.3</u>.

It has no parameter, and always produces an output of length 20.

12.25.512.21.5 SHA-1 key derivation

SHA-1 key derivation, denoted **CKM_SHA1_KEY_DERIVATION**, is a mechanism which provides the capability of deriving a secret key by digesting the value of another secret key with SHA-1.

The value of the base key is digested once, and the result is used to make the value of derived secret key.

- If no length or key type is provided in the template, then the key produced by this mechanism will be a generic secret key. Its length will be 20 bytes (the output size of SHA-1).
- If no key type is provided in the template, but a length is, then the key produced by this mechanism will be a generic secret key of the specified length.
- If no length was provided in the template, but a key type is, then that key type must have a well-defined length. If it does, then the key produced by this mechanism will be of the type specified in the template. If it doesn't, an error will be returned.
- If both a key type and a length are provided in the template, the length must be compatible with that key type. The key produced by this mechanism will be of the specified type and length.

If a DES, DES2, or CDMF key is derived with this mechanism, the parity bits of the key will be set properly.

If the requested type of key requires more than 20 bytes, such as DES3, an error is generated.

This mechanism has the following rules about key sensitivity and extractability:

- The CKA_SENSITIVE and CKA_EXTRACTABLE attributes in the template for the new key can both be specified to be either TRUE or FALSE. If omitted, these attributes each take on some default value.
- If the base key has its CKA_ALWAYS_SENSITIVE attribute set to FALSE, then the derived key will as well. If the base key has its CKA_ALWAYS_SENSITIVE attribute set to TRUE, then the derived key has its CKA_ALWAYS_SENSITIVE attribute set to the same value as its CKA_SENSITIVE attribute.
- Similarly, if the base key has its CKA_NEVER_EXTRACTABLE attribute set to FALSE, then the derived key will, too. If the base key has its CKA_NEVER_EXTRACTABLE attribute set to TRUE, then the derived key has its CKA_NEVER_EXTRACTABLE attribute set to the *opposite* value from its CKA_EXTRACTABLE attribute.

12.2612.22 SHA-256

12.26.112.22.1 Definitions

Mechanisms:

CKM_SHA256 CKM_SHA256_HMAC CKM_SHA256_HMAC_GENERAL CKM_SHA256_KEY_DERIVATION

12.26.212.22.2 SHA-256 digest

The SHA-256 mechanism, denoted **CKM_SHA256**, is a mechanism for message digesting, following the Secure Hash Algorithm with a 256-bit message digest defined in FIPS PUB 180-2.

It does not have a parameter.

Constraints on the length of input and output data are summarized in the following table. For single-part digesting, the data and the digest may begin at the same location in memory.

Table 138134, SHA-256: Data Length

Function	Input length	Digest length
C_Digest	any	32

12.26.312.22.3 General-length SHA-256-HMAC

The general-length SHA-256-HMAC mechanism, denoted CKM_SHA256_HMAC_GENERAL, is the same as the general-length SHA-1-HMAC mechanism in Section 12.21.312.22.3, except that it uses the HMAC construction based on the SHA-256 hash function and length of the output should be in the range 0-32. The keys it uses are generic secret keys. FIPS-198 compliant tokens may require the key length to be at least 16 bytes; that is, half the size of the SHA-256 hash output.

It has a parameter, a CK_MAC_GENERAL_PARAMS, which holds the length in bytes of the desired output. This length should be in the range 0-32 (the output size of SHA-256 is 32 bytes). FIPS-198 compliant tokens may constrain the output length to be at least 4 or 16 (half the maximum length). Signatures (MACs) produced by this mechanism will be taken from the start of the full 32-byte HMAC output.

Table 139135, General-length SHA-256-HMAC: Key And Data Length

Function	Key type	Data length	Signature length
C_Sign	generic secret	Any	0-32, depending on parameters
C_Verify	generic secret	Any	0-32, depending on parameters

12.26.412.22.4 SHA-256-HMAC

The SHA-256-HMAC mechanism, denoted **CKM_SHA256_HMAC**, is a special case of the general-length SHA-256-HMAC mechanism in Section 12.22.312.23.3.

It has no parameter, and always produces an output of length 32.

12.26.512.22.5 SHA-256 key derivation

SHA-256 key derivation, denoted **CKM_SHA256_KEY_DERIVATION**, is the same as the SHA-1 key derivation mechanism in Section 12.21.512.22.5, except that it uses the SHA-256 hash function and the relevant length is 32 bytes.

12.2712.23 SHA-384

12.27.112.23.1 Definitions

Mechanisms:

```
CKM_SHA384
CKM_SHA384_HMAC
CKM_SHA384_HMAC_GENERAL
CKM_SHA384_KEY_DERIVATION
```

12.27.212.23.2 SHA-384 digest

The SHA-384 mechanism, denoted **CKM_SHA384**, is a mechanism for message digesting, following the Secure Hash Algorithm with a 384-bit message digest defined in FIPS PUB 180-2.

It does not have a parameter.

Constraints on the length of input and output data are summarized in the following table. For single-part digesting, the data and the digest may begin at the same location in memory.

Table 140136, SHA-256: Data Length

Function	Input length	Digest length
C_Digest	any	48

12.27.312.23.3 General-length SHA-384-HMAC

The general-length SHA-384-HMAC mechanism, denoted **CKM_SHA256_HMAC_GENERAL**, is the same as the general-length SHA-1-HMAC mechanism in Section <u>12.21.312.22.3</u>, except that it uses the HMAC construction based on the SHA-384 hash function and length of the output should be in the range 0-48.

12.27.412.23.4 SHA-384-HMAC

The SHA-384-HMAC mechanism, denoted **CKM_SHA384_HMAC**, is a special case of the general-length SHA-384-HMAC mechanism.

It has no parameter, and always produces an output of length 48.

12.27.512.23.5 SHA-384 key derivation

SHA-384 key derivation, denoted **CKM_SHA384_KEY_DERIVATION**, is the same as the SHA-1 key derivation mechanism in Section <u>12.21.512.22.5</u>, except that it uses the SHA-384 hash function and the relevant length is 48 bytes.

12.2812.24 SHA-512

12.28.112.24.1 Definitions

Mechanisms:

```
CKM_SHA512
CKM_SHA512_HMAC
CKM_SHA512_HMAC_GENERAL
CKM_SHA512_KEY_DERIVATION
```

12.28.212.24.2 SHA-512 digest

The SHA-512 mechanism, denoted **CKM_SHA512**, is a mechanism for message digesting, following the Secure Hash Algorithm with a 512-bit message digest defined in FIPS PUB 180-2.

It does not have a parameter.

Constraints on the length of input and output data are summarized in the following table. For single-part digesting, the data and the digest may begin at the same location in memory.

Table 141137, SHA-512: Data Length

		Digest length
C_Digest	any	64

12.28.312.24.3 General-length SHA-512-HMAC

The general-length SHA-512-HMAC mechanism, denoted **CKM_SHA512_HMAC_GENERAL**, is the same as the general-length SHA-1-HMAC mechanism in Section 12.21.312.22.3, except that it uses the HMAC construction based on the SHA-512 hash function and length of the output should be in the range 0-64.

12.28.412.24.4 SHA-512-HMAC

The SHA-512-HMAC mechanism, denoted **CKM_SHA512_HMAC**, is a special case of the general-length SHA-512-HMAC mechanism.

It has no parameter, and always produces an output of length 64.

12.28.512.24.5 SHA-512 key derivation

SHA-512 key derivation, denoted **CKM_SHA512_KEY_DERIVATION**, is the same as the SHA-1 key derivation mechanism in Section <u>12.21.512.22.5</u>, except that it uses the SHA-512 hash function and the relevant length is 64 bytes.

12.2912.25 FASTHASH

12.29.112.25.1 Definitions

Mechanisms:

CKM_FASTHASH

12.29.212.25.2 FASTHASH digest

The FASTHASH mechanism, denoted **CKM_FASTHASH**, is a mechanism for message digesting, following the U. S. government's algorithm.

It does not have a parameter.

Constraints on the length of input and output data are summarized in the following table:

Table 142138, FASTHASH: Data Length

Function	Input length	Digest length
C_Digest	any	40

12.3012.26 PKCS #5 and PKCS #5-style password-based encryption (PBE)

The mechanisms in this section are for generating keys and IVs for performing password-based encryption. The method used to generate keys and IVs is specified in PKCS #5.

12.30.112.26.1 Definitions

Mechanisms:

```
CKM PBE MD2 DES CBC
CKM PBE MD5 DES CBC
CKM_PBE_MD5_CAST_CBC
CKM_PBE_MD5_CAST3_CBC
CKM PBE MD5 CAST5 CBC
CKM_PBE_MD5_CAST128_CBC
CKM_PBE_SHA1_CAST5_CBC
CKM_PBE_SHA1_CAST128_CBC
CKM_PBE_SHA1_RC4_128
CKM PBE SHA1 RC4 40
CKM PBE SHA1 DES3 EDE CBC
CKM_PBE_SHA1_DES2_EDE_CBC
CKM_PBE_SHA1_RC2_128_CBC
CKM PBE SHA1 RC2 40 CBC
CKM_PKCS5_PBKD2
CKM_PBA_SHA1_WITH_SHA1_HMAC
```

12.30.212.26.2 Password-based encryption/authentication mechanism parameters

♦ CK PBE PARAMS; CK PBE PARAMS PTR

CK_PBE_PARAMS is a structure which provides all of the necessary information required by the CKM_PBE mechanisms (see PKCS #5 and PKCS #12 for information on the PBE generation mechanisms) and the CKM_PBA_SHA1_WITH_SHA1_HMAC mechanism. It is defined as follows:

```
typedef struct CK_PBE_PARAMS {
   CK_BYTE_PTR pInitVector;
   CK_UTF8CHAR_PTR pPassword;
   CK_ULONG ulPasswordLen;
   CK_BYTE_PTR pSalt;
   CK_ULONG ulSaltLen;
   CK_ULONG ulIteration;
} CK_PBE_PARAMS;
```

The fields of the structure have the following meanings:

pInitVector pointer to the location that receives the 8-byte

initialization vector (IV), if an IV is required;

pPassword points to the password to be used in the PBE key

generation;

ulPasswordLen length in bytes of the password information;

pSalt points to the salt to be used in the PBE key generation;

ulSaltLen length in bytes of the salt information;

ullteration number of iterations required for the generation.

CK_PBE_PARAMS_PTR is a pointer to a CK_PBE_PARAMS.

12.30.312.26.3 MD2-PBE for DES-CBC

MD2-PBE for DES-CBC, denoted **CKM_PBE_MD2_DES_CBC**, is a mechanism used for generating a DES secret key and an IV from a password and a salt value by using the MD2 digest algorithm and an iteration count. This functionality is defined in PKCS#5 as PBKDF1.

It has a parameter, a **CK_PBE_PARAMS** structure. The parameter specifies the input information for the key generation process and the location of the application-supplied buffer which will receive the 8-byte IV generated by the mechanism.

12.30.412.26.4 MD5-PBE for DES-CBC

MD5-PBE for DES-CBC, denoted **CKM_PBE_MD5_DES_CBC**, is a mechanism used for generating a DES secret key and an IV from a password and a salt value by using the MD5 digest algorithm and an iteration count. This functionality is defined in PKCS#5 as PBKDF1.

It has a parameter, a **CK_PBE_PARAMS** structure. The parameter specifies the input information for the key generation process and the location of the application-supplied buffer which will receive the 8-byte IV generated by the mechanism.

12.30.512.26.5 MD5-PBE for CAST-CBC

MD5-PBE for CAST-CBC, denoted **CKM_PBE_MD5_CAST_CBC**, is a mechanism used for generating a CAST secret key and an IV from a password and a salt value by

using the MD5 digest algorithm and an iteration count. This functionality is analogous to that defined in PKCS#5 PBKDF1 for MD5 and DES.

It has a parameter, a **CK_PBE_PARAMS** structure. The parameter specifies the input information for the key generation process and the location of the application-supplied buffer which will receive the 8-byte IV generated by the mechanism.

The length of the CAST key generated by this mechanism may be specified in the supplied template; if it is not present in the template, it defaults to 8 bytes.

12.30.612.26.6 MD5-PBE for CAST3-CBC

MD5-PBE for CAST3-CBC, denoted **CKM_PBE_MD5_CAST3_CBC**, is a mechanism used for generating a CAST3 secret key and an IV from a password and a salt value by using the MD5 digest algorithm and an iteration count. This functionality is analogous to that defined in PKCS#5 PBKDF1 for MD5 and DES.

It has a parameter, a **CK_PBE_PARAMS** structure. The parameter specifies the input information for the key generation process and the location of the application-supplied buffer which will receive the 8-byte IV generated by the mechanism.

The length of the CAST3 key generated by this mechanism may be specified in the supplied template; if it is not present in the template, it defaults to 8 bytes.

12.30.712.26.7 MD5-PBE for CAST128-CBC (CAST5-CBC)

MD5-PBE for CAST128-CBC (CAST5-CBC), denoted CKM_PBE_MD5_CAST128_CBC or CKM_PBE_MD5_CAST5_CBC, is a mechanism used for generating a CAST128 (CAST5) secret key and an IV from a password and a salt value by using the MD5 digest algorithm and an iteration count. This functionality is analogous to that defined in PKCS#5 PBKDF1 for MD5 and DES.

It has a parameter, a **CK_PBE_PARAMS** structure. The parameter specifies the input information for the key generation process and the location of the application-supplied buffer which will receive the 8-byte IV generated by the mechanism.

The length of the CAST128 (CAST5) key generated by this mechanism may be specified in the supplied template; if it is not present in the template, it defaults to 8 bytes.

12.30.812.26.8 SHA-1-PBE for CAST128-CBC (CAST5-CBC)

SHA-1-PBE for CAST128-CBC (CAST5-CBC), denoted CKM_PBE_SHA1_CAST128_CBC or CKM_PBE_SHA1_CAST5_CBC, is a mechanism used for generating a CAST128 (CAST5) secret key and an IV from a

password and a salt value by using the SHA-1 digest algorithm and an iteration count. This functionality is analogous to that defined in PKCS#5 PBKDF1 for MD5 and DES.

It has a parameter, a **CK_PBE_PARAMS** structure. The parameter specifies the input information for the key generation process and the location of the application-supplied buffer which will receive the 8-byte IV generated by the mechanism.

The length of the CAST128 (CAST5) key generated by this mechanism may be specified in the supplied template; if it is not present in the template, it defaults to 8 bytes.

12.30.912.26.9 PKCS #5 PBKDF2 key generation mechanism parameters

♦ CK_PKCS5_PBKD2_PSEUDO_RANDOM_FUNCTION_TYPE; CK PKCS5_PBKD2_PSEUDO_RANDOM_FUNCTION_TYPE_PTR

CK_PKCS5_PBKD2_PSEUDO_RANDOM_FUNCTION_TYPE is used to indicate the Pseudo-Random Function (PRF) used to generate key bits using PKCS #5 PBKDF2. It is defined as follows:

The following PRFs are defined in PKCS #5 v2.0. The following table lists the defined functions.

Table 143139, PKCS #5 PBKDF2 Key Generation: Pseudo-random functions

Source Identifier	Value	Parameter Type
CKP_PKCS5_PBKD2_HMAC_SHA1	0x00000001	No Parameter. <i>pPrfData</i> must be NULL and <i>ulPrfDataLen</i> must be zero.

CK_PKCS5_PBKD2_PSEUDO_RANDOM_FUNCTION_TYPE_PTR is a pointer to a CK_PKCS5_PBKD2_PSEUDO_RANDOM_FUNCTION_TYPE.

◆ CK_PKCS5_PBKDF2_SALT_SOURCE_TYPE; CK_PKCS5_PBKDF2_SALT_SOURCE_TYPE_PTR

CK_PKCS5_PBKDF2_SALT_SOURCE_TYPE is used to indicate the source of the salt value when deriving a key using PKCS #5 PBKDF2. It is defined as follows:

typedef CK_ULONG CK_PKCS5_PBKDF2_SALT_SOURCE_TYPE;

The following salt value sources are defined in PKCS #5 v2.0. The following table lists the defined sources along with the corresponding data type for the *pSaltSourceData* field in the **CK_PKCS5_PBKD2_PARAM** structure defined below.

Table 144140, PKCS #5 PBKDF2 Key Generation: Salt sources

Source Identifier	Value	Data Type
CKZ_SALT_SPECIFIED	0x00000001	Array of CK_BYTE containing the value of the salt value.

CK_PKCS5_PBKDF2_SALT_SOURCE_TYPE_PTR is a pointer to a CK_PKCS5_PBKDF2_SALT_SOURCE_TYPE.

♦ CK_PKCS5_PBKD2_PARAMS; CK_PKCS5_PBKD2_PARAMS_PTR

CK_PKCS5_PBKD2_PARAMS is a structure that provides the parameters to the CKM PKCS5 PBKD2 mechanism. The structure is defined as follows:

```
typedef struct CK_PKCS5_PBKD2_PARAMS {
    CK_PKCS5_PBKDF2_SALT_SOURCE_TYPE saltSource;
    CK_VOID_PTR pSaltSourceData;
    CK_ULONG ulSaltSourceDataLen;
    CK_ULONG iterations;
    CK_PKCS5_PBKD2_PSEUDO_RANDOM_FUNCTION_TYPE prf;
    CK_VOID_PTR pPrfData;
    CK_ULONG ulPrfDataLen; CK_UTF8CHAR_PTR pPassword;
    CK_ULONG_PTR ulPasswordLen;
} CK_PKCS5_PBKD2_PARAMS;
```

The fields of the structure have the following meanings:

saltSource source of the salt value *pSaltSourceData* data used as the input for the salt source ulSaltSourceDataLen length of the salt source input number of iterations to perform when generating each iterations block of random data pseudo-random function to used to generate the key prf *pPrfData* data used as the input for PRF in addition to the salt value ulPrfDataLen length of the input data for the PRF

pPassword points to the password to be used in the PBE key

generation

ulPasswordLen length in bytes of the password information

CK_PKCS5_PBKD2_PARAMS_PTR is a pointer to a CK_PKCS5_PBKD2_PARAMS.

12.30.1012.26.10 PKCS #5 PBKD2 key generation

PKCS #5 PBKDF2 key generation, denoted **CKM_PKCS5_PBKD2**, is a mechanism used for generating a secret key from a password and a salt value. This functionality is defined in PKCS#5 as PBKDF2.

It has a parameter, a **CK_PKCS5_PBKD2_PARAMS** structure. The parameter specifies the salt value source, pseudo-random function, and iteration count used to generate the new key.

Since this mechanism can be used to generate any type of secret key, new key templates must contain the CKA_KEY_TYPE and CKA_VALUE_LEN attributes. If the key type has a fixed length the CKA_VALUE_LEN attribute may be omitted.

12.3112.27 PKCS #12 password-based encryption/authentication mechanisms

The mechanisms in this section are for generating keys and IVs for performing password-based encryption or authentication. The method used to generate keys and IVs is based on a method that was specified in PKCS #12.

We specify here a general method for producing various types of pseudo-random bits from a password, p; a string of salt bits, s; and an iteration count, c. The "type" of pseudo-random bits to be produced is identified by an identification byte, ID, the meaning of which will be discussed later.

Let H be a hash function built around a compression function $f: \mathbb{Z}_2^u \times \mathbb{Z}_2^v \to \mathbb{Z}_2^u$ (that is, H has a chaining variable and output of length u bits, and the message input to the compression function of H is v bits). For MD2 and MD5, u=128 and v=512; for SHA-1, u=160 and v=512.

We assume here that u and v are both multiples of 8, as are the lengths in bits of the password and salt strings and the number n of pseudo-random bits required. In addition, u and v are of course nonzero.

- 1. Construct a string, D (the "diversifier"), by concatenating v/8 copies of ID.
- 2. Concatenate copies of the salt together to create a string S of length $v \cdot \lceil s/v \rceil$ bits (the final copy of the salt may be truncated to create S). Note that if the salt is the empty string, then so is S.
- 3. Concatenate copies of the password together to create a string P of length $v \cdot \lceil p/v \rceil$ bits (the final copy of the password may be truncated to create P). Note that if the password is the empty string, then so is P.
- 4. Set I=S||P| to be the concatenation of S and P.
- 5. Set $j = \lceil n/u \rceil$.
- 6. For i=1, 2, ..., j, do the following:
 - a) Set $A_i = H^c(D||I)$, the c^{th} hash of D||I|. That is, compute the hash of D||I|; compute the hash of that hash; etc.; continue in this fashion until a total of c hashes have been computed, each on the result of the previous hash.
 - b) Concatenate copies of A_i to create a string B of length v bits (the final copy of A_i may be truncated to create B).
 - c) Treating I as a concatenation $I_0, I_1, ..., I_{k-1}$ of v-bit blocks, where $k = \lceil s/v \rceil + \lceil p/v \rceil$, modify I by setting $I_j = (I_j + B + 1) \mod 2^v$ for each j. To perform this addition, treat each v-bit block as a binary number represented most-significant bit first.

- 7. Concatenate $A_1, A_2, ..., A_i$ together to form a pseudo-random bit string, A.
- 8. Use the first *n* bits of *A* as the output of this entire process.

When the password-based encryption mechanisms presented in this section are used to generate a key and IV (if needed) from a password, salt, and an iteration count, the above algorithm is used. To generate a key, the identifier byte *ID* is set to the value 1; to generate an IV, the identifier byte *ID* is set to the value 2.

When the password based authentication mechanism presented in this section is used to generate a key from a password, salt, and an iteration count, the above algorithm is used. The identifier byte *ID* is set to the value 3.

12.31.112.27.1 SHA-1-PBE for 128-bit RC4

SHA-1-PBE for 128-bit RC4, denoted **CKM_PBE_SHA1_RC4_128**, is a mechanism used for generating a 128-bit RC4 secret key from a password and a salt value by using the SHA-1 digest algorithm and an iteration count. The method used to generate the key is described above.

It has a parameter, a **CK_PBE_PARAMS** structure. The parameter specifies the input information for the key generation process. The parameter also has a field to hold the location of an application-supplied buffer which will receive an IV; for this mechanism, the contents of this field are ignored, since RC4 does not require an IV.

The key produced by this mechanism will typically be used for performing password-based encryption.

12.31.212.27.2 SHA-1-PBE for 40-bit RC4

SHA-1-PBE for 40-bit RC4, denoted **CKM_PBE_SHA1_RC4_40**, is a mechanism used for generating a 40-bit RC4 secret key from a password and a salt value by using the SHA-1 digest algorithm and an iteration count. The method used to generate the key is described above.

It has a parameter, a **CK_PBE_PARAMS** structure. The parameter specifies the input information for the key generation process. The parameter also has a field to hold the location of an application-supplied buffer which will receive an IV; for this mechanism, the contents of this field are ignored, since RC4 does not require an IV.

The key produced by this mechanism will typically be used for performing password-based encryption.

12.31.312.27.3 SHA-1-PBE for 3-key triple-DES-CBC

SHA-1-PBE for 3-key triple-DES-CBC, denoted CKM_PBE_SHA1_DES3_EDE_CBC, is a mechanism used for generating a 3-key triple-DES secret key and IV from a password and a salt value by using the SHA-1 digest algorithm and an iteration count. The method used to generate the key and IV is described above. Each byte of the key produced will have its low-order bit adjusted, if necessary, so that a valid 3-key triple-DES key with proper parity bits is obtained.

It has a parameter, a **CK_PBE_PARAMS** structure. The parameter specifies the input information for the key generation process and the location of the application-supplied buffer which will receive the 8-byte IV generated by the mechanism.

The key and IV produced by this mechanism will typically be used for performing password-based encryption.

12.31.412.27.4 SHA-1-PBE for 2-key triple-DES-CBC

SHA-1-PBE for 2-key triple-DES-CBC, denoted **CKM_PBE_SHA1_DES2_EDE_CBC**, is a mechanism used for generating a 2-key triple-DES secret key and IV from a password and a salt value by using the SHA-1 digest algorithm and an iteration count. The method used to generate the key and IV is described above. Each byte of the key produced will have its low-order bit adjusted, if necessary, so that a valid 2-key triple-DES key with proper parity bits is obtained.

It has a parameter, a **CK_PBE_PARAMS** structure. The parameter specifies the input information for the key generation process and the location of the application-supplied buffer which will receive the 8-byte IV generated by the mechanism.

The key and IV produced by this mechanism will typically be used for performing password-based encryption.

12.31.512.27.5 SHA-1-PBE for 128-bit RC2-CBC

SHA-1-PBE for 128-bit RC2-CBC, denoted **CKM_PBE_SHA1_RC2_128_CBC**, is a mechanism used for generating a 128-bit RC2 secret key and IV from a password and a salt value by using the SHA-1 digest algorithm and an iteration count. The method used to generate the key and IV is described above.

It has a parameter, a **CK_PBE_PARAMS** structure. The parameter specifies the input information for the key generation process and the location of the application-supplied buffer which will receive the 8-byte IV generated by the mechanism.

When the key and IV generated by this mechanism are used to encrypt or decrypt, the effective number of bits in the RC2 search space should be set to 128. This ensures compatibility with the ASN.1 Object Identifier pbeWithSHA1And128BitRC2-CBC.

The key and IV produced by this mechanism will typically be used for performing password-based encryption.

12.31.612.27.6 SHA-1-PBE for 40-bit RC2-CBC

SHA-1-PBE for 40-bit RC2-CBC, denoted **CKM_PBE_SHA1_RC2_40_CBC**, is a mechanism used for generating a 40-bit RC2 secret key and IV from a password and a salt value by using the SHA-1 digest algorithm and an iteration count. The method used to generate the key and IV is described above.

It has a parameter, a **CK_PBE_PARAMS** structure. The parameter specifies the input information for the key generation process and the location of the application-supplied buffer which will receive the 8-byte IV generated by the mechanism.

When the key and IV generated by this mechanism are used to encrypt or decrypt, the effective number of bits in the RC2 search space should be set to 40. This ensures compatibility with the ASN.1 Object Identifier pbeWithSHAlAnd40BitRC2-CBC.

The key and IV produced by this mechanism will typically be used for performing password-based encryption.

12.31.712.27.7 SHA-1-PBA for SHA-1-HMAC

SHA-1-PBA for SHA-1-HMAC, denoted **CKM_PBA_SHA1_WITH_SHA1_HMAC**, is a mechanism used for generating a 160-bit generic secret key from a password and a salt value by using the SHA-1 digest algorithm and an iteration count. The method used to generate the key is described above.

It has a parameter, a **CK_PBE_PARAMS** structure. The parameter specifies the input information for the key generation process. The parameter also has a field to hold the location of an application-supplied buffer which will receive an IV; for this mechanism, the contents of this field are ignored, since authentication with SHA-1-HMAC does not require an IV.

The key generated by this mechanism will typically be used for computing a SHA-1 HMAC to perform password-based authentication (not *password-based encryption*). At the time of this writing, this is primarily done to ensure the integrity of a PKCS #12 PDU.

12.3212.28 RIPE-MD

12.32.112.28.1 Definitions

Mechanisms:

```
CKM_RIPEMD128
CKM_RIPEMD128_HMAC
CKM_RIPEMD128_HMAC_GENERAL
CKM_RIPEMD160
CKM_RIPEMD160_HMAC
CKM_RIPEMD160_HMAC
```

12.32.212.28.2 RIPE-MD 128 digest

The RIPE-MD 128 mechanism, denoted **CKM_RIPEMD128**, is a mechanism for message digesting, following the RIPE-MD 128 message-digest algorithm.

It does not have a parameter.

Constraints on the length of data are summarized in the following table:

Table **145**141, RIPE-MD 128: Data Length

Function	Data length	Digest length
C_Digest	any	16

12.32.312.28.3 General-length RIPE-MD 128-HMAC

The general-length RIPE-MD 128-HMAC mechanism, denoted **CKM_RIPEMD128_HMAC_GENERAL**, is a mechanism for signatures and verification. It uses the HMAC construction, based on the RIPE-MD 128 hash function. The keys it uses are generic secret keys.

It has a parameter, a **CK_MAC_GENERAL_PARAMS**, which holds the length in bytes of the desired output. This length should be in the range 0-16 (the output size of RIPE-MD 128 is 16 bytes). Signatures (MACs) produced by this mechanism will be taken from the start of the full 16-byte HMAC output.

Table 146142, General-length RIPE-MD 128-HMAC:

Function	Key type	Data length	Signature length
C_Sign	generic secret	any	0-16, depending on parameters
C_Verify	generic secret	any	0-16, depending on

12.32.412.28.4 RIPE-MD 128-HMAC

The RIPE-MD 128-HMAC mechanism, denoted **CKM_RIPEMD128_HMAC**, is a special case of the general-length RIPE-MD 128-HMAC mechanism in Section 12.28.312.29.3.

It has no parameter, and always produces an output of length 16.

12.32.512.28.5 RIPE-MD 160

The RIPE-MD 160 mechanism, denoted **CKM_RIPEMD160**, is a mechanism for message digesting, following the RIPE-MD 160 message-digest algorithm defined in ISO-10118.

It does not have a parameter.

Constraints on the length of data are summarized in the following table:

Table 147143, RIPE-MD 160: Data Length

Function	Data length	Digest length
C_Digest	any	20

12.32.612.28.6 General-length RIPE-MD 160-HMAC

The general-length RIPE-MD 160-HMAC mechanism, denoted **CKM_RIPEMD160_HMAC_GENERAL**, is a mechanism for signatures and verification. It uses the HMAC construction, based on the RIPE-MD 160 hash function. The keys it uses are generic secret keys.

It has a parameter, a **CK_MAC_GENERAL_PARAMS**, which holds the length in bytes of the desired output. This length should be in the range 0-20 (the output size of RIPE-MD 160 is 20 bytes). Signatures (MACs) produced by this mechanism will be taken from the start of the full 20-byte HMAC output.

Table 148144, General-length RIPE-MD 160-HMAC:

Function	Key type	Data length	Signature length
C_Sign	generic secret	any	0-20, depending on parameters
C_Verify	generic secret	any	0-20, depending on parameters

12.32.712.28.7 RIPE-MD 160-HMAC

The RIPE-MD 160-HMAC mechanism, denoted **CKM_RIPEMD160_HMAC**, is a special case of the general-length RIPE-MD 160-HMAC mechanism in Section 12.28.612.29.6.

It has no parameter, and always produces an output of length 20.

12.3312.29 SET

12.33.112.29.1 Definitions

Mechanisms:

```
CKM KEY WRAP SET OAEP
```

```
12.33.212.29.2 SET mechanism parameters
```

♦ CK_KEY_WRAP_SET_OAEP_PARAMS;
CK KEY WRAP SET OAEP PARAMS PTR

CK_KEY_WRAP_SET_OAEP_PARAMS is a structure that provides the parameters to the CKM KEY WRAP SET OAEP mechanism. It is defined as follows:

```
typedef struct CK_KEY_WRAP_SET_OAEP_PARAMS {
   CK_BYTE bBC;
   CK_BYTE_PTR pX;
   CK_ULONG ulxLen;
} CK_KEY_WRAP_SET_OAEP_PARAMS;
```

The fields of the structure have the following meanings:

bBC block contents byte

pX concatenation of hash of plaintext data (if present) and

extra data (if present)

ulXLen length in bytes of concatenation of hash of plaintext

data (if present) and extra data (if present). 0 if neither

is present

CK_KEY_WRAP_SET_OAEP_PARAMS_PTR is a pointer to a CK_KEY_WRAP_SET_OAEP_PARAMS.

12.33.312.29.3 OAEP key wrapping for SET

The OAEP key wrapping for SET mechanism, denoted **CKM_KEY_WRAP_SET_OAEP**, is a mechanism for wrapping and unwrapping a DES key with an RSA key. The hash of some plaintext data and/or some extra data may optionally be wrapped together with the DES key. This mechanism is defined in the SET protocol specifications.

It takes a parameter, a **CK_KEY_WRAP_SET_OAEP_PARAMS** structure. This structure holds the "Block Contents" byte of the data and the concatenation of the hash of

plaintext data (if present) and the extra data to be wrapped (if present). If neither the hash nor the extra data is present, this is indicated by the *ulXLen* field having the value 0.

When this mechanism is used to unwrap a key, the concatenation of the hash of plaintext data (if present) and the extra data (if present) is returned following the convention described in Section 11.2 on producing output. Note that if the inputs to **C_UnwrapKey** are such that the extra data is not returned (*e.g.*, the buffer supplied in the **CK_KEY_WRAP_SET_OAEP_PARAMS** structure is NULL_PTR), then the unwrapped key object will not be created, either.

Be aware that when this mechanism is used to unwrap a key, the bBC and pX fields of the parameter supplied to the mechanism may be modified.

If an application uses **C_UnwrapKey** with **CKM_KEY_WRAP_SET_OAEP**, it may be preferable for it simply to allocate a 128-byte buffer for the concatenation of the hash of plaintext data and the extra data (this concatenation is never larger than 128 bytes), rather than calling **C_UnwrapKey** twice. Each call of **C_UnwrapKey** with **CKM_KEY_WRAP_SET_OAEP** requires an RSA decryption operation to be performed, and this computational overhead can be avoided by this means.

12.3412.30 LYNKS

12.34.112.30.1 Definitions

Mechanisms:

CKM KEY WRAP LYNKS

12.34.212.30.2 LYNKS key wrapping

The LYNKS key wrapping mechanism, denoted **CKM_KEY_WRAP_LYNKS**, is a mechanism for wrapping and unwrapping secret keys with DES keys. It can wrap any 8-byte secret key, and it produces a 10-byte wrapped key, containing a cryptographic checksum.

It does not have a parameter.

To wrap a 8-byte secret key K with a DES key W, this mechanism performs the following steps:

- 1. Initialize two 16-bit integers, sum_1 and sum_2 , to 0.
- 2. Loop through the bytes of *K* from first to last.
 - 3. Set $sum_1 = sum_1 + the$ key byte (treat the key byte as a number in the range 0-255).
 - 4. Set $sum_2 = sum_2 + sum_1$.
- 5. Encrypt K with W in ECB mode, obtaining an encrypted key, E.
- 6. Concatenate the last 6 bytes of E with sum_2 , representing sum_2 most-significant bit first. The result is an 8-byte block, T.
- 7. Encrypt T with W in ECB mode, obtaining an encrypted checksum, C.
- 8. Concatenate *E* with the last 2 bytes of *C* to obtain the wrapped key.

When unwrapping a key with this mechanism, if the cryptographic checksum does not check out properly, an error is returned. In addition, if a DES key or CDMF key is unwrapped with this mechanism, the parity bits on the wrapped key must be set appropriately. If they are not set properly, an error is returned.

```
12.3512.31 SSL
12.35.112.31.1 Definitions
```

Mechanisms:

```
CKM_SSL3_PRE_MASTER_KEY_GEN
CKM_SSL3_MASTER_KEY_DERIVE
CKM_SSL3_KEY_AND_MAC_DERIVE
CKM_SSL3_MASTER_KEY_DERIVE_DH
CKM_SSL3_MD5_MAC
CKM_SSL3_SHA1_MAC
```

12.35.212.31.2 SSL mechanism parameters

♦ CK SSL3 RANDOM DATA

CK_SSL3_RANDOM_DATA is a structure which provides information about the random data of a client and a server in an SSL context. This structure is used by both the CKM_SSL3_MASTER_KEY_DERIVE and the CKM_SSL3_KEY_AND_MAC_DERIVE mechanisms. It is defined as follows:

```
typedef struct CK_SSL3_RANDOM_DATA {
   CK_BYTE_PTR pClientRandom;
   CK_ULONG ulClientRandomLen;
   CK_BYTE_PTR pServerRandom;
   CK_ULONG ulServerRandomLen;
} CK_SSL3_RANDOM_DATA;
```

The fields of the structure have the following meanings:

pClientRandom pointer to the client's random data

ulClientRandomLen length in bytes of the client's random data

pServerRandom pointer to the server's random data

ulServerRandomLen length in bytes of the server's random data

♦ CK_SSL3_MASTER_KEY_DERIVE_PARAMS;
CK SSL3 MASTER KEY DERIVE PARAMS PTR

CK_SSL3_MASTER_KEY_DERIVE_PARAMS is a structure that provides the parameters to the **CKM_SSL3_MASTER_KEY_DERIVE** mechanism. It is defined as follows:

```
typedef struct CK_SSL3_MASTER_KEY_DERIVE_PARAMS {
   CK_SSL3_RANDOM_DATA RandomInfo;
   CK_VERSION_PTR pVersion;
} CK_SSL3_MASTER_KEY_DERIVE_PARAMS;
```

The fields of the structure have the following meanings:

RandomInfo client's and server's random data information.

pVersion pointer to a CK_VERSION structure which receives the SSL protocol version information

CK_SSL3_MASTER_KEY_DERIVE_PARAMS_PTR is a pointer to a CK SSL3 MASTER KEY DERIVE PARAMS.

◆ CK SSL3 KEY MAT OUT; CK SSL3 KEY MAT OUT PTR

CK_SSL3_KEY_MAT_OUT is a structure that contains the resulting key handles and initialization vectors after performing a C_DeriveKey function with the CKM SSL3 KEY AND MAC DERIVE mechanism. It is defined as follows:

```
typedef struct CK_SSL3_KEY_MAT_OUT {
   CK_OBJECT_HANDLE hClientMacSecret;
   CK_OBJECT_HANDLE hServerMacSecret;
   CK_OBJECT_HANDLE hClientKey;
   CK_OBJECT_HANDLE hServerKey;
   CK_BYTE_PTR pIVClient;
   CK_BYTE_PTR pIVServer;
} CK_SSL3_KEY_MAT_OUT;
```

The fields of the structure have the following meanings:

hClientMacSecret key handle for the resulting Client MAC Secret key
 hServerMacSecret key handle for the resulting Server MAC Secret key
 hClientKey key handle for the resulting Client Secret key
 hServerKey key handle for the resulting Server Secret key

pIVClient pointer to a location which receives the initialization

vector (IV) created for the client (if any)

pIVServer pointer to a location which receives the initialization

vector (IV) created for the server (if any)

CK SSL3 KEY MAT OUT PTR is a pointer to a CK SSL3 KEY MAT OUT.

♦ CK SSL3 KEY MAT PARAMS; CK SSL3 KEY MAT PARAMS PTR

CK_SSL3_KEY_MAT_PARAMS is a structure that provides the parameters to the CKM_SSL3_KEY_AND_MAC_DERIVE mechanism. It is defined as follows:

```
typedef struct CK_SSL3_KEY_MAT_PARAMS {
   CK_ULONG ulMacSizeInBits;
   CK_ULONG ulKeySizeInBits;
   CK_ULONG ulIVSizeInBits;
   CK_BBOOL blsExport;
   CK_SSL3_RANDOM_DATA RandomInfo;
   CK_SSL3_KEY_MAT_OUT_PTR pReturnedKeyMaterial;
} CK_SSL3_KEY_MAT_PARAMS;
```

The fields of the structure have the following meanings:

ulMacSizeInBits the length (in bits) of the MACing keys agreed upon

during the protocol handshake phase

ulKeySizeInBits the length (in bits) of the secret keys agreed upon

during the protocol handshake phase

ulIVSizeInBits the length (in bits) of the IV agreed upon during the

protocol handshake phase. If no IV is required, the

length should be set to 0

bIsExport a Boolean value which indicates whether the keys have

to be derived for an export version of the protocol

RandomInfo client's and server's random data information.

pReturnedKeyMaterial points to a CK SSL3 KEY MAT OUT structures

which receives the handles for the keys generated and

the IVs

CK_SSL3_KEY_MAT_PARAMS_PTR is a pointer to a CK_SSL3_KEY_MAT_PARAMS.

<u>129. MECHANISMS</u> 363

12.35.312.31.3 Pre master key generation

Pre_master key generation in SSL 3.0, denoted CKM_SSL3_PRE_MASTER_KEY_GEN, is a mechanism which generates a 48-byte generic secret key. It is used to produce the "pre_master" key used in SSL version 3.0 for RSA-like cipher suites.

It has one parameter, a **CK_VERSION** structure, which provides the client's SSL version number.

The mechanism contributes the CKA_CLASS, CKA_KEY_TYPE, and CKA_VALUE attributes to the new key (as well as the CKA_VALUE_LEN attribute, if it is not supplied in the template). Other attributes may be specified in the template, or else are assigned default values.

The template sent along with this mechanism during a C_GenerateKey call may indicate that the object class is CKO_SECRET_KEY, the key type is CKK_GENERIC_SECRET, and the CKA_VALUE_LEN attribute has value 48. However, since these facts are all implicit in the mechanism, there is no need to specify any of them.

For this mechanism, the ulMinKeySize and ulMaxKeySize fields of the CK MECHANISM INFO structure both indicate 48 bytes.

12.35.412.31.4 Master key derivation

Master key derivation in SSL 3.0, denoted **CKM_SSL3_MASTER_KEY_DERIVE**, is a mechanism used to derive one 48-byte generic secret key from another 48-byte generic secret key. It is used to produce the "master_secret" key used in the SSL protocol from the "pre_master" key. This mechanism returns the value of the client version, which is built into the "pre_master" key as well as a handle to the derived "master_secret" key.

It has a parameter, a **CK_SSL3_MASTER_KEY_DERIVE_PARAMS** structure, which allows for the passing of random data to the token as well as the returning of the protocol version number which is part of the pre-master key. This structure is defined in Section 12.3112.32.

The mechanism contributes the CKA_CLASS, CKA_KEY_TYPE, and CKA_VALUE attributes to the new key (as well as the CKA_VALUE_LEN attribute, if it is not supplied in the template). Other attributes may be specified in the template; otherwise they are assigned default values.

The template sent along with this mechanism during a C_DeriveKey call may indicate that the object class is CKO_SECRET_KEY, the key type is CKK_GENERIC_SECRET, and the CKA_VALUE_LEN attribute has value 48.

However, since these facts are all implicit in the mechanism, there is no need to specify any of them.

This mechanism has the following rules about key sensitivity and extractability:

- The CKA_SENSITIVE and CKA_EXTRACTABLE attributes in the template for the new key can both be specified to be either TRUE or FALSE. If omitted, these attributes each take on some default value.
- If the base key has its CKA_ALWAYS_SENSITIVE attribute set to FALSE, then the derived key will as well. If the base key has its CKA_ALWAYS_SENSITIVE attribute set to TRUE, then the derived key has its CKA_ALWAYS_SENSITIVE attribute set to the same value as its CKA_SENSITIVE attribute.
- Similarly, if the base key has its CKA_NEVER_EXTRACTABLE attribute set to FALSE, then the derived key will, too. If the base key has its CKA_NEVER_EXTRACTABLE attribute set to TRUE, then the derived key has its CKA_NEVER_EXTRACTABLE attribute set to the *opposite* value from its CKA_EXTRACTABLE attribute.

For this mechanism, the ulMinKeySize and ulMaxKeySize fields of the **CK MECHANISM INFO** structure both indicate 48 bytes.

Note that the **CK_VERSION** structure pointed to by the **CK_SSL3_MASTER_KEY_DERIVE_PARAMS** structure's *pVersion* field will be modified by the **C_DeriveKey** call. In particular, when the call returns, this structure will hold the SSL version associated with the supplied pre_master key.

Note that this mechanism is only useable for cipher suites that use a 48-byte "pre_master" secret with an embedded version number. This includes the RSA cipher suites, but excludes the Diffie-Hellman cipher suites.

12.35.512.31.5 Master key derivation for Diffie-Hellman

Master key derivation for Diffie-Hellman in SSL 3.0, denoted **CKM_SSL3_MASTER_KEY_DERIVE_DH**, is a mechanism used to derive one 48-byte generic secret key from another arbitrary length generic secret key. It is used to produce the "master_secret" key used in the SSL protocol from the "pre_master" key.

It has a parameter, a **CK_SSL3_MASTER_KEY_DERIVE_PARAMS** structure, which allows for the passing of random data to the token. This structure is defined in Section 12.3112.32. The *pVersion* field of the structure must be set to NULL_PTR since the version number is not embedded in the "pre_master" key as it is for RSA-like cipher suites.

The mechanism contributes the CKA_CLASS, CKA_KEY_TYPE, and CKA_VALUE attributes to the new key (as well as the CKA_VALUE_LEN attribute, if it is not supplied in the template). Other attributes may be specified in the template, or else are assigned default values.

The template sent along with this mechanism during a C_DeriveKey call may indicate that the object class is CKO_SECRET_KEY, the key type is CKK_GENERIC_SECRET, and the CKA_VALUE_LEN attribute has value 48. However, since these facts are all implicit in the mechanism, there is no need to specify any of them.

This mechanism has the following rules about key sensitivity and extractability:

- The CKA_SENSITIVE and CKA_EXTRACTABLE attributes in the template for the new key can both be specified to be either TRUE or FALSE. If omitted, these attributes each take on some default value.
- If the base key has its CKA_ALWAYS_SENSITIVE attribute set to FALSE, then the derived key will as well. If the base key has its CKA_ALWAYS_SENSITIVE attribute set to TRUE, then the derived key has its CKA_ALWAYS_SENSITIVE attribute set to the same value as its CKA_SENSITIVE attribute.
- Similarly, if the base key has its CKA_NEVER_EXTRACTABLE attribute set to FALSE, then the derived key will, too. If the base key has its CKA_NEVER_EXTRACTABLE attribute set to TRUE, then the derived key has its CKA_NEVER_EXTRACTABLE attribute set to the *opposite* value from its CKA_EXTRACTABLE attribute.

For this mechanism, the ulMinKeySize and ulMaxKeySize fields of the **CK MECHANISM INFO** structure both indicate 48 bytes.

Note that this mechanism is only useable for cipher suites that do not use a fixed length 48-byte "pre_master" secret with an embedded version number. This includes the Diffie-Hellman cipher suites, but excludes the RSA cipher suites.

12.35.612.31.6 Key and MAC derivation

Key, MAC and IV derivation in SSL 3.0, denoted CKM_SSL3_KEY_AND_MAC_DERIVE, is a mechanism used to derive the appropriate cryptographic keying material used by a "CipherSuite" from the "master_secret" key and random data. This mechanism returns the key handles for the keys generated in the process, as well as the IVs created.

It has a parameter, a **CK_SSL3_KEY_MAT_PARAMS** structure, which allows for the passing of random data as well as the characteristic of the cryptographic material for the

given CipherSuite and a pointer to a structure which receives the handles and IVs which were generated. This structure is defined in Section 12.3112.32.

This mechanism contributes to the creation of four distinct keys on the token and returns two IVs (if IVs are requested by the caller) back to the caller. The keys are all given an object class of **CKO SECRET KEY**.

The two MACing keys ("client_write_MAC_secret" and "server_write_MAC_secret") are always given a type of **CKK_GENERIC_SECRET**. They are flagged as valid for signing, verification, and derivation operations.

The other two keys ("client_write_key" and "server_write_key") are typed according to information found in the template sent along with this mechanism during a **C_DeriveKey** function call. By default, they are flagged as valid for encryption, decryption, and derivation operations.

IVs will be generated and returned if the *ulIVSizeInBits* field of the **CK_SSL_KEY_MAT_PARAMS** field has a nonzero value. If they are generated, their length in bits will agree with the value in the *ulIVSizeInBits* field.

All four keys inherit the values of the CKA_SENSITIVE, CKA_ALWAYS_SENSITIVE, CKA_EXTRACTABLE, and CKA_NEVER_EXTRACTABLE attributes from the base key. The template provided to C_DeriveKey may not specify values for any of these attributes which differ from those held by the base key.

Note that the CK_SSL3_KEY_MAT_OUT structure pointed to by the CK_SSL3_KEY_MAT_PARAMS structure's *pReturnedKeyMaterial* field will be modified by the C_DeriveKey call. In particular, the four key handle fields in the CK_SSL3_KEY_MAT_OUT structure will be modified to hold handles to the newly-created keys; in addition, the buffers pointed to by the CK_SSL3_KEY_MAT_OUT structure's *pIVClient* and *pIVServer* fields will have IVs returned in them (if IVs are requested by the caller). Therefore, these two fields must point to buffers with sufficient space to hold any IVs that will be returned.

This mechanism departs from the other key derivation mechanisms in Cryptoki in its returned information. For most key-derivation mechanisms, C_DeriveKey returns a single key handle as a result of a successful completion. However, since the CKM_SSL3_KEY_AND_MAC_DERIVE mechanism returns all of its key handles in the CK_SSL3_KEY_MAT_OUT structure pointed to by the CK_SSL3_KEY_MAT_PARAMS structure specified as the mechanism parameter, the parameter *phKey* passed to C_DeriveKey is unnecessary, and should be a NULL_PTR.

If a call to **C_DeriveKey** with this mechanism fails, then *none* of the four keys will be created on the token.

12.35.712.31.7 MD5 MACing in SSL 3.0

MD5 MACing in SSL3.0, denoted **CKM_SSL3_MD5_MAC**, is a mechanism for single-and multiple-part signatures (data authentication) and verification using MD5, based on the SSL 3.0 protocol. This technique is very similar to the HMAC technique.

It has a parameter, a **CK_MAC_GENERAL_PARAMS**, which specifies the length in bytes of the signatures produced by this mechanism.

Constraints on key types and the length of input and output data are summarized in the following table:

Table <u>149</u>145, MD5 MACing in SSL 3.0: Key And Data Length

Function	Key type	Data length	Signature length
C_Sign	generic secret	any	4-8, depending on parameters
C_Verify	generic secret	any	4-8, depending on parameters

For this mechanism, the *ulMinKeySize* and *ulMaxKeySize* fields of the **CK_MECHANISM_INFO** structure specify the supported range of generic secret key sizes, in bits.

12.35.812.31.8 SHA-1 MACing in SSL 3.0

SHA-1 MACing in SSL3.0, denoted **CKM_SSL3_SHA1_MAC**, is a mechanism for single- and multiple-part signatures (data authentication) and verification using SHA-1, based on the SSL 3.0 protocol. This technique is very similar to the HMAC technique.

It has a parameter, a **CK_MAC_GENERAL_PARAMS**, which specifies the length in bytes of the signatures produced by this mechanism.

Constraints on key types and the length of input and output data are summarized in the following table:

Table 150146, SHA-1 MACing in SSL 3.0: Key And Data Length

Function	Key type	Data length	Signature length
C_Sign	generic secret	any	4-8, depending on parameters
C_Verify	generic secret	any	4-8, depending on parameters

For this mechanism, the *ulMinKeySize* and *ulMaxKeySize* fields of the **CK_MECHANISM_INFO** structure specify the supported range of generic secret key sizes, in bits.

12.3612.32 TLS

Details can be found in [TLS].

12.36.112.32.1 Definitions

Mechanisms:

```
CKM_TLS_PRE_MASTER_KEY_GEN
CKM_TLS_MASTER_KEY_DERIVE
CKM_TLS_KEY_AND_MAC_DERIVE
CKM_TLS_MASTER_KEY_DERIVE_DH
CKM_TLS_PRF
```

12.36.212.32.2 TLS mechanism parameters

♦ CK TLS PRF PARAMS; CK TLS PRF PARAMS PTR

CK_TLS_PRF_PARAMS is a structure, which provides the parameters to the **CKM TLS PRF** mechanism. It is defined as follows:

```
typedef struct CK_TLS_PRF_PARAMS {
   CK_BYTE_PTR     pSeed;
   CK_ULONG     ulSeedLen;
   CK_BYTE_PTR     pLabel;
   CK_ULONG     ulLabelLen;
   CK_BYTE_PTR     pOutput;
   CK_ULONG_PTR     pulOutputLen;
} CK_TLS_PRF_PARAMS;
```

The fields of the structure have the following meanings:

pSeed pointer to the input seed

ulSeedLen length in bytes of the input seed

pLabel pointer to the identifying label

ulLabelLen length in bytes of the identifying label

pOutput pointer receiving the output of the operation

pulOutputLen pointer to the length in bytes that the output to be

created shall have, has to hold the desired length as input and will receive the calculated length as

output

CK TLS PRF PARAMS PTR is a pointer to a CK TLS PRF PARAMS.

12.36.312.32.3 TLS PRF (pseudorandom function)

PRF (pseudo random function) in TLS, denoted **CKM_TLS_PRF**, is a mechanism used to produce a securely generated pseudo-random output of arbitrary length. The keys it uses are generic secret keys.

It has a parameter, a **CK_TLS_PRF_PARAMS** structure, which allows for the passing of the input seed and its length, the passing of an identifying label and its length and the passing of the length of the output to the token and for receiving the output.

This mechanism produces securely generated pseudo-random output of the length specified in the parameter.

This mechanism departs from the other key derivation mechanisms in Cryptoki in not using the template sent along with this mechanism during a **C_DeriveKey** function call, which means the template shall be a NULL_PTR. For most key-derivation mechanisms, **C_DeriveKey** returns a single key handle as a result of a successful completion. However, since the **CKM_TLS_PRF** mechanism returns the requested number of output bytes in the **CK_TLS_PRF_PARAMS** structure specified as the mechanism parameter, the parameter *phKey* passed to **C_DeriveKey** is unnecessary, and should be a NULL PTR.

If a call to C **DeriveKey** with this mechanism fails, then no output will be generated.

12.36.412.32.4 Pre_master key generation

Pre_master key generation in TLS 1.0, denoted **CKM_TLS_PRE_MASTER_KEY_GEN**, is a mechanism which generates a 48-byte generic secret key. It is used to produce the "pre_master" key used in TLS version 1.0 for RSA-like cipher suites.

It has one parameter, a **CK_VERSION** structure, which provides the client's TLS version number.

The mechanism contributes the CKA_CLASS, CKA_KEY_TYPE, and CKA_VALUE attributes to the new key (as well as the CKA_VALUE_LEN attribute, if it is not supplied in the template). Other attributes may be specified in the template, or else are assigned default values.

The template sent along with this mechanism during a C_GenerateKey call may indicate that the object class is CKO_SECRET_KEY, the key type is CKK_GENERIC_SECRET, and the CKA_VALUE_LEN attribute has value 48. However, since these facts are all implicit in the mechanism, there is no need to specify any of them.

For this mechanism, the ulMinKeySize and ulMaxKeySize fields of the **CK MECHANISM INFO** structure both indicate 48 bytes.

12.36.512.32.5 Master key derivation

Master key derivation in TLS 1.0, denoted **CKM_TLS_MASTER_KEY_DERIVE**, is a mechanism used to derive one 48-byte generic secret key from another 48-byte generic secret key. It is used to produce the "master_secret" key used in the TLS protocol from the "pre_master" key. This mechanism returns the value of the client version, which is built into the "pre_master" key as well as a handle to the derived "master secret" key.

It has a parameter, a **CK_SSL3_MASTER_KEY_DERIVE_PARAMS** structure, which allows for the passing of random data to the token as well as the returning of the protocol version number which is part of the pre-master key. This structure is defined in Section 12.3112.32.

The mechanism contributes the CKA_CLASS, CKA_KEY_TYPE, and CKA_VALUE attributes to the new key (as well as the CKA_VALUE_LEN attribute, if it is not supplied in the template). Other attributes may be specified in the template, or else are assigned default values.

The template sent along with this mechanism during a C_DeriveKey call may indicate that the object class is CKO_SECRET_KEY, the key type is CKK_GENERIC_SECRET, and the CKA_VALUE_LEN attribute has value 48. However, since these facts are all implicit in the mechanism, there is no need to specify any of them.

This mechanism has the following rules about key sensitivity and extractability:

- The CKA_SENSITIVE and CKA_EXTRACTABLE attributes in the template for the new key can both be specified to be either TRUE or FALSE. If omitted, these attributes each take on some default value.
- If the base key has its CKA_ALWAYS_SENSITIVE attribute set to FALSE, then the derived key will as well. If the base key has its CKA_ALWAYS_SENSITIVE attribute set to TRUE, then the derived key has its CKA_ALWAYS_SENSITIVE attribute set to the same value as its CKA_SENSITIVE attribute.
- Similarly, if the base key has its CKA_NEVER_EXTRACTABLE attribute set to FALSE, then the derived key will, too. If the base key has its CKA_NEVER_EXTRACTABLE attribute set to TRUE, then the derived key has its CKA_NEVER_EXTRACTABLE attribute set to the *opposite* value from its CKA_EXTRACTABLE attribute.

For this mechanism, the ulMinKeySize and ulMaxKeySize fields of the **CK MECHANISM INFO** structure both indicate 48 bytes.

Note that the CK_VERSION structure pointed to by the CK SSL3 MASTER KEY DERIVE PARAMS structure's pVersion field will be

modified by the **C_DeriveKey** call. In particular, when the call returns, this structure will hold the SSL version associated with the supplied pre master key.

Note that this mechanism is only useable for cipher suites that use a 48-byte "pre_master" secret with an embedded version number. This includes the RSA cipher suites, but excludes the Diffie-Hellman cipher suites.

12.36.612.32.6 Master key derivation for Diffie-Hellman

Master key derivation for Diffie-Hellman in TLS 1.0, denoted **CKM_TLS_MASTER_KEY_DERIVE_DH**, is a mechanism used to derive one 48-byte generic secret key from another arbitrary length generic secret key. It is used to produce the "master_secret" key used in the TLS protocol from the "pre_master" key.

It has a parameter, a **CK_SSL3_MASTER_KEY_DERIVE_PARAMS** structure, which allows for the passing of random data to the token. This structure is defined in Section 12.3112.32. The *pVersion* field of the structure must be set to NULL_PTR since the version number is not embedded in the "pre_master" key as it is for RSA-like cipher suites.

The mechanism contributes the CKA_CLASS, CKA_KEY_TYPE, and CKA_VALUE attributes to the new key (as well as the CKA_VALUE_LEN attribute, if it is not supplied in the template). Other attributes may be specified in the template, or else are assigned default values.

The template sent along with this mechanism during a C_DeriveKey call may indicate that the object class is CKO_SECRET_KEY, the key type is CKK_GENERIC_SECRET, and the CKA_VALUE_LEN attribute has value 48. However, since these facts are all implicit in the mechanism, there is no need to specify any of them.

This mechanism has the following rules about key sensitivity and extractability:

- The CKA_SENSITIVE and CKA_EXTRACTABLE attributes in the template for the new key can both be specified to be either TRUE or FALSE. If omitted, these attributes each take on some default value.
- If the base key has its CKA_ALWAYS_SENSITIVE attribute set to FALSE, then the derived key will as well. If the base key has its CKA_ALWAYS_SENSITIVE attribute set to TRUE, then the derived key has its CKA_ALWAYS_SENSITIVE attribute set to the same value as its CKA_SENSITIVE attribute.
- Similarly, if the base key has its **CKA_NEVER_EXTRACTABLE** attribute set to FALSE, then the derived key will, too. If the base key has its **CKA_NEVER_EXTRACTABLE** attribute set to TRUE, then the derived key has

its CKA_NEVER_EXTRACTABLE attribute set to the *opposite* value from its CKA EXTRACTABLE attribute.

For this mechanism, the ulMinKeySize and ulMaxKeySize fields of the **CK MECHANISM INFO** structure both indicate 48 bytes.

Note that this mechanism is only useable for cipher suites that do not use a fixed length 48-byte "pre_master" secret with an embedded version number. This includes the Diffie-Hellman cipher suites, but excludes the RSA cipher suites.

12.36.712.32.7 Key and MAC derivation

Key, MAC and IV derivation in TLS 1.0, denoted CKM_TLS_KEY_AND_MAC_DERIVE, is a mechanism used to derive the appropriate cryptographic keying material used by a "CipherSuite" from the "master_secret" key and random data. This mechanism returns the key handles for the keys generated in the process, as well as the IVs created.

It has a parameter, a **CK_SSL3_KEY_MAT_PARAMS** structure, which allows for the passing of random data as well as the characteristic of the cryptographic material for the given CipherSuite and a pointer to a structure which receives the handles and IVs which were generated. This structure is defined in Section 12.3112.32.

This mechanism contributes to the creation of four distinct keys on the token and returns two IVs (if IVs are requested by the caller) back to the caller. The keys are all given an object class of **CKO_SECRET_KEY**.

The two MACing keys ("client_write_MAC_secret" and "server_write_MAC_secret") are always given a type of **CKK_GENERIC_SECRET**. They are flagged as valid for signing, verification, and derivation operations.

The other two keys ("client_write_key" and "server_write_key") are typed according to information found in the template sent along with this mechanism during a **C_DeriveKey** function call. By default, they are flagged as valid for encryption, decryption, and derivation operations.

IVs will be generated and returned if the *ulIVSizeInBits* field of the **CK_SSL_KEY_MAT_PARAMS** field has a nonzero value. If they are generated, their length in bits will agree with the value in the *ulIVSizeInBits* field.

All four keys inherit the values of the CKA_SENSITIVE, CKA_ALWAYS_SENSITIVE, CKA_EXTRACTABLE, and CKA_NEVER_EXTRACTABLE attributes from the base key. The template provided to C_DeriveKey may not specify values for any of these attributes which differ from those held by the base key.

Note that the CK_SSL3_KEY_MAT_OUT structure pointed to by the CK_SSL3_KEY_MAT_PARAMS structure's *pReturnedKeyMaterial* field will be modified by the C_DeriveKey call. In particular, the four key handle fields in the CK_SSL3_KEY_MAT_OUT structure will be modified to hold handles to the newly-created keys; in addition, the buffers pointed to by the CK_SSL3_KEY_MAT_OUT structure's *pIVClient* and *pIVServer* fields will have IVs returned in them (if IVs are requested by the caller). Therefore, these two fields must point to buffers with sufficient space to hold any IVs that will be returned.

This mechanism departs from the other key derivation mechanisms in Cryptoki in its returned information. For most key-derivation mechanisms, C_DeriveKey returns a single key handle as a result of a successful completion. However, since the CKM_SSL3_KEY_AND_MAC_DERIVE mechanism returns all of its key handles in the CK_SSL3_KEY_MAT_OUT structure pointed to by the CK_SSL3_KEY_MAT_PARAMS structure specified as the mechanism parameter, the parameter *phKey* passed to C_DeriveKey is unnecessary, and should be a NULL_PTR.

If a call to **C_DeriveKey** with this mechanism fails, then *none* of the four keys will be created on the token.

12.3712.33 WTLS

Details can be found in [WTLS].

When comparing the existing TLS mechanisms with these extensions to support WTLS one could argue that there would be no need to have distinct handling of the client and server side of the handshake. However, since in WTLS the server and client use different sequence numbers, there could be instances (e.g. when WTLS is used to protect asynchronous protocols) where sequence numbers on the client and server side differ, and hence this motivates the introduced split.

12.37.112.33.1 Definitions

Mechanisms:

```
CKM_WTLS_PRE_MASTER_KEY_GEN
CKM_WTLS_MASTER_KEY_DERIVE
CKM_WTLS_MASTER_KEY_DERIVE_DH_ECC
CKM_WTLS_PRF
CKM_WTLS_SERVER_KEY_AND_MAC_DERIVE
CKM_WTLS_CLIENT_KEY_AND_MAC_DERIVE
```

12.37.212.33.2 WTLS mechanism parameters

♦ CK_WTLS_RANDOM_DATA; CK_WTLS_RANDOM_DATA_PTR

CK_WTLS_RANDOM_DATA is a structure, which provides information about the random data of a client and a server in a WTLS context. This structure is used by the **CKM_WTLS_MASTER_KEY_DERIVE** mechanism. It is defined as follows:

```
typedef struct CK_WTLS_RANDOM_DATA {
   CK_BYTE_PTR pClientRandom;
   CK_ULONG ulClientRandomLen;
   CK_BYTE_PTR pServerRandom;
   CK_ULONG ulServerRandomLen;
} CK_WTLS_RANDOM_DATA;
```

The fields of the structure have the following meanings:

pClientRandom pointer to the client's random data

ulClientRandomLen length in bytes of the client's random

data

pServerRandom pointer to the server's random data

ulServerRandomLen length in bytes of the server's

random data

CK_WTLS_RANDOM_DATA_PTR is a pointer to a CK_WTLS_RANDOM_DATA.

♦ CK_WTLS_MASTER_KEY_DERIVE_PARAMS;
CK WTLS MASTER KEY DERIVE PARAMS PTR

CK_WTLS_MASTER_KEY_DERIVE_PARAMS is a structure, which provides the parameters to the CKM_WTLS_MASTER_KEY_DERIVE mechanism. It is defined as follows:

The fields of the structure have the following meanings:

DigestMechanism the mechanism type of the digest mechanism to be used (possible types

can be found in [WTLS])

RandomInfo Client's and server's random data

information

pVersion pointer to a CK BYTE which

receives the WTLS protocol version

information

CK_WTLS_MASTER_KEY_DERIVE_PARAMS_PTR is a pointer to a CK_WTLS_MASTER_KEY_DERIVE_PARAMS.

◆ CK WTLS PRF PARAMS; CK WTLS PRF PARAMS PTR

CK_WTLS_PRF_PARAMS is a structure, which provides the parameters to the **CKM WTLS PRF** mechanism. It is defined as follows:

The fields of the structure have the following meanings:

DigestMechanism the mechanism type of the digest mechanism to be used (possible types

can be found in [WTLS])

pSeed pointer to the input seed

ulSeedLen length in bytes of the input seed

pLabel pointer to the identifying label

ulLabelLen length in bytes of the identifying

label

pOutput pointer receiving the output of the

operation

pulOutputLen pointer to the length in bytes that the

output to be created shall have, has to hold the desired length as input and will receive the calculated length as

output

CK_WTLS_PRF_PARAMS_PTR is a pointer to a CK_WTLS_PRF_PARAMS.

♦ CK WTLS KEY MAT OUT; CK WTLS KEY MAT OUT PTR

CK_WTLS_KEY_MAT_OUT is a structure that contains the resulting key handles and initialization vectors after performing a C_DeriveKey function with the CKM_WTLS_SEVER_KEY_AND_MAC_DERIVE or with the CKM_WTLS_CLIENT_KEY_AND_MAC_DERIVE mechanism. It is defined as follows:

```
typedef struct CK_WTLS_KEY_MAT_OUT {
   CK_OBJECT_HANDLE hMacSecret;
   CK_OBJECT_HANDLE hKey;
   CK_BYTE_PTR pIV;
} CK_WTLS_KEY_MAT_OUT;
```

The fields of the structure have the following meanings:

hMacSecret Key handle for the resulting MAC

secret key

hKey Key handle for the resulting secret key

Pointer to a location which receives pIV the initialization vector (IV) created

(if any)

CK_WTLS_KEY_MAT_OUT _PTR is a pointer to a CK_WTLS_KEY_MAT_OUT.

♦ CK WTLS KEY MAT PARAMS; CK WTLS KEY MAT PARAMS PTR

CK_WTLS_KEY_MAT_PARAMS is a structure that provides the parameters to the CKM_WTLS_SEVER_KEY_AND_MAC_DERIVE and the CKM_WTLS_CLIENT_KEY_AND_MAC_DERIVE mechanisms. It is defined as follows:

```
typedef struct CK_WTLS_KEY_MAT_PARAMS {
 CK_MECHANISM_TYPE
                         DigestMechanism;
 CK ULONG
                         ulMacSizeInBits;
 CK ULONG
                         ulKeySizeInBits;
                         ulIVSizeInBits;
 CK_ULONG
 CK_ULONG
                          ulSequenceNumber;
 CK BBOOL
                         blsExport;
 CK_WTLS_RANDOM_DATA
                         RandomInfo;
 CK WTLS KEY MAT OUT PTR pReturnedKeyMaterial;
} CK_WTLS_KEY_MAT_PARAMS;
```

The fields of the structure have the following meanings:

DigestMechanism the mechanism type of the digest

mechanism to be used (possible types

can be found in [WTLS])

ulMacSizeInBits the length (in bits) of the MACing key

agreed upon during the protocol

handshake phase

ulKevSizeInBits the length (in bits) of the secret key

agreed upon during the handshake

phase

ulIVSizeInBits the length (in bits) of the IV agreed

upon during the handshake phase. If no IV is required, the length should be set

to 0.

ulSequenceNumber The current sequence number used for

records sent by the client and server

respectively

bIsExport a boolean value which indicates

whether the keys have to be derived for an export version of the protocol. If this

value is true (i.e. the keys are

exportable) then *ulKeySizeInBits* is the

length of the key in bits before

expansion. The length of the key after

expansion is determined by the

information found in the template sent along with this mechanism during a

C DeriveKey function call (either the

CKA_KEY_TYPE or the CKA_VALUE_LEN attribute).

RandomInfo client's and server's random data

information

pReturnedKeyMaterial points to a

CK_WTLS_KEY_MAT_OUT

structure which receives the handles for

the keys generated and the IV

CK_WTLS_KEY_MAT_PARAMS_PTR is a pointer to a CK_WTLS_KEY_MAT_PARAMS.

12.37.312.33.3 Pre master secret key generation for RSA key exchange suite

Pre master secret key generation for the RSA key exchange suite in WTLS denoted **CKM_WTLS_PRE_MASTER_KEY_GEN**, is a mechanism, which generates a variable length secret key. It is used to produce the pre master secret key for RSA key exchange suite used in WTLS. This mechanism returns a handle to the pre master secret key.

It has one parameter, a **CK BYTE**, which provides the client's WTLS version.

The mechanism contributes the CKA_CLASS, CKA_KEY_TYPE and CKA_VALUE attributes to the new key (as well as the CKA_VALUE_LEN attribute, if it is not supplied in the template). Other attributes may be specified in the template, or else are assigned default values.

The template sent along with this mechanism during a C_GenerateKey call may indicate that the object class is CKO_SECRET_KEY, the key type is

CKK_GENERIC_SECRET, and the **CKA_VALUE_LEN** attribute indicates the length of the pre master secret key.

For this mechanism, the ulMinKeySize field of the **CK_MECHANISM_INFO** structure shall indicate 20 bytes.

12.37.412.33.4 Master secret key derivation

Master secret derivation in WTLS, denoted CKM_WTLS_MASTER_KEY_DERIVE, is a mechanism used to derive a 20 byte generic secret key from variable length secret key. It is used to produce the master secret key used in WTLS from the pre master secret key. This mechanism returns the value of the client version, which is built into the pre master secret key as well as a handle to the derived master secret key.

It has a parameter, a **CK_WTLS_MASTER_KEY_DERIVE_PARAMS** structure, which allows for passing the mechanism type of the digest mechanism to be used as well

as the passing of random data to the token as well as the returning of the protocol version number which is part of the pre master secret key.

The mechanism contributes the **CKA_CLASS**, **CKA_KEY_TYPE**, and **CKA_VALUE** attributes to the new key (as well as the **CKA_VALUE_LEN** attribute, if it is not supplied in the template). Other attributes may be specified in the template, or else are assigned default values.

The template sent along with this mechanism during a C_DeriveKey call may indicate that the object class is CKO_SECRET_KEY, the key type is

CKK_GENERIC_SECRET, and the **CKA_VALUE_LEN** attribute has value 20. However, since these facts are all implicit in the mechanism, there is no need to specify any of them.

This mechanism has the following rules about key sensitivity and extractability:

The CKA_SENSITIVE and CKA_EXTRACTABLE attributes in the template for the new key can both be specified to be either TRUE or FALSE. If omitted, these attributes each take on some default value.

If the base key has its **CKA_ALWAYS_SENSITIVE** attribute set to FALSE, then the derived key will as well. If the base key has its **CKA_ALWAYS_SENSITIVE** attribute set to TRUE, then the derived key has its **CKA_ALWAYS_SENSITIVE** attribute set to the same value as its **CKA_SENSITIVE** attribute.

Similarly, if the base key has its **CKA_NEVER_EXTRACTABLE** attribute set to FALSE, then the derived key will, too. If the base key has its

CKA_NEVER_EXTRACTABLE attribute set to TRUE, then the derived key has its **CKA_NEVER_EXTRACTABLE** attribute set to the *opposite* value from its **CKA_EXTRACTABLE** attribute.

For this mechanism, the ulMinKeySize and ulMaxKeySize fields of the **CK_MECHANISM_INFO** structure both indicate 20 bytes.

Note that the **CK_BYTE** pointed to by the

CK_WTLS_MASTER_KEY_DERIVE_PARAMS structure's *pVersion* field will be modified by the **C_DeriveKey** call. In particular, when the call returns, this byte will hold the WTLS version associated with the supplied pre master secret key.

Note that this mechanism is only useable for key exchange suites that use a 20-byte pre master secret key with an embedded version number. This includes the RSA key exchange suites, but excludes the Diffie-Hellman and Elliptic Curve Cryptography key exchange suites.

<u>12.37.512.33.5</u> Master secret key derivation for Diffie-Hellman and Elliptic Curve Cryptography

Master secret derivation for Diffie-Hellman and Elliptic Curve Cryptography in WTLS, denoted **CKM_WTLS_MASTER_KEY_DERIVE_DH_ECC**, is a mechanism used to derive a 20 byte generic secret key from variable length secret key. It is used to produce

the master secret key used in WTLS from the pre master secret key. This mechanism returns a handle to the derived master secret key.

It has a parameter, a **CK_WTLS_MASTER_KEY_DERIVE_PARAMS** structure, which allows for the passing of the mechanism type of the digest mechanism to be used as well as random data to the token. The *pVersion* field of the structure must be set to NULL_PTR since the version number is not embedded in the pre master secret key as it is for RSA-like key exchange suites.

The mechanism contributes the **CKA_CLASS**, **CKA_KEY_TYPE**, and **CKA_VALUE** attributes to the new key (as well as the **CKA_VALUE_LEN** attribute, if it is not supplied in the template). Other attributes may be specified in the template, or else are assigned default values.

The template sent along with this mechanism during a C_DeriveKey call may indicate that the object class is CKO SECRET KEY, the key type is

CKK_GENERIC_SECRET, and the **CKA_VALUE_LEN** attribute has value 20. However, since these facts are all implicit in the mechanism, there is no need to specify any of them.

This mechanism has the following rules about key sensitivity and extractability:

The CKA_SENSITIVE and CKA_EXTRACTABLE attributes in the template for the new key can both be specified to be either TRUE or FALSE. If omitted, these attributes each take on some default value.

If the base key has its **CKA_ALWAYS_SENSITIVE** attribute set to FALSE, then the derived key will as well. If the base key has its **CKA_ALWAYS_SENSITIVE** attribute set to TRUE, then the derived key has its **CKA_ALWAYS_SENSITIVE** attribute set to the same value as its **CKA_SENSITIVE** attribute.

Similarly, if the base key has its **CKA_NEVER_EXTRACTABLE** attribute set to FALSE, then the derived key will, too. If the base key has its

CKA_NEVER_EXTRACTABLE attribute set to TRUE, then the derived key has its CKA_NEVER_EXTRACTABLE attribute set to the *opposite* value from its CKA_EXTRACTABLE attribute.

For this mechanism, the ulMinKeySize and ulMaxKeySize fields of the **CK MECHANISM INFO** structure both indicate 20 bytes.

Note that this mechanism is only useable for key exchange suites that do not use a fixed length 20-byte pre master secret key with an embedded version number. This includes the Diffie-Hellman and Elliptic Curve Cryptography key exchange suites, but excludes the RSA key exchange suites.

12.37.612.33.6 WTLS PRF (pseudorandom function)

PRF (pseudo random function) in WTLS, denoted **CKM_WTLS_PRF**, is a mechanism used to produce a securely generated pseudo-random output of arbitrary length. The keys it uses are generic secret keys.

It has a parameter, a **CK_WTLS_PRF_PARAMS** structure, which allows for passing the mechanism type of the digest mechanism to be used, the passing of the input seed and its length, the passing of an identifying label and its length and the passing of the length of the output to the token and for receiving the output.

This mechanism produces securely generated pseudo-random output of the length specified in the parameter.

This mechanism departs from the other key derivation mechanisms in Cryptoki in not using the template sent along with this mechanism during a C_DeriveKey function call, which means the template shall be a NULL_PTR. For most key-derivation mechanisms, C_DeriveKey returns a single key handle as a result of a successful completion. However, since the CKM_WTLS_PRF mechanism returns the requested number of output bytes in the CK_WTLS_PRF_PARAMS structure specified as the mechanism parameter, the parameter *phKey* passed to C_DeriveKey is unnecessary, and should be a NULL PTR.

If a call to C **DeriveKey** with this mechanism fails, then no output will be generated.

12.37.712.33.7 Server Key and MAC derivation

Server key, MAC and IV derivation in WTLS, denoted

CKM_WTLS_SERVER_KEY_AND_MAC_DERIVE, is a mechanism used to derive the appropriate cryptographic keying material used by a cipher suite from the master secret key and random data. This mechanism returns the key handles for the keys generated in the process, as well as the IV created.

It has a parameter, a **CK_WTLS_KEY_MAT_PARAMS** structure, which allows for the passing of the mechanism type of the digest mechanism to be used, random data, the characteristic of the cryptographic material for the given cipher suite, and a pointer to a structure which receives the handles and IV which were generated.

This mechanism contributes to the creation of two distinct keys and returns one IV (if an IV is requested by the caller) back to the caller. The keys are all given an object class of **CKO SECRET KEY**.

The MACing key (server write MAC secret) is always given a type of **CKK_GENERIC_SECRET**. It is flagged as valid for signing, verification and derivation operations.

The other key (server write key) is typed according to information found in the template sent along with this mechanism during a **C_DeriveKey** function call. By default, it is flagged as valid for encryption, decryption, and derivation operations.

An IV (server write IV) will be generated and returned if the *ulIVSizeInBits* field of the **CK_WTLS_KEY_MAT_PARAMS** field has a nonzero value. If it is generated, its length in bits will agree with the value in the *ulIVSizeInBits* field

Both keys inherit the values of the CKA_SENSITIVE, CKA_ALWAYS_SENSITIVE, CKA_EXTRACTABLE, and CKA_NEVER_EXTRACTABLE attributes from the

<u>129. MECHANISMS</u> 383

base key. The template provided to **C_DeriveKey** may not specify values for any of these attributes that differ from those held by the base key.

Note that the CK_WTLS_KEY_MAT_OUT structure pointed to by the CK_WTLS_KEY_MAT_PARAMS structure's *pReturnedKeyMaterial* field will be modified by the C_DeriveKey call. In particular, the two key handle fields in the CK_WTLS_KEY_MAT_OUT structure will be modified to hold handles to the newly-created keys; in addition, the buffer pointed to by the CK_WTLS_KEY_MAT_OUT structure's *pIV* field will have the IV returned in them (if an IV is requested by the caller). Therefore, this field must point to a buffer with sufficient space to hold any IV that will be returned.

This mechanism departs from the other key derivation mechanisms in Cryptoki in its returned information. For most key-derivation mechanisms, C_DeriveKey returns a single key handle as a result of a successful completion. However, since the CKM_WTLS_SERVER_KEY_AND_MAC_DERIVE mechanism returns all of its key handles in the CK_WTLS_KEY_MAT_OUT structure pointed to by the CK_WTLS_KEY_MAT_PARAMS structure specified as the mechanism parameter, the parameter *phKey* passed to C_DeriveKey is unnecessary, and should be a NULL PTR.

If a call to **C_DeriveKey** with this mechanism fails, then *none* of the two keys will be created

12.37.812.33.8 Client key and MAC derivation

Client key, MAC and IV derivation in WTLS, denoted CKM_WTLS_CLIENT_KEY_AND_MAC_DERIVE, is a mechanism used to derive the appropriate cryptographic keying material used by a cipher suite from the master secret key and random data. This mechanism returns the key handles for the keys generated in the process, as well as the IV created.

It has a parameter, a **CK_WTLS_KEY_MAT_PARAMS** structure, which allows for the passing of the mechanism type of the digest mechanism to be used, random data, the characteristic of the cryptographic material for the given cipher suite, and a pointer to a structure which receives the handles and IV which were generated.

This mechanism contributes to the creation of two distinct keys and returns one IV (if an IV is requested by the caller) back to the caller. The keys are all given an object class of **CKO_SECRET_KEY**.

The MACing key (client write MAC secret) is always given a type of **CKK_GENERIC_SECRET**. It is flagged as valid for signing, verification and derivation operations.

The other key (client write key) is typed according to information found in the template sent along with this mechanism during a **C_DeriveKey** function call. By default, it is flagged as valid for encryption, decryption, and derivation operations.

An IV (client write IV) will be generated and returned if the *ulIVSizeInBits* field of the **CK_WTLS_KEY_MAT_PARAMS** field has a nonzero value. If it is generated, its length in bits will agree with the value in the *ulIVSizeInBits* field

Both keys inherit the values of the CKA_SENSITIVE, CKA_ALWAYS_SENSITIVE, CKA_EXTRACTABLE, and CKA_NEVER_EXTRACTABLE attributes from the base key. The template provided to C_DeriveKey may not specify values for any of these attributes that differ from those held by the base key.

Note that the CK_WTLS_KEY_MAT_OUT structure pointed to by the CK_WTLS_KEY_MAT_PARAMS structure's *pReturnedKeyMaterial* field will be modified by the C_DeriveKey call. In particular, the two key handle fields in the CK_WTLS_KEY_MAT_OUT structure will be modified to hold handles to the newly-created keys; in addition, the buffer pointed to by the CK_WTLS_KEY_MAT_OUT structure's *pIV* field will have the IV returned in them (if an IV is requested by the caller). Therefore, this field must point to a buffer with sufficient space to hold any IV that will be returned.

This mechanism departs from the other key derivation mechanisms in Cryptoki in its returned information. For most key-derivation mechanisms, C_DeriveKey returns a single key handle as a result of a successful completion. However, since the CKM_WTLS_CLIENT_KEY_AND_MAC_DERIVE mechanism returns all of its key handles in the CK_WTLS_KEY_MAT_OUT structure pointed to by the CK_WTLS_KEY_MAT_PARAMS structure specified as the mechanism parameter, the parameter *phKey* passed to C_DeriveKey is unnecessary, and should be a NULL PTR.

If a call to **C_DeriveKey** with this mechanism fails, then *none* of the two keys will be created.

12.3812.34 Miscellaneous simple key derivation mechanisms

12.38.112.34.1 Definitions

Mechanisms:

CKM_CONCATENATE_BASE_AND_DATA
CKM_CONCATENATE_DATA_AND_BASE
CKM_XOR_BASE_AND_DATA
CKM_EXTRACT_KEY_FROM_KEY
CKM_CONCATENATE_BASE_AND_KEY

12.38.212.34.2 Parameters for miscellaneous simple key derivation mechanisms

♦ CK_KEY_DERIVATION_STRING_DATA; CK KEY DERIVATION STRING DATA PTR

CK_KEY_DERIVATION_STRING_DATA provides the parameters for the CKM_CONCATENATE_BASE_AND_DATA,
CKM_CONCATENATE_DATA_AND_BASE, and
CKM_XOR_BASE_AND_DATA mechanisms. It is defined above in section 12.1.1as follows:

```
typedef struct CK_KEY_DERIVATION_STRING_DATA {
    CK_BYTE_PTR pData;
    CK_ULONG ullen;
} CK_KEY_DERIVATION_STRING_DATA;
```

The fields of the structure have the following meanings:

pData pointer to the byte string

ulLen length of the byte string

CK KEY DERIVATION STRING DATA PTR is a pointer to a CK KEY DERIVATION STRING DATA.

♦ CK_EXTRACT_PARAMS; CK_EXTRACT_PARAMS_PTR

CK_KEY_EXTRACT_PARAMS provides the parameter to the **CKM_EXTRACT_KEY_FROM_KEY** mechanism. It specifies which bit of the base key should be used as the first bit of the derived key. It is defined as follows:

typedef CK_ULONG CK_EXTRACT_PARAMS;

CK EXTRACT PARAMS PTR is a pointer to a CK EXTRACT PARAMS.

12.38.312.34.3 Concatenation of a base key and another key

This mechanism, denoted **CKM_CONCATENATE_BASE_AND_KEY**, derives a secret key from the concatenation of two existing secret keys. The two keys are specified by handles; the values of the keys specified are concatenated together in a buffer.

This mechanism takes a parameter, a **CK_OBJECT_HANDLE**. This handle produces the key value information which is appended to the end of the base key's value information (the base key is the key whose handle is supplied as an argument to **C DeriveKey**).

For example, if the value of the base key is 0×01234567 , and the value of the other key is $0 \times 89 \text{ABCDEF}$, then the value of the derived key will be taken from a buffer containing the string $0 \times 0123456789 \text{ABCDEF}$.

- If no length or key type is provided in the template, then the key produced by this mechanism will be a generic secret key. Its length will be equal to the sum of the lengths of the values of the two original keys.
- If no key type is provided in the template, but a length is, then the key produced by this mechanism will be a generic secret key of the specified length.
- If no length is provided in the template, but a key type is, then that key type must have a well-defined length. If it does, then the key produced by this mechanism will be of the type specified in the template. If it doesn't, an error will be returned.
- If both a key type and a length are provided in the template, the length must be compatible with that key type. The key produced by this mechanism will be of the specified type and length.

If a DES, DES2, DES3, or CDMF key is derived with this mechanism, the parity bits of the key will be set properly.

If the requested type of key requires more bytes than are available by concatenating the two original keys' values, an error is generated.

This mechanism has the following rules about key sensitivity and extractability:

- If either of the two original keys has its **CKA_SENSITIVE** attribute set to TRUE, so does the derived key. If not, then the derived key's **CKA_SENSITIVE** attribute is set either from the supplied template or from a default value.
- Similarly, if either of the two original keys has its **CKA_EXTRACTABLE** attribute set to FALSE, so does the derived key. If not, then the derived key's **CKA_EXTRACTABLE** attribute is set either from the supplied template or from a default value.
- The derived key's **CKA_ALWAYS_SENSITIVE** attribute is set to TRUE if and only if both of the original keys have their **CKA_ALWAYS_SENSITIVE** attributes set to TRUE.
- Similarly, the derived key's **CKA_NEVER_EXTRACTABLE** attribute is set to TRUE if and only if both of the original keys have their **CKA_NEVER_EXTRACTABLE** attributes set to TRUE.

12.38.412.34.4 Concatenation of a base key and data

This mechanism, denoted **CKM_CONCATENATE_BASE_AND_DATA**, derives a secret key by concatenating data onto the end of a specified secret key.

This mechanism takes a parameter, a **CK_KEY_DERIVATION_STRING_DATA** structure, which specifies the length and value of the data which will be appended to the base key to derive another key.

For example, if the value of the base key is 0×01234567 , and the value of the data is $0 \times 89 \text{ABCDEF}$, then the value of the derived key will be taken from a buffer containing the string $0 \times 0123456789 \text{ABCDEF}$.

- If no length or key type is provided in the template, then the key produced by this mechanism will be a generic secret key. Its length will be equal to the sum of the lengths of the value of the original key and the data.
- If no key type is provided in the template, but a length is, then the key produced by this mechanism will be a generic secret key of the specified length.
- If no length is provided in the template, but a key type is, then that key type must have a well-defined length. If it does, then the key produced by this mechanism will be of the type specified in the template. If it doesn't, an error will be returned.

• If both a key type and a length are provided in the template, the length must be compatible with that key type. The key produced by this mechanism will be of the specified type and length.

If a DES, DES2, DES3, or CDMF key is derived with this mechanism, the parity bits of the key will be set properly.

If the requested type of key requires more bytes than are available by concatenating the original key's value and the data, an error is generated.

This mechanism has the following rules about key sensitivity and extractability:

- If the base key has its **CKA_SENSITIVE** attribute set to TRUE, so does the derived key. If not, then the derived key's **CKA_SENSITIVE** attribute is set either from the supplied template or from a default value.
- Similarly, if the base key has its CKA_EXTRACTABLE attribute set to FALSE, so does the derived key. If not, then the derived key's CKA_EXTRACTABLE attribute is set either from the supplied template or from a default value.
- The derived key's **CKA_ALWAYS_SENSITIVE** attribute is set to TRUE if and only if the base key has its **CKA_ALWAYS_SENSITIVE** attribute set to TRUE.
- Similarly, the derived key's **CKA_NEVER_EXTRACTABLE** attribute is set to TRUE if and only if the base key has its **CKA_NEVER_EXTRACTABLE** attribute set to TRUE.

12.38.512.34.5 Concatenation of data and a base key

This mechanism, denoted **CKM_CONCATENATE_DATA_AND_BASE**, derives a secret key by prepending data to the start of a specified secret key.

This mechanism takes a parameter, a **CK_KEY_DERIVATION_STRING_DATA** structure, which specifies the length and value of the data which will be prepended to the base key to derive another key.

For example, if the value of the base key is 0×01234567 , and the value of the data is $0 \times 89 \text{ABCDEF}$, then the value of the derived key will be taken from a buffer containing the string $0 \times 89 \text{ABCDEF} 01234567$.

- If no length or key type is provided in the template, then the key produced by this mechanism will be a generic secret key. Its length will be equal to the sum of the lengths of the data and the value of the original key.
- If no key type is provided in the template, but a length is, then the key produced by this mechanism will be a generic secret key of the specified length.

• If no length is provided in the template, but a key type is, then that key type must have a well-defined length. If it does, then the key produced by this mechanism will be of the type specified in the template. If it doesn't, an error will be returned.

• If both a key type and a length are provided in the template, the length must be compatible with that key type. The key produced by this mechanism will be of the specified type and length.

If a DES, DES2, DES3, or CDMF key is derived with this mechanism, the parity bits of the key will be set properly.

If the requested type of key requires more bytes than are available by concatenating the data and the original key's value, an error is generated.

This mechanism has the following rules about key sensitivity and extractability:

- If the base key has its **CKA_SENSITIVE** attribute set to TRUE, so does the derived key. If not, then the derived key's **CKA_SENSITIVE** attribute is set either from the supplied template or from a default value.
- Similarly, if the base key has its **CKA_EXTRACTABLE** attribute set to FALSE, so does the derived key. If not, then the derived key's **CKA_EXTRACTABLE** attribute is set either from the supplied template or from a default value.
- The derived key's **CKA_ALWAYS_SENSITIVE** attribute is set to TRUE if and only if the base key has its **CKA_ALWAYS_SENSITIVE** attribute set to TRUE.
- Similarly, the derived key's **CKA_NEVER_EXTRACTABLE** attribute is set to TRUE if and only if the base key has its **CKA_NEVER_EXTRACTABLE** attribute set to TRUE.

12.38.612.34.6 XORing of a key and data

XORing key derivation, denoted **CKM_XOR_BASE_AND_DATA**, is a mechanism which provides the capability of deriving a secret key by performing a bit XORing of a key pointed to by a base key handle and some data.

This mechanism takes a parameter, a **CK_KEY_DERIVATION_STRING_DATA** structure, which specifies the data with which to XOR the original key's value.

For example, if the value of the base key is 0×01234567 , and the value of the data is $0 \times 89 \text{ABCDEF}$, then the value of the derived key will be taken from a buffer containing the string 0×888888888 .

- If no length or key type is provided in the template, then the key produced by this mechanism will be a generic secret key. Its length will be equal to the minimum of the lengths of the data and the value of the original key.
- If no key type is provided in the template, but a length is, then the key produced by this mechanism will be a generic secret key of the specified length.
- If no length is provided in the template, but a key type is, then that key type must have a well-defined length. If it does, then the key produced by this mechanism will be of the type specified in the template. If it doesn't, an error will be returned.
- If both a key type and a length are provided in the template, the length must be compatible with that key type. The key produced by this mechanism will be of the specified type and length.

If a DES, DES2, DES3, or CDMF key is derived with this mechanism, the parity bits of the key will be set properly.

If the requested type of key requires more bytes than are available by taking the shorter of the data and the original key's value, an error is generated.

This mechanism has the following rules about key sensitivity and extractability:

- If the base key has its **CKA_SENSITIVE** attribute set to TRUE, so does the derived key. If not, then the derived key's **CKA_SENSITIVE** attribute is set either from the supplied template or from a default value.
- Similarly, if the base key has its **CKA_EXTRACTABLE** attribute set to FALSE, so does the derived key. If not, then the derived key's **CKA_EXTRACTABLE** attribute is set either from the supplied template or from a default value.
- The derived key's **CKA_ALWAYS_SENSITIVE** attribute is set to TRUE if and only if the base key has its **CKA_ALWAYS_SENSITIVE** attribute set to TRUE.
- Similarly, the derived key's **CKA_NEVER_EXTRACTABLE** attribute is set to TRUE if and only if the base key has its **CKA_NEVER_EXTRACTABLE** attribute set to TRUE.

12.38.712.34.7 Extraction of one key from another key

Extraction of one key from another key, denoted **CKM_EXTRACT_KEY_FROM_KEY**, is a mechanism which provides the capability of creating one secret key from the bits of another secret key.

This mechanism has a parameter, a CK_EXTRACT_PARAMS, which specifies which bit of the original key should be used as the first bit of the newly-derived key.

We give an example of how this mechanism works. Suppose a token has a secret key with the 4-byte value 0x329F84A9. We will derive a 2-byte secret key from this key, starting at bit position 21 (i.e., the value of the parameter to the CKM EXTRACT KEY FROM KEY mechanism is 21).

- 1. We write the key's value in binary: 0011 0010 1001 1111 1000 0100 1010 1001. We regard this binary string as holding the 32 bits of the key, labeled as b0, b1, ..., b31.
- 2. We then extract 16 consecutive bits (i.e., 2 bytes) from this binary string, starting at bit b21. We obtain the binary string 1001 0101 0010 0110.
- 3. The value of the new key is thus 0x9526.

Note that when constructing the value of the derived key, it is permissible to wrap around the end of the binary string representing the original key's value.

If the original key used in this process is sensitive, then the derived key must also be sensitive for the derivation to succeed.

- If no length or key type is provided in the template, then an error will be returned.
- If no key type is provided in the template, but a length is, then the key produced by this mechanism will be a generic secret key of the specified length.
- If no length is provided in the template, but a key type is, then that key type must have a well-defined length. If it does, then the key produced by this mechanism will be of the type specified in the template. If it doesn't, an error will be returned.
- If both a key type and a length are provided in the template, the length must be compatible with that key type. The key produced by this mechanism will be of the specified type and length.

If a DES, DES2, DES3, or CDMF key is derived with this mechanism, the parity bits of the key will be set properly.

If the requested type of key requires more bytes than the original key has, an error is generated.

This mechanism has the following rules about key sensitivity and extractability:

- If the base key has its **CKA_SENSITIVE** attribute set to TRUE, so does the derived key. If not, then the derived key's **CKA_SENSITIVE** attribute is set either from the supplied template or from a default value.
- Similarly, if the base key has its **CKA_EXTRACTABLE** attribute set to FALSE, so does the derived key. If not, then the derived key's **CKA_EXTRACTABLE** attribute is set either from the supplied template or from a default value.

- The derived key's **CKA_ALWAYS_SENSITIVE** attribute is set to TRUE if and only if the base key has its **CKA_ALWAYS_SENSITIVE** attribute set to TRUE.
- Similarly, the derived key's **CKA_NEVER_EXTRACTABLE** attribute is set to TRUE if and only if the base key has its **CKA_NEVER_EXTRACTABLE** attribute set to TRUE.

12.3912.35 CMS

12.39.112.35.1 Definitions

Mechanisms:

CKM CMS SIG

12.39.212.35.2 CMS Signature Mechanism Objects

These objects provide information relating to the CKM_CMS_SIG mechanism. CKM_CMS_SIG mechanism object attributes represent information about supported CMS signature attributes in the token. They are only present on tokens supporting the **CKM CMS SIG** mechanism, but must be present on those tokens.

Table 15147, CMS Signature Mechanism Object Attributes

Attribute	Data type	Meaning
CKA_REQUIRED_CMS_ATTRIBUTES	Byte array	Attributes the token always will include in the set of CMS signed attributes
CKA_DEFAULT_CMS_ATTRIBUTES	Byte array	Attributes the token will include in the set of CMS signed attributes in the absence of any attributes specified by the application
CKA_SUPPORTED_CMS_ATTRIBUTE S	Byte array	Attributes the token may include in the set of CMS signed attributes upon request by the application

The contents of each byte array will be a DER-encoded list of CMS **Attributes** with optional accompanying values. Any attributes in the list shall be identified with its object identifier, and any values shall be DER-encoded. The list of attributes is defined in ASN.1 as:

```
Attributes ::= SET SIZE (1..MAX) OF Attribute

Attribute ::= SEQUENCE {
    attrType    OBJECT IDENTIFIER,
    attrValues SET OF ANY DEFINED BY OBJECT IDENTIFIER OPTIONAL
}
```

The client may not set any of the attributes.

12.39.312.35.3 CMS mechanism parameters

• CK_CMS_SIG_PARAMS, CK_CMS_SIG_PARAMS_PTR

CK_CMS_SIG_PARAMS is a structure that provides the parameters to the **CKM CMS SIG** mechanism. It is defined as follows:

```
typedef struct CK CMS SIG PARAMS {
CK OBJECT HANDLE
                      certificateHandle;
                      pSigningMechanism;
CK_MECHANISM_PTR
                      pDigestMechanism;
CK_MECHANISM_PTR
CK_UTF8CHAR_PTR
                      pContentType;
                      pRequestedAttributes;
CK BYTE PTR
                      ulRequestedAttributesLen;
CK ULONG
CK_BYTE_PTR
                      pRequiredAttributes;
CK_ULONG
                      ulRequiredAttributesLen;
} CK_CMS_SIG_PARAMS;
```

The fields of the structure have the following meanings:

certificateHandle

Object handle for a certificate associated with the signing key. The token may use information from this certificate to identify the signer in the **SignerInfo** result value. *CertificateHandle* may be NULL_PTR if the certificate is not available as a PKCS #11 object or if the calling application leaves the choice of certificate completely to the token.

pSigningMechanism

Mechanism to use when signing a constructed CMS SignedAttributes value. E.g. CKM_SHA1_RSA_PKCS.

pDigestMechanism

Mechanism to use when digesting the data. Value shall be NULL_PTR when the digest mechanism to use follows from the *pSigningMechanism* parameter.

pContentType

NULL-terminated string indicating complete MIME Content-type of message to be signed; or the value NULL_PTR if the message is a MIME object (which the token can parse to determine its MIME Content-type if required). Use the value "application/octet-stream" if the MIME type for the message is unknown or undefined. Note that the *pContentType* string shall conform to the syntax specified in RFC 2045, i.e. any parameters needed for correct presentation of the content by the token (such as, for example, a non-default "charset") must be

present. The token must follow rules and procedures defined in RFC 2045 when presenting the content.

pRequestedAttributes

Pointer to DER-encoded list of CMS **Attributes** the caller requests to be included in the signed attributes. Token may freely ignore this list or modify any supplied values.

ulRequestedAttributesLen

Length in bytes of the value pointed to by *pRequestedAttributes*

pRequiredAttributes

Pointer to DER-encoded list of CMS **Attributes** (with accompanying values) required to be included in the resulting signed attributes. Token must not modify any supplied values. If the token does not support one or more of the attributes, or does not accept provided values, the signature operation will fail. The token will use its own default attributes when signing if both the *pRequestedAttributes* and *pRequiredAttributes* field are set to NULL_PTR.

ul Required Attributes Len

Length in bytes, of the value pointed to by *pRequiredAttributes*.

12.39.412.35.4 CMS signatures

The CMS mechanism, denoted **CKM_CMS_SIG**, is a multi-purpose mechanism based on the structures defined in PKCS #7 and RFC 2630. It supports single- or multiple-part signatures with and without message recovery. The mechanism is intended for use with, e.g., PTDs (see MeT-PTD) or other capable tokens. The token will construct a CMS **SignedAttributes** value and compute a signature on this value. The content of the **SignedAttributes** value is decided by the token, however the caller can suggest some attributes in the parameter *pRequestedAttributes*. The caller can also require some attributes to be present through the parameters *pRequiredAttributes*. The signature is computed in accordance with the parameter *pSigningMechanism*.

When this mechanism is used in successful calls to **C_Sign** or **C_SignFinal**, the *pSignature* return value will point to a DER-encoded value of type **SignerInfo**. **SignerInfo** is defined in ASN.1 as follows (for a complete definition of all fields and types, see RFC 2630):

SignerInfo ::= SEQUENCE {
 version CMSVersion,
 sid SignerIdentifier,
 digestAlgorithm DigestAlgorithmIdentifier,
 signedAttrs [0] IMPLICIT SignedAttributes OPTIONAL,
 signatureAlgorithm SignatureAlgorithmIdentifier,
 signature SignatureValue,
 unsignedAttrs [1] IMPLICIT UnsignedAttributes OPTIONAL }

The *certificateHandle* parameter, when set, helps the token populate the **sid** field of the **SignerInfo** value. If *certificateHandle* is NULL_PTR the choice of a suitable certificate reference in the **SignerInfo** result value is left to the token (the token could, e.g., interact with the user).

This mechanism shall not be used in calls to **C_Verify** or **C_VerifyFinal** (use the *pSigningMechanism* mechanism instead).

In order for an application to find out what attributes are supported by a token, what attributes that will be added by default, and what attributes that always will be added, it shall analyze the contents of the **CKH CMS ATTRIBUTES** hardware feature object.

For the *pRequiredAttributes* field, the token may have to interact with the user to find out whether to accept a proposed value or not. The token should never accept any proposed attribute values without some kind of confirmation from its owner (but this could be through, e.g., configuration or policy settings and not direct interaction). If a user rejects proposed values, or the signature request as such, the value CKR_FUNCTION_REJECTED shall be returned.

When possible, applications should use the CKM_CMS_SIG mechanism when generating CMS-compatible signatures rather than lower-level mechanisms such as CKM_SHA1_RSA_PKCS. This is especially true when the signatures are to be made on content that the token is able to present to a user. Exceptions may include those cases where the token does not support a particular signing attribute. Note however that the token may refuse usage of a particular signature key unless the content to be signed is known (i.e. the CKM_CMS_SIG mechanism is used).

When a token does not have presentation capabilities, the PKCS #11-aware application may avoid sending the whole message to the token by electing to use a suitable signature mechanism (e.g. **CKM_RSA_PKCS**) as the *pSigningMechanism* value in the **CKM_CMS_SIG_PARAMS** structure, and digesting the message itself before passing it to the token.

PKCS #11-aware applications making use of tokens with presentation capabilities, should attempt to provide messages to be signed by the token in a format possible for the token to present to the user. Tokens that receive multipart MIME-messages for which only certain parts are possible to present may fail the signature operation with a return value of **CKR_DATA_INVALID**, but may also choose to add a signing attribute indicating which parts of the message that were possible to present.

12.4012.36 Blowfish

Blowfish, a secret-key block cipher. It is a Feistel network, iterating a simple encryption function 16 times. The block size is 64 bits, and the key can be any length up to 448 bits. Although there is a complex initialization phase required before any encryption can take place, the actual encryption of data is very efficient on large microprocessors. Ref. http://www.counterpane.com/bfsverlag.html

12.40.112.36.1 Definitions

This section defines the key type "CKK_BLOWFISH" for type CK_KEY_TYPE as used in the CKA_KEY_TYPE attribute of key objects.

Mechanisms:

```
CKM_BLOWFISH_KEY_GEN CKM_BLOWFISH_CBC
```

12.40.212.36.2 BLOWFISH secret key objects

Blowfish secret key objects (object class **CKO_SECRET_KEY**, key type **CKK_BLOWFISH**) hold Blowfish keys. The following table defines the Blowfish secret key object attributes, in addition to the common attributes defined for this object class:

Table 152148, BLOWFISH Secret Key Object

Attribute	Data type	Meaning
CKA_VALUE ^{1,4,6,7}	Byte array	Key value the key can
		be any length up to 448
		bits. Bit length restricted
		to an byte array.
CKA_VALUE_LEN ^{2,3}	CK_ULONG	Length in bytes of key
		value

Refer to table <u>Table 15Table 15</u> for footnotes

The following is a sample template for creating an Blowfish secret key object:

```
CK_OBJECT_CLASS class = CKO_SECRET_KEY;
CK_KEY_TYPE keyType = CKK_BLOWFISH;
CK_UTF8CHAR label[] = "A blowfish secret key object";
CK_BYTE value[16] = { ...};
CK_BBOOL true = TRUE;
CK_ATTRIBUTE template[] = {
    {CKA_CLASS, &class, sizeof(class)},
    {CKA_KEY_TYPE, &keyType, sizeof(keyType)},
    {CKA_TOKEN, &true, sizeof(true)},
```

```
{CKA_LABEL, label, sizeof(label)-1},
{CKA_ENCRYPT, &true, sizeof(true)},
{CKA_VALUE, value, sizeof(value)}
};
```

12.40.312.36.3 Blowfish key generation

The Blowfish key generation mechanism, denoted **CKM_BLOWFISH_KEY_GEN**, is a key generation mechanism Blowfish.

It does not have a parameter.

The mechanism generates Blowfish keys with a particular length, as specified in the CKA_VALUE_LEN attribute of the template for the key.

The mechanism contributes the CKA_CLASS, CKA_KEY_TYPE, and CKA_VALUE attributes to the new key. Other attributes supported by the key type (specifically, the flags indicating which functions the key supports) may be specified in the template for the key, or else are assigned default initial values.

For this mechanism, the *ulMinKeySize* and *ulMaxKeySize* fields of the **CK_MECHANISM_INFO** structure specify the supported range of key sizes in bytes.

```
12.40.412.36.4 Blowfish -CBC
```

Blowfish-CBC, denoted **CKM_BLOWFISH_CBC**, is a mechanism for single- and multiple-part encryption and decryption; key wrapping; and key unwrapping.

It has a parameter, a 16-byte initialization vector.

12.4112.37 Twofish

- 128-bit block
- 128-, 192-, or 256-bit key
- 16 rounds
- Works in all standard modes
- Efficient key setup on large microprocessors
- Efficient on smart cards
- Efficient in hardware
- Extensively cryptanalyzed
- Unpatented
- Uncopyrighted
- Free

Ref. http://www.counterpane.com/twofish-brief.html

12.41.112.37.1 Definitions

This section defines the key type "CKK_TWOFISH" for type CK_KEY_TYPE as used in the CKA KEY TYPE attribute of key objects.

Mechanisms:

```
CKM_TWOFISH_KEY_GEN CKM_TWOFISH_CBC
```

12.41.212.37.2 Twofish secret key objects

Twofish secret key objects (object class **CKO_SECRET_KEY**, key type **CKK_TWOFISH**) hold Twofish keys. The following table defines the Twofish secret key object attributes, in addition to the common attributes defined for this object class:

Table 153149, Twofish Secret Key Object

Attribute	Data type	Meaning
CKA_VALUE ^{1,4,6,7}	Byte array	Key value 128-, 192-, or 256-bit key
CKA_VALUE_LEN ^{2,3}	CK_ULONG	Length in bytes of key value

⁻Refer to table Table 15Table 15 for footnotes

The following is a sample template for creating an TWOFISH secret key object:

```
CK_OBJECT_CLASS class = CKO_SECRET_KEY;
CK_KEY_TYPE keyType = CKK_TWOFISH;
```

```
CK_UTF8CHAR label[] = "A twofish secret key object";
CK_BYTE value[16] = {...};
CK_BBOOL true = TRUE;
CK_ATTRIBUTE template[] = {
    {CKA_CLASS, &class, sizeof(class)},
    {CKA_KEY_TYPE, &keyType, sizeof(keyType)},
    {CKA_TOKEN, &true, sizeof(true)},
    {CKA_LABEL, label, sizeof(label)-1},
    {CKA_ENCRYPT, &true, sizeof(true)},
    {CKA_VALUE, value, sizeof(value)}
};
```

12.41.312.37.3 Twofish key generation

The Twofish key generation mechanism, denoted **CKM_TWOFISH_KEY_GEN**, is a key generation mechanism Twofish.

It does not have a parameter.

The mechanism generates Blowfish keys with a particular length, as specified in the **CKA VALUE LEN** attribute of the template for the key.

The mechanism contributes the CKA_CLASS, CKA_KEY_TYPE, and CKA_VALUE attributes to the new key. Other attributes supported by the key type (specifically, the flags indicating which functions the key supports) may be specified in the template for the key, or else are assigned default initial values.

For this mechanism, the *ulMinKeySize* and *ulMaxKeySize* fields of the **CK_MECHANISM_INFO** structure specify the supported range of key sizes, in bytes.

12.41.412.37.4 Twofish -CBC

Twofish-CBC, denoted **CKM_TWOFISH_CBC**, is a mechanism for single- and multiple-part encryption and decryption; key wrapping; and key unwrapping.

It has a parameter, a 16-byte initialization vector.

13Token Management Objects

13.1Hardware Feature Objects

PKCS11 currently has no mechanisms for managing hardware feature objects however it does define the objects type which may be used or referenced by specific mechanisms.

13.1.1Clock

13.1.1.1 Definition

The CKA_HW_FEATURE_TYPE attribute takes the value CKH_CLOCK of type CK_HW_FEATURE.

13.1.1.2Description

Clock objects represent real-time clocks that exist on the device. This represents the same clock source as the **utcTime** field in the **CK_TOKEN_INFO** structure.

Table 150, Clock Object Attributes

Attribute	Data Type	Meaning
CKA_VALUE	CK_CHAR[16]	Current time as a character-string of length 16,
		represented in the format YYYYMMDDhhmmssxx
		(4 characters for the year; 2 characters each for the
		month, the day, the hour, the minute, and the
		second; and 2 additional reserved '0' characters).

The CKA_VALUE attribute may be set using the C_SetAttributeValue function if permitted by the device. The session used to set the time must be logged in. The device may require the SO to be the user logged in to modify the time value. C_SetAttributeValue will return the error CKR_USER_NOT_LOGGED_IN to indicate that a different user type is required to set the value.

13.1.2Monotonic Counter Objects

13.1.2.1Definition

The CKA_HW_FEATURE_TYPE attribute takes the value CKH_MONOTONIC_COUNTER of type CK_HW_FEATURE.

13.1.2.2Description

Monotonic counter objects represent hardware counters that exist on the device. The counter is guaranteed to increase each time its value is read, but not necessarily by one. This might be used by an application for generating serial numbers to get some assurance of uniqueness per token.

Table 151, Monotonic Counter Attributes

Attribute	Data Type	Meaning
CKA_RESET_ON_INIT ¹	CK_BBOOL	The value of the counter will reset to a
		previously returned value if the token is
		initialized using C_InitializeToken.
CKA_HAS_RESET ¹	CK_BBOOL	The value of the counter has been reset at
		least once at some point in time.
CKA_VALUE ⁺	Byte Array	The current version of the monotonic
		counter. The value is returned in big endian
		order.

¹Read Only

The CKA_VALUE attribute may not be set by the client.

13.1.3User Interface Objects

13.1.3.1Definition

The CKA_HW_FEATURE_TYPE attribute takes the value CKH USER INTERFACE of type CK HW FEATURE.

13.1.3.2Description

User interface objects represent the presentation capabilities of the device.

Table 152, User Interface Object Attributes

Attribute	Data type	Meaning
CKA_PIXEL_X	CK_ULONG	Screen resolution (in pixels) in X-axis (e.g. 1280)
CKA_PIXEL_Y	CK_ULONG	Screen resolution (in pixels) in Y-axis (e.g. 1024)
CKA_RESOLUTION	CK_ULONG	DPI, pixels per inch
CKA_CHAR_ROWS	CK_ULONG	For character-oriented displays; number of character rows (e.g. 24)
CKA_CHAR_COLUMNS	CK_ULONG	For character-oriented displays: number of character columns (e.g. 80). If display is of proportional-font type, this is the width of the display in "em"-s (letter "M"), see CC/PP Struct.
CKA_COLOR	CK_BBOOL	Color support
CKA_BITS_PER_PIXEL	CK_ULONG	The number of bits of color or grayscale information per pixel.
CKA_CHAR_SETS	RFC 2279 string	String indicating supported character sets, as defined by IANA MIBenum sets (www.iana.org). Supported character sets are separated with ";". E.g. a token supporting iso-8859-1 and us-ascii would set the attribute value to "4;3".
CKA_ENCODING_METHOD S	RFC 2279 string	String indicating supported content transfer encoding methods, as defined by IANA (www.iana.org). Supported methods are separated with ";". E.g. a token supporting 7bit, 8bit and base64 could set the attribute value to "7bit; 8bit; base64".
CKA_MIME_TYPES	RFC 2279 string	String indicating supported (presentable) MIME types, as defined by IANA (www.iana.org). Supported types are separated with ";". E.g. a token supporting MIME types "a/b", "a/c" and "a/d" would set the attribute value to "a/b;a/c;a/d".

The selection of attributes, and associated data types, has been done in an attempt to stay as aligned with RFC 2534 and CC/PP Struct as possible. The special value

CK_UNAVAILABLE_INFORMATION may be used for CK_ULONG-based attributes when information is not available or applicable.

None of the attribute values may be set by an application.

The value of the CKA_ENCODING_METHODS attribute may be used when the application needs to send MIME objects with encoded content to the token.

<u>1413</u> Cryptoki tips and reminders

In this section, we clarify, review, and/or emphasize a few odds and ends about how Cryptoki works.

14.113.1 Operations, sessions, and threads

In Cryptoki, there are several different types of operations which can be "active" in a session. An active operation is essentially one which takes more than one Cryptoki function call to perform. The types of active operations are object searching; encryption; decryption; message-digesting; signature with appendix; signature with recovery; verification with appendix; and verification with recovery.

A given session can have 0, 1, or 2 operations active at a time. It can only have 2 operations active simultaneously if the token supports this; moreover, those two operations must be one of the four following pairs of operations: digesting and encryption; decryption and digesting; signing and encryption; decryption and verification.

If an application attempts to initialize an operation (make it active) in a session, but this cannot be accomplished because of some other active operation(s), the application receives the error value CKR_OPERATION_ACTIVE. This error value can also be received if a session has an active operation and the application attempts to use that session to perform any of various operations which do not become "active", but which require cryptographic processing, such as using the token's random number generator, or generating/wrapping/unwrapping/deriving a key.

To abandon an active operation an application may have to complete the operation and discard the result. Closing the session will also have this effect. Alternatively. the library may allow active operations to be abandoned by the application, simply by allowing initialization for some other operation. In this case CKR_OPERATION_ACTIVE will not be returned but the previous active operation will be unusable.

Different threads of an application should never share sessions, unless they are extremely careful not to make function calls at the same time. This is true even if the Cryptoki library was initialized with locking enabled for thread-safety.

14.213.2 Multiple Application Access Behavior

When multiple applications, or multiple threads within an application, are accessing a set of common objects the issue of object protection becomes important. This is especially the case when application A activates an operation using object O, and application B attempts to delete O before application A has finished the operation. Unfortunately, variation in device capabilities makes an absolute behavior specification impractical. General guidelines are presented here for object protection behavior.

Whenever possible, deleting an object in one application should not cause that object to become unavailable to another application or thread that is using the object in an active operation until that operation is complete. For instance, application A has begun a signature operation with private key P and application B attempts to delete P while the signature is in progress. In this case, one of two things should happen. The object is deleted from the device but the operation is allow to complete because the operation uses a temporary copy of the object, or the delete operation blocks until the signature operation has completed. If neither of these actions can be supported by an implementation, then the error code CKR_OBJECT_HANDLE_INVALID may be returned to application A to indicate that the key being used to perform its active operation has been deleted.

Whenever possible, changing the value of an object attribute should impact the behavior of active operations in other applications or threads. If this can not be supported by an implementation, then the appropriate error code indicating the reason for the failure should be returned to the application with the active operation.

14.313.3 Objects, attributes, and templates

In general, a Cryptoki function which requires a template for an object needs the template to specify—either explicitly or implicitly—any attributes that are not specified elsewhere. If a template specifies a particular attribute more than once, the function can return CKR_TEMPLATE_INVALID or it can choose a particular value of the attribute from among those specified and use that value. In any event, object attributes are always single-valued.

14.413.4 Signing with recovery

Signing with recovery is a general alternative to ordinary digital signatures ("signing with appendix") which is supported by certain mechanisms. Recall that for ordinary digital signatures, a signature of a message is computed as some function of the message and the signer's private key; this signature can then be used (together with the message and the signer's public key) as input to the verification process, which yields a simple "signature valid/signature invalid" decision.

Signing with recovery also creates a signature from a message and the signer's private key. However, to verify this signature, no message is required as input. Only the signature and the signer's public key are input to the verification process, and the verification process outputs either "signature invalid" or—if the signature is valid—the original message.

Consider a simple example with the CKM_RSA_X_509 mechanism. Here, a message is a byte string which we will consider to be a number modulo n (the signer's RSA modulus). When this mechanism is used for ordinary digital signatures (signatures with appendix), a signature is computed by raising the message to the signer's private

exponent modulo n. To verify this signature, a verifier raises the signature to the signer's public exponent modulo n, and accepts the signature as valid if and only if the result matches the original message.

If $CKM_RSA_X_509$ is used to create signatures with recovery, the signatures are produced in exactly the same fashion. For this particular mechanism, *any* number modulo n is a valid signature. To recover the message from a signature, the signature is raised to the signer's public exponent modulo n.

A. Manifest constants

The following definitions can be found in the appropriate header file.

```
#define CK INVALID HANDLE
                                         0
#define CKN SURRENDER 0
                                                   (~OUL)
#define CK_UNAVAILABLE_INFORMATION
#define CK_EFFECTIVELY_INFINITE
#define CKF_DONT_BLOCK 1
                                          0x40000000
#define CKF ARRAY ATTRIBUTE
#define CKU SO
                                           0
#define CKU USER
                                           1
#define CKU_CONTEXT_SPECIFIC
                                           2
#define CKS RO PUBLIC SESSION
#define CKS_RO_USER_FUNCTIONS
#define CKS_RW_PUBLIC_SESSION _2
#define CKS_RW_USER_FUNCTIONS _3
#define CKS_RW_SO_FUNCTIONS
                                      _0x0000000
#define CKO_DATA
#define CKO_CERTIFICATE
#define CKO_PUBLIC_KEY
                                        _____0x00000001
______0x00000002
#define CKO_PUBLIC_KEY
                                        _0x00000003
#define CKO_MECHANISM __0x00000007
#define CKO_VENDOR_DEFINED _0x80000000
#define CKH_MONOTONIC_COUNTER 0x0000001
#define CKK_RSA 0x00000000
#define CKK_DSA 0x00000001
#define CKK_DH 0x00000002
#define CKK_ECDSA 0x00000003
#define CKK_EC 0x00000003
#define CKK_X9_42_DH 0x00000004
#define CKK_KEA 0x00000005
#define CKK_GENERIC_SECRET 0x00000010
#define CKK_GENERIC_SECRE1 0x00000010
#define CKK_RC2 0x00000011
#define CKK_RC4 0x00000012
#define CKK_DES 0x00000013
#define CKK_DES2 0x00000014
#define CKK_DES3 0x00000015
#define CKK_CAST 0x00000016
#define CKK_CAST3 0x00000017
#define CKK_CAST5 0x00000018
#define CKK_CAST128 0x00000018
                                  0x0000018
#define CKK CAST128
#define CKK RC5
                                      0x00000019
```

```
#define CKK_IDEA 0x0000001A
#define CKK_SKIPJACK 0x0000001B
#define CKK_BATON 0x0000001C
#define CKK_JUNIPER 0x0000001D
#define CKK_CDMF 0x0000001E
#define CKK_AES 0x0000001F
#define CKK_BLOWFISH 0x00000020
#define CKK_TWOFISH 0x00000021
#define CKK_VENDOR_DEFINED 0x80000000
  #define CKC X 509 0x00000000
  #define CKC_X_509_ATTR_CERT 0x0000001
  #define CKC_WTLS 0x0000002
#define CKC_VENDOR_DEFINED 0x80000000
  #define CKA CLASS
                                                                                       0 \times 000000000
#define CKA_TOKEN
                                                                                      0 \times 00000001
  #define CKA_TOKEN

#define CKA_PRIVATE

#define CKA_LABEL

#define CKA_APPLICATION

#define CKA_VALUE
  #define CKA_JAVA_MIDP_SECURITY_DOMAIN 0x00000088
  #define CKA URL
                                                                                     0 \times 000000089
  #define CKA HASH OF SUBJECT PUBLIC KEY 0x0000008A
  #define CKA_HASH_OF_ISSUER_PUBLIC_KEY 0x0000008B
                                                                                   0x00000090
  #define CKA_CHECK_VALUE
#define CKA_ID
#define CKA_SUBJECT
#define CKA_SENSITIVE
#define CKA_ENCRYPT
#define CKA_DECRYPT
#define CKA_WRAP
#define CKA_UNWRAP
#define CKA_SIGN
#define CKA_SIGN_RECOVEP
#define CKA_VED_=
#define CKA_VED_=
#define CKA_VED_=
                                                                                      0 \times 00000100
                                                                                     0x00000101
                                                                                     0x00000102
                                                                                   0x00000103
0x00000104
0x00000105
                                                                                       0x00000106
 #define CKA_UNWRAP 0x00000107
#define CKA_SIGN 0x00000108
#define CKA_SIGN_RECOVER 0x00000109
#define CKA_VERIFY 0x0000010A
#define CKA_VERIFY_RECOVER 0x0000010B
#define CKA_DERIVE 0x0000010C
#define CKA_START_DATE 0x00000110
#define CKA_END_DATE 0x00000111
#define CKA_MODULUS 0x00000120
#define CKA_MODULUS_BITS 0x00000121
#define CKA_PUBLIC_EXPONENT 0x00000123
#define CKA_PRIVATE_EXPONENT 0x00000124
#define CKA_PRIME_1 0x00000125
                                                                                       0x00000107
 #define CKA_EXPONENT_1 0x00000125
#define CKA_EXPONENT_2 0x00000127
#define CKA_COEFFICIENT 0x00000128
#define CKA_PRIME
```

```
#define CKA_SUBPRIME
                                                    0x00000131
   #define CKA BASE
                                                    0x00000132
   #define CKA_PRIME_BITS
                                                   0x00000133
   #define CKA_SUB_PRIME_BITS
                                                   0x00000134
   #define CKA_VALUE_BITS
                                                   0x00000160
   #define CKA_VALUE_LEN
                                                   0x00000161
   #define CKA_EXTRACTABLE
                                                   0x00000162
   #define CKA LOCAL
                                                   0x00000163
   #define CKA_NEVER_EXTRACTABLE
#define CKA_ALWAYS_SENSITIVE
#define CKA_KEY_GEN_MECHANISM
                                                   0x00000164
                                                   0 \times 00000165
                                                   0 \times 00000166
   #define CKA MODIFIABLE
                                                   0 \times 00000170
   #define CKA ECDSA PARAMS
                                                   0 \times 00000180
   #define CKA_EC_PARAMS
                                                    0 \times 00000180
   #define CKA EC POINT
                                                   0 \times 00000181
   #define CKA_SCONDARY_AUTH 0x00000200
#define CKA_AUTH_PIN_FLAGS 0x00000201
#define CKA_ALWAYS_AUTHENTICATE 0x00000202
   #define CKA_AUTHENTICATED
                                                    0 \times 00000203
   #define CKA_WRAP_WITH_TRUSTED
                                                    0x00000210
                                         (CKF ARRAY_ATTRIBUTE | 0x00000211)
   #define CKA_WRAP_TEMPLATE
   #define CKA_UNWRAP_TEMPLATE (CKF_ARRAY_ATTRIBUTE | 0x00000212)
    #define CKA_WRAP_TEMPLATE
                                                 0 \times 00000211
#define CKA_UNWRAP_TEMPLATE
                                               -0 \times 00000212
   #define CKA_HW_FEATURE_TYPE
                                                0 \times 00000300
   #define CKA_RESET_ON_INIT
                                                  0x00000301
   #define CKA HAS RESET
                                                  0 \times 00000302
   #define CKA PIXEL X
                                                   0×00000400
   #define CKA PIXEL Y
                                                  0x00000401
   #define CKA_RESOLUTION
#define CKA_CHAR_ROWS
                                                  0 \times 00000402
                                                  0 \times 00000403
   #define CKA_CHAR_COLUMNS
                                                  0 \times 000000404
   #define CKA COLOR
                                                   0 \times 000000405
   #define CKA_BITS_PER_PIXEL
                                                   0 \times 00000406
   #define CKA_CHAR_SETS
                                                   0 \times 00000480
   #define CKA_ENCODING_METHODS
#define CKA_MIME_TYPES
#define CKA_MECHANISM_TYPE
                                                  0 \times 00000481
                                                  0 \times 00000482
                                                  0 \times 00000500
   #define CKA_REQUIRED_CMS_ATTRIBUTES 0x00000501
#define CKA_DEFAULT_CMS_ATTRIBUTES 0x00000502
#define CKA_SUPPORTED_CMS_ATTRIBUTES 0x00000503
   #define CKA_ALLOWED_MECHANISMS (CKF_ARRAY_ATTRIBUTE
   0 \times 000000600)
   #define CKA VENDOR DEFINED
                                                    0x80000000
   #define CKM_RSA_PKCS_KEY_PAIR_GEN
                                                         0x00000000
   #define CKM_RSA_PKCS
                                                         0 \times 000000001
   #define CKM_RSA_9796
                                                         0x00000002
   #define CKM_RSA_X_509
                                                         0 \times 00000003
   #define CKM_MD2_RSA_PKCS
                                                       0 \times 000000004
   #define CKM_MD5_RSA_PKCS
                                                       0x0000005
   #define CKM SHA1 RSA PKCS
                                                      0x00000006
0x00000007
0x00000008
   #define CKM_RIPEMD128_RSA_PKCS
#define CKM_RIPEMD160_RSA_PKCS
#define CKM_RSA_PKCS_OAEP
                                                       0 \times 000000009
   #define CKM_RSA_X9_31_KEY_PAIR_GEN
                                                  A0000000A
   #define CKM RSA X9 31
                                                       0x0000000B
   #define CKM_SHA1_RSA_X9_31
#define CKM_RSA_PKCS_PSS
                                                        0x000000C
                                                        0x000000D
   #define CKM_SHA1_RSA_PKCS_PSS
                                                         0x000000E
```

#define	CKM_DSA_KEY_PAIR_GEN	0×00000010
#define	CKM_DSA	0×00000011
#define	CKM_DSA_KEY_PAIR_GEN CKM_DSA CKM_DSA_SHA1 CKM_DH_PKCS_KEY_PAIR_GEN	0×00000012
#define	CKM_DH_PKCS_KEY_PAIR_GEN	0×00000020
#define	CKM_DH_PKCS_DERIVE	0x00000021
#define	CKM X9 42 DH KEY PAIR GEN	0×00000030
		0x00000031
#define	CKM_X9_42_DH_DERIVE CKM_X9_42_DH_HYBRID_DERIVE	0×000000032
#define	CKW A0 15 WOM DEBINE	0×000000032
#define	CKW CITY OF C DCY DROG	0×000000033
#derine	CNM_SHAZOO_RSA_PRCS	000000040
#deline	CKM_SHA384_RSA_PKCS	0×000000041
#define	CKM_SHA512_RSA_PKCS	0x00000042
#define	CKM_SHA256_RSA_PKCS_PSS	0×00000043
#define	CKM_SHA384_RSA_PKCS_PSS	0×00000044
#define	CKM_SHA512_RSA_PKCS_PSS	0×00000045
#define	CKM_RC2_KEY_GEN	0×00000100
#define	CKM_RC2_ECB	0×00000101
#define	CKM_RC2_CBC	0×00000102
#define	CKM RC2 MAC	0x00000103
#define	CKM RC2 MAC GENERAL	0x00000104
#define	CKM RC2 CBC PAD	0×00000105
#define	CKW BC4 KEA GEN	0x00000110
#define	CKW BC4	0x00000110
#define	CKW DEC KEN CEM	0x00000111
#derine	CKM_DES_REI_GEN	0X00000120
#deline	CKM_DES_ECB	0x00000121
#deline	CKM_DES_CBC	0x00000122
#define	CKM_DES_MAC	0×00000123
#define	CKM_DES_MAC_GENERAL	0×00000124
#define	CKM_DES_CBC_PAD	0×00000125
#define	CKM_DES2_KEY_GEN	0×00000130
#define	CKM_DES3_KEY_GEN	0x00000131
#define	CKM_DES3_ECB	0x00000132
#define	CKM DES3 CBC	0x00000133
#define	CKM DES3 MAC	0x00000134
#define	CKM DES3 MAC GENERAL	0x00000135
#define	CKW DES3 CBC PAD	0x00000136
#define	CKW CDWE KEA CEN	0×00000130
#define	CKW CDWE ECB	0x00000110
#define	CKM_X9_42_DH_BERIVE CKM_X9_42_DH_HYBRID_DERIVE CKM_X9_42_MQV_DERIVE CKM_SHA256_RSA_PKCS CKM_SHA384_RSA_PKCS CKM_SHA512_RSA_PKCS CKM_SHA384_RSA_PKCS_PSS CKM_SHA384_RSA_PKCS_PSS CKM_SHA384_RSA_PKCS_PSS CKM_SHA512_RSA_PKCS_PSS CKM_SHA512_RSA_PKCS_PSS CKM_RC2_KEY_GEN CKM_RC2_ECB CKM_RC2_ECB CKM_RC2_BCB CKM_RC2_MAC_GENERAL CKM_RC2_MAC_GENERAL CKM_RC4_KEY_GEN CKM_DES_KEY_GEN CKM_DES_KEY_GEN CKM_DES_CBC CKM_DES_CBC CKM_DES_CBC CKM_DES_MAC CKM_DES_CBC CKM_DES_MAC CKM_DES_CBC CKM_DES3_KEY_GEN CKM_DES3_CBC CKM_DES3_CBC CKM_DES3_CBC CKM_DES3_CBC CKM_DES3_MAC CKM_DES3_CBC CKM_DES3_MAC CKM_DES3_CBC_PAD CKM_DES3_CBC CKM_DES3_MAC CKM_DES3_CBC_PAD CKM_CDMF_KEY_GEN CKM_CDMF_KEY_GEN CKM_CDMF_CBC CKM_CDMF_MAC CKM_CDMF_MAC CCKM_CDMF_MAC_GENERAL CKM_CDMF_CBC_PAD CKM_CDMF_CBC_PAD CKM_CDMF_MAC_GENERAL CKM_CDMF_CBC_PAD CKM_CDMF_MAC_GENERAL CKM_CDMF_CBC_PAD CKM_CDMF_CBC_PAD	0×00000141 0×00000142
#derine	CKM_CDMF_CDC	$0 \times 0 0 0 0 0 1 4 2$ $0 \times 0 0 0 0 0 1 4 3$
#derine	CKM_CDMF_MAC	0x00000143
#deline	CKM_CDMF_MAC_GENERAL	0×00000144
#define	CKM_CDMF_CBC_PAD	0x00000145
#define	CKM_DES_OFB64	0×00000150
	CKM_DES_OFB8	0×00000151
	CKM_DES_CFB64	0×00000152
	CKM_DES_CFB8	0×00000153
#define	CKM_MD2	0×00000200
#define	CKM_MD2_HMAC	0x00000201
#define	CKM_MD2_HMAC_GENERAL	0x00000202
	CKM_MD5	0x00000210
	CKM_MD5_HMAC	0x00000211
	CKM_MD5_HMAC_GENERAL	0x00000212
	CKM_SHA_1	0×000000212
	CKM_SHA_1_HMAC	0x00000220 $0x00000221$
	CKM_SHA_1_HMAC_GENERAL	0x00000221
	CKM_RIPEMD128	0×000000222
	CKM_RIPEMD128 CKM_RIPEMD128_HMAC	$0 \times 0 0 0 0 0 2 3 0$ $0 \times 0 0 0 0 0 2 3 1$
	CKM_RIPEMD128_HMAC_GENERAL	0×00000232
	CKM_RIPEMD160	0×000000240
#aeiine	CKM_RIPEMD160_HMAC	0×00000241

#define	CKM_RIPEMD160_HMAC_GENERAL	0×00000242
#define	CKM_SHA256	0×00000250
#define	CKM_SHA256_HMAC	0×00000251
#define	CKM_SHA256_HMAC_GENERAL	0×00000252
#define	CKM SHA384	0×00000260
#define	CKM SHA384 HMAC	0x00000261
#define	CKM SHA384 HMAC GENERAL	0x00000262
#define	CKW SHA512	0x00000270
#define	CKM SHA512 HMAC	0x00000270
#define	CKW CHAS12 HWAC GENERAL	0x00000271
#define	CKW CACT KEY CEN	0x00000272
#deline	CKW CYCL ECD	0x00000300
#derine	CVM_CASI_ECB	0x00000301
#deline	CKM_CASI_CBC	0×00000302 0×00000303
#deline	CKM_CAST_MAC	0×00000303
#deline	CKM_CAST_MAC_GENERAL	0×00000304
#define	CKM_CAST_CBC_PAD	0x00000305
#define	CKM_CAST3_KEY_GEN	0x00000310
#define	CKM_CAST3_ECB	0x00000311
#define	CKM_CAST3_CBC	0×00000312
#define	CKM_CAST3_MAC	0×00000313
#define	CKM_CAST3_MAC_GENERAL	0×00000314
#define	CKM_CAST3_CBC_PAD	0×00000315
#define	CKM_CAST5_KEY_GEN	0×00000320
#define	CKM_CAST128_KEY_GEN	0×00000320
#define	CKM CAST5 ECB	0x00000321
#define	CKM CAST128 ECB	0x00000321
#define	CKM CAST5 CBC	0x00000322
#define	CKM CAST128 CBC	0x00000322
#define	CKM CAST5 MAC	0x00000323
#define	CKM CAST128 MAC	0x00000323
#define	CKM_RIPEMD160_HMAC_GENERAL CKM_SHA256 CKM_SHA256_HMAC CKM_SHA256_HMAC_GENERAL CKM_SHA384 CKM_SHA384_HMAC CKM_SHA384_HMAC_GENERAL CKM_SHA512 CKM_SHA512_HMAC CKM_SHA512_HMAC CKM_SHA512_HMAC_GENERAL CKM_CAST_KEY_GEN CKM_CAST_ECB CKM_CAST_MAC CKM_CAST_BCC CKM_CAST3_KEY_GEN CKM_CAST3_ECB CKM_CAST3_ECB CKM_CAST3_ECB CKM_CAST3_BCC CKM_CAST3_BCC CKM_CAST3_CBC CKM_CAST3_CBC CKM_CAST3_CBC CKM_CAST3_CBC CKM_CAST3_CBC CKM_CAST5_KEY_GEN CKM_CAST5_KEY_GEN CKM_CAST5_KEY_GEN CKM_CAST5_CBC CKM_CAST5_CBC CKM_CAST5_CBC CKM_CAST5_CBC CKM_CAST5_CBC CKM_CAST5_CBC CKM_CAST5_CBC CKM_CAST5_CBC CKM_CAST5_CBC CKM_CAST5_CBC CKM_CAST5_CBC CKM_CAST5_MAC CKM_CAST5_MAC CKM_CAST5_MAC CKM_CAST5_MAC CKM_CAST5_MAC CKM_CAST5_MAC_GENERAL CKM_CAST5_CBC_PAD CKM_CAST5_CBC_PAD CKM_CAST5_CBC_PAD CKM_CAST5_CBC_PAD	0x00000324
#define	CKM CAST128 MAC GENERAL	0x00000324
#define	CKM_CAST5_CBC_PAD	0x00000321
#define	CKM_CAST128_CBC_PAD	0x00000325
110022110	CKM_RC5_KEY_GEN	0x00000323
	CKM_RC5_ECB	0x00000330
	CKM_RC5_ECB CKM_RC5_CBC	0x00000331
	CKM_RC5_MAC	0x00000333
	CKM_RC5_MAC_GENERAL	0×000000334
	CKM_RC5_CBC_PAD	0x00000335
	CKM_IDEA_KEY_GEN	0×00000340
	CKM_IDEA_ECB	0x00000341
	CKM_IDEA_CBC	0×00000342
	CKM_IDEA_MAC	0×00000343
#define	CKM_IDEA_MAC_GENERAL	0×00000344
#define	CKM_IDEA_CBC_PAD	0×00000345
#define	CKM_GENERIC_SECRET_KEY_GEN	0×00000350
#define	CKM_CONCATENATE_BASE_AND_KEY	0×00000360
#define	CKM_CONCATENATE_BASE_AND_DATA	0x00000362
	CKM_CONCATENATE_DATA_AND_BASE	0x0000363
	CKM_XOR_BASE_AND_DATA	0x00000365
	CKM_SSL3_PRE_MASTER_KEY_GEN	0x00000370
	CKM_SSL3_MASTER_KEY_DERIVE	0x00000370
	CKM_SSL3_KEY_AND_MAC_DERIVE	0x00000371
	CKM_SSL3_MASTER_KEY_DERIVE_DH	0x00000372
	CKM_TLS_PRE_MASTER_KEY_GEN	0x00000373 $0x00000374$
	CKM_TLS_PRE_MASTER_KEY_DERIVE	0x00000374 $0x00000375$
	CKM_TLS_KEY_AND_MAC_DERIVE	0x00000376
	CKM_TLS_MASTER_KEY_DERIVE_DH	0x00000377
#deline	CKM_TLS_PRF	0x00000378

#define	CKM_SSL3_MD5_MAC	0×00000380
#define	CKM SSL3 SHA1 MAC	0x00000381
#define	CKM MD5 KEY DERIVATION	0x00000390
#define	CKM MD2 KEY DERIVATION	0x00000391
#dofine	CVM CUAL VEV DEDITIATION	0×00000392
#deline	CKM_SHAT_KET_DERIVATION	0×000000392
#deline	CKM_SHAZ56_KEY_DERIVATION	0.000000393
#deline	CKM_SHA384_KEY_DERIVATION	0x00000394
#define	CKM_SHA512_KEY_DERIVATION	0x00000395
#define	CKM_PBE_MD2_DES_CBC	0x000003A0
#define	CKM_PBE_MD5_DES_CBC	$0 \times 000003 \text{A}1$
#define	CKM_PBE_MD5_CAST_CBC	0x000003A2
#define	CKM_PBE_MD5_CAST3_CBC	0x000003A3
#define	CKM_PBE_MD5_CAST5_CBC	0x000003A4
#define	CKM PBE MD5 CAST128 CBC	0x000003A4
#define	CKM PBE SHA1 CAST5 CBC	0x000003A5
#define	CKM PBE SHA1 CAST128 CBC	0x000003A5
#define	CKM DRE SHA1 RC4 128	0x000003A6
#define	CKW DRE CHAI DC4 40	0x000003A7
#define	CKM_FDE_CHA1_RC4_40	0x000003A7
#deline	CKW_PDE_GHA1_DEG3_EDE_CDC	0X000003A0
#deline	CKM_PBE_SHAI_DESZ_EDE_CBC	0x000003A9
#deline	CKM_SSL3_MD5_MAC CKM_SSL3_SHA1_MAC CKM_MD5_KEY_DERIVATION CKM_MD2_KEY_DERIVATION CKM_SHA1_KEY_DERIVATION CKM_SHA1_KEY_DERIVATION CKM_SHA256_KEY_DERIVATION CKM_SHA384_KEY_DERIVATION CKM_SHA512_KEY_DERIVATION CKM_PBE_MD2_DES_CBC CKM_PBE_MD5_CAST_CBC CKM_PBE_MD5_CAST_CBC CKM_PBE_MD5_CAST3_CBC CKM_PBE_MD5_CAST3_CBC CKM_PBE_MD5_CAST5_CBC CKM_PBE_MD5_CAST128_CBC CKM_PBE_SHA1_CAST5_CBC CKM_PBE_SHA1_CAST128_CBC CKM_PBE_SHA1_CAST128_CBC CKM_PBE_SHA1_CAST128_CBC CKM_PBE_SHA1_CAST128_CBC CKM_PBE_SHA1_RC4_128 CKM_PBE_SHA1_RC4_128 CKM_PBE_SHA1_RC4_128 CKM_PBE_SHA1_RC4_128 CKM_PBE_SHA1_RC4_128 CKM_PBE_SHA1_RC4_128 CKM_PBE_SHA1_RC4_10 CKM_PBE_SHA1_RC4_10 CKM_PBE_SHA1_RC4_10 CKM_PBE_SHA1_RC2_128_CBC CKM_PBE_SHA1_RC2_128_CBC CKM_PBE_SHA1_RC2_40_CBC CKM_PKCS5_PBKD2	0x000003AA
#define	CKM_PBE_SHA1_RC2_40_CBC	0x000003AB
#define	CKM_PKCS5_PBKD2	0x000003B0
#define	CKM_PBA_SHA1_WITH_SHA1_HMAC CKM_WTLS_PRE_MASTER_KEY_GEN CKM_WTLS_MASTER_KEY_DEPLYE	0x000003C0
#define	CKM_WTLS_PRE_MASTER_KEY_GEN	0x000003D0
#define	CKM_WTLS_MASTER_KEY_DERIVE	0x000003D1
#define	CKM_WTLS_MASTER_KEY_DERVIE_DH_ECC	0x000003D2
#define	CKM_WTLS_PRF	0x000003D3
	CKM_WTLS_SERVER_KEY_AND_MAC_DERIVE	0x000003D4
	CKM_WTLS_CLIENT_KEY_AND_MAC_DERIVE	0x000003D5
	CKM_KEY_WRAP_LYNKS CKM_KEY_WRAP_SET_OAEP CKM_CMS_SIG CKM_SKIPJACK_KEY_GEN CKM_SKIPJACK_ECB64 CKM_SKIPJACK_OFB64 CKM_SKIPJACK_OFB64 CKM_SKIPJACK_CFB64 CKM_SKIPJACK_CFB64 CKM_SKIPJACK_CFB66	0x00000100
	CKM_KEI_WKAP_SEI_OAEP	0×000000401
	CKM_CMS_SIG	0×000000300
	CKM_SKIPJACK_KEY_GEN	0X00001000
	CKM_SKIPJACK_ECB64	0x00001001
	CKM_SKIPJACK_CBC64	0x00001002
	CKM_SKIPJACK_OFB64	0×00001003
	CKM_SKIPJACK_CFB64	0×00001004
	CKM_SKIPJACK_CFB32	0×00001005
	CKM_SKIPJACK_CFB16	0x00001006
#define	CKM_SKIPJACK_CFB8	0x00001007
#define	CKM_SKIPJACK_WRAP	0x00001008
	CKM SKIPJACK PRIVATE WRAP	0x00001009
#define	CKM SKIPJACK RELAYX	0x0000100a
	CKM_KEA_KEY_PAIR_GEN	0x00001010
	CKM_KEA_KEY_DERIVE	0x00001011
	CKM FORTEZZA TIMESTAMP	0x00001011
	CKM_BATON_KEY_GEN	0x00001020
		0x00001030
	CKM_BATON_ECB128	
	CKM_BATON_ECB96	0×00001032
	CKM_BATON_CBC128	0x00001033
	CKM_BATON_COUNTER	0x00001034
	CKM_BATON_SHUFFLE	0×00001035
	CKM_BATON_WRAP	0×00001036
#define	CKM_ECDSA_KEY_PAIR_GEN	0×00001040
#define	CKM_EC_KEY_PAIR_GEN	0×00001040
#define	CKM_ECDSA	0×00001041
#define	CKM_ECDSA_SHA1	0x00001042
	CKM_ECDH1_DERIVE	0x00001050
	CKM_ECDH1_COFACTOR_DERIVE	0x00001051
		

#define	CKM_ECMQV_DERIVE CKM_JUNIPER_KEY_GEN CKM_JUNIPER_ECB128 CKM_JUNIPER_CBC128 CKM_JUNIPER_COUNTER CKM_JUNIPER_SHUFFLE CKM_JUNIPER_WRAP CKM_FASTHASH CKM_AES_KEY_GEN CKM_AES_ECB CKM_AES_CBC CKM_AES_CBC CKM_AES_MAC CKM_AES_MAC CKM_AES_CBC_PAD CKM_AES_CBC_PAD CKM_BLOWFISH_KEY_GEN CKM_TWOFISH_CBC CKM_TWOFISH_CBC CKM_DES_CBC_ENCRYPT_DATA CKM_DES_CBC_ENCRYPT_DATA	0x00001052
#define	CKM_JUNIPER_KEY_GEN	0x00001060
#define	CKM_JUNIPER_ECB128	0x00001061
#define	CKM_JUNIPER_CBC128	0x00001062
#define	CKM_JUNIPER_COUNTER	0x00001063
#define	CKM_JUNIPER_SHUFFLE	0x00001064
#define	CKM_JUNIPER_WRAP	0x00001065
#define	CKM FASTHASH	0x00001070
#define	CKM_AES_KEY_GEN	0x00001080
#define	CKM AES ECB	0x00001081
#define	CKM AES CBC	0x00001082
#define	CKM AES MAC	0x00001083
#define	CKM AES MAC GENERAL	0x00001084
#define	CKM AES CBC PAD	0x00001085
#define	CKM BLOWFISH KEY GEN	0x00001090
#define	CKM BLOWFISH CBC	0x00001091
#define	CKM TWOFISH KEY GEN	0x00001092
#define	CKM TWOFISH CBC	0x00001093
#define	CKM DES ECB ENCRYPT DATA	0x00001100
#define	CKM DES CBC ENCRYPT DATA	0x00001101
#define	CKM DES3 ECB ENCRYPT DATA	0x00001102
#define	CKM DES3 CBC ENCRYPT DATA	0x00001103
#define	CKM_DES_ECB_ENCRYPT_DATA CKM_DES_CBC_ENCRYPT_DATA CKM_DES3_ECB_ENCRYPT_DATA CKM_DES3_CBC_ENCRYPT_DATA CKM_AES_ECB_ENCRYPT_DATA	0x00001104
#define	CKM_AES_CBC_ENCRYPT_DATA	0x00001105
		0x00002000
#define	CKM_DSA_PARAMETER_GEN CKM_DH_PKCS_PARAMETER_GEN CKM_X9_42_DH_PARAMETER_GEN CKM_VENDOR_DEFINED	0x00002000
#define	CKM X9 42 DH PARAMETER GEN	0x00002002
#define	CKW AENDOB DEEINED	0x800002002
HACLING		
#define	CKR_OK CKR_CANCEL CKR_HOST_MEMORY CKR_SLOT_ID_INVALID CKR_GENERAL_ERROR CKR_FUNCTION_FAILED CKR_ARGUMENTS_BAD CKR_NO_EVENT	0x00000000
#define	CKR CANCEL	0x00000001
#define	CKR HOST MEMORY	0x00000002
#define	CKR SLOT ID INVALID	0x00000003
#define	CKR GENERAL ERROR	0x00000005
#define	CKR FUNCTION FAILED	0x00000006
#define	CKR ARGUMENTS BAD	0x00000007
#define	CKR NO EVENT	0x00000000
#define	CKR NEED TO CREATE THREADS	0x00000009
#define	CKR_NO_EVENT CKR_NEED_TO_CREATE_THREADS CKR_CANT_LOCK CKR_ATTRIBUTE_READ_ONLY CKR_ATTRIBUTE_SENSITIVE	0x0000000A
#define	CKE ATTRIBITE READ ONLY	0x00000001
#define	CKR ATTRIBUTE SENSITIVE	0x00000010
110022110	CKR_ATTRIBUTE_TYPE_INVALID	0x00000011 0x00000012
	CKR_ATTRIBUTE_VALUE_INVALID	0x00000012
	CKR_DATA_INVALID	0x00000013
	CKR DATA LEN RANGE	0x00000020
	CKR_DEVICE_ERROR	0x00000021
	CKR_DEVICE_MEMORY	0x00000030
	CKR_DEVICE_MEMOKI CKR_DEVICE_REMOVED	0x00000031
	CKR_ENCRYPTED_DATA_INVALID	0x00000032
	CKR_ENCRYPTED_DATA_LEN_RANGE	0x00000040
	CKR_FUNCTION_CANCELED	0x00000041
	CKR_FUNCTION_NOT_PARALLEL	0x00000050 $0x00000051$
	CKR_FUNCTION_NOT_SUPPORTED	0x00000051 $0x00000054$
	CKR_KEY_HANDLE_INVALID	0x00000054
	CKR_KEY_SIZE_RANGE	0x00000060
	CKR_KEY_TYPE_INCONSISTENT	0x00000062
	CKR_KEY_NOT_NEEDED	0x00000063
	CKR_KEY_CHANGED	0x00000064
	CKR_KEY_NEEDED	0x00000065
	CKR_KEY_INDIGESTIBLE	0x000000000000000000000000000000000000
#7CT TITE	CVV VET TIMAT GEST TORE	020000000/

ша-ғ'		
	CKR_KEY_FUNCTION_NOT_PERMITTED	0×000000068
	CKR_KEY_NOT_WRAPPABLE	0×000000069
	CKR_KEY_UNEXTRACTABLE	0x0000006A
#define	CKR_MECHANISM_INVALID	0×00000070
#define	CKR_MECHANISM_PARAM_INVALID	0×00000071
#define	CKR_OBJECT_HANDLE_INVALID	0×000000082
#define	CKR_OPERATION_ACTIVE	0×00000090
#define	CKR_OPERATION_NOT_INITIALIZED	0x00000091
#define	CKR_PIN_INCORRECT	0x000000A0
#define	CKR_PIN_INVALID	0x000000A1
	CKR PIN LEN RANGE	0x000000A2
	CKR_PIN_EXPIRED	0x000000A3
	CKR_PIN_LOCKED	0x000000A4
	CKR_SESSION_CLOSED	0x000000B0
	CKR_SESSION_COUNT	0x000000B1
	CKR_SESSION_HANDLE_INVALID	0x000000B3
	CKR_SESSION_PARALLEL_NOT_SUPPORTED	0x000000B4
	CKR_SESSION_READ_ONLY	0x000000B5
	CKR_SESSION_EXISTS	0x000000B6
	CKR_SESSION_READ_ONLY_EXISTS	0x000000B7
	CKR_SESSION_READ_WRITE_SO_EXISTS	0x000000B8
	CKR_SIGNATURE_INVALID	0x000000C0
	CKR_SIGNATURE_LEN_RANGE	0x000000C1
	CKR_TEMPLATE_INCOMPLETE	0x000000000000000000000000000000000000
	CKR_TEMPLATE_INCONSISTENT	0x000000D0
	CKR_TOKEN_NOT_PRESENT	0x000000E0
	CKR_TOKEN_NOT_RECOGNIZED	0x000000E1
	CKR_TOKEN_WRITE_PROTECTED	0x000000E2
	CKR_UNWRAPPING_KEY_HANDLE_INVALID	0x000000E2
	CKR_UNWRAPPING_KEY_SIZE_RANGE	0x000000F1
	CKR_UNWRAPPING_KEY_TYPE_INCONSISTENT	0x000000F2
	CKR_USER_ALREADY_LOGGED_IN	0x00000012
	CKR_USER_NOT_LOGGED_IN	
		(1)*()()()()()()()
#detine	CKR USER PIN NOT INITIALIZED	0x00000101 0x00000102
	CKR_USER_PIN_NOT_INITIALIZED CKR_USER_TYPE_INVALID	0x00000102
#define	CKR_USER_TYPE_INVALID	0x00000102 0x00000103
#define #define	CKR_USER_TYPE_INVALID CKR_USER_ANOTHER_ALREADY_LOGGED_IN	0x00000102 0x00000103 0x00000104
<pre>#define #define #define</pre>	CKR_USER_TYPE_INVALID CKR_USER_ANOTHER_ALREADY_LOGGED_IN CKR_USER_TOO_MANY_TYPES	0x00000102 0x00000103 0x00000104 0x00000105
<pre>#define #define #define</pre>	CKR_USER_TYPE_INVALID CKR_USER_ANOTHER_ALREADY_LOGGED_IN CKR_USER_TOO_MANY_TYPES CKR_WRAPPED_KEY_INVALID	0x00000102 0x00000103 0x00000104 0x00000105 0x00000110
<pre>#define #define #define #define #define</pre>	CKR_USER_TYPE_INVALID CKR_USER_ANOTHER_ALREADY_LOGGED_IN CKR_USER_TOO_MANY_TYPES CKR_WRAPPED_KEY_INVALID CKR_WRAPPED_KEY_LEN_RANGE	0x00000102 0x00000103 0x00000104 0x00000105 0x00000110 0x00000112
<pre>#define #define #define #define #define #define</pre>	CKR_USER_TYPE_INVALID CKR_USER_ANOTHER_ALREADY_LOGGED_IN CKR_USER_TOO_MANY_TYPES CKR_WRAPPED_KEY_INVALID CKR_WRAPPED_KEY_LEN_RANGE CKR_WRAPPING_KEY_HANDLE_INVALID	0x00000102 0x00000103 0x00000104 0x00000105 0x00000110 0x00000112 0x00000113
<pre>#define #define #define #define #define #define #define</pre>	CKR_USER_TYPE_INVALID CKR_USER_ANOTHER_ALREADY_LOGGED_IN CKR_USER_TOO_MANY_TYPES CKR_WRAPPED_KEY_INVALID CKR_WRAPPED_KEY_LEN_RANGE CKR_WRAPPING_KEY_HANDLE_INVALID CKR_WRAPPING_KEY_SIZE_RANGE	0x00000102 0x00000103 0x00000104 0x00000110 0x00000112 0x00000113 0x00000114
<pre>#define #define #define #define #define #define #define #define</pre>	CKR_USER_TYPE_INVALID CKR_USER_ANOTHER_ALREADY_LOGGED_IN CKR_USER_TOO_MANY_TYPES CKR_WRAPPED_KEY_INVALID CKR_WRAPPED_KEY_LEN_RANGE CKR_WRAPPING_KEY_HANDLE_INVALID CKR_WRAPPING_KEY_SIZE_RANGE CKR_WRAPPING_KEY_TYPE_INCONSISTENT	0x00000102 0x00000103 0x00000104 0x00000110 0x00000112 0x00000113 0x00000114 0x00000115
<pre>#define #define #define #define #define #define #define #define #define</pre>	CKR_USER_TYPE_INVALID CKR_USER_ANOTHER_ALREADY_LOGGED_IN CKR_USER_TOO_MANY_TYPES CKR_WRAPPED_KEY_INVALID CKR_WRAPPED_KEY_LEN_RANGE CKR_WRAPPING_KEY_HANDLE_INVALID CKR_WRAPPING_KEY_SIZE_RANGE CKR_WRAPPING_KEY_TYPE_INCONSISTENT CKR_RANDOM_SEED_NOT_SUPPORTED	0x00000102 0x00000104 0x00000105 0x00000110 0x00000112 0x00000113 0x00000114 0x00000115 0x00000120
<pre>#define #define #define #define #define #define #define #define #define #define</pre>	CKR_USER_TYPE_INVALID CKR_USER_ANOTHER_ALREADY_LOGGED_IN CKR_USER_TOO_MANY_TYPES CKR_WRAPPED_KEY_INVALID CKR_WRAPPED_KEY_LEN_RANGE CKR_WRAPPING_KEY_HANDLE_INVALID CKR_WRAPPING_KEY_SIZE_RANGE CKR_WRAPPING_KEY_TYPE_INCONSISTENT CKR_RANDOM_SEED_NOT_SUPPORTED CKR_RANDOM_NO_RNG	0x00000102 0x00000103 0x00000104 0x00000110 0x00000112 0x00000113 0x00000114 0x00000115 0x00000120 0x00000121
<pre>#define #define #define #define #define #define #define #define #define #define #define</pre>	CKR_USER_TYPE_INVALID CKR_USER_ANOTHER_ALREADY_LOGGED_IN CKR_USER_TOO_MANY_TYPES CKR_WRAPPED_KEY_INVALID CKR_WRAPPED_KEY_LEN_RANGE CKR_WRAPPING_KEY_HANDLE_INVALID CKR_WRAPPING_KEY_SIZE_RANGE CKR_WRAPPING_KEY_TYPE_INCONSISTENT CKR_RANDOM_SEED_NOT_SUPPORTED CKR_RANDOM_NO_RNG CKR_DOMAIN_PARAMS_INVALID	0x00000102 0x00000103 0x00000104 0x00000110 0x00000112 0x00000113 0x00000114 0x00000115 0x00000120 0x00000121 0x00000130
<pre>#define #define /pre>	CKR_USER_TYPE_INVALID CKR_USER_ANOTHER_ALREADY_LOGGED_IN CKR_USER_TOO_MANY_TYPES CKR_WRAPPED_KEY_INVALID CKR_WRAPPED_KEY_LEN_RANGE CKR_WRAPPING_KEY_HANDLE_INVALID CKR_WRAPPING_KEY_SIZE_RANGE CKR_WRAPPING_KEY_TYPE_INCONSISTENT CKR_RANDOM_SEED_NOT_SUPPORTED CKR_RANDOM_NO_RNG CKR_DOMAIN_PARAMS_INVALID CKR_BUFFER_TOO_SMALL	0x00000102 0x00000104 0x00000105 0x00000110 0x00000112 0x00000113 0x00000114 0x00000115 0x00000120 0x00000121 0x00000130 0x00000150
#define #define #define #define #define #define #define #define #define #define #define #define	CKR_USER_TYPE_INVALID CKR_USER_ANOTHER_ALREADY_LOGGED_IN CKR_USER_TOO_MANY_TYPES CKR_WRAPPED_KEY_INVALID CKR_WRAPPED_KEY_LEN_RANGE CKR_WRAPPING_KEY_HANDLE_INVALID CKR_WRAPPING_KEY_SIZE_RANGE CKR_WRAPPING_KEY_TYPE_INCONSISTENT CKR_RANDOM_SEED_NOT_SUPPORTED CKR_RANDOM_NO_RNG CKR_DOMAIN_PARAMS_INVALID CKR_BUFFER_TOO_SMALL CKR_SAVED_STATE_INVALID	0x00000102 0x00000103 0x00000104 0x00000110 0x00000112 0x00000113 0x00000114 0x00000115 0x00000120 0x00000121 0x00000130 0x00000150 0x00000160
#define #define #define #define #define #define #define #define #define #define #define #define #define	CKR_USER_TYPE_INVALID CKR_USER_ANOTHER_ALREADY_LOGGED_IN CKR_USER_TOO_MANY_TYPES CKR_WRAPPED_KEY_INVALID CKR_WRAPPED_KEY_LEN_RANGE CKR_WRAPPING_KEY_HANDLE_INVALID CKR_WRAPPING_KEY_SIZE_RANGE CKR_WRAPPING_KEY_TYPE_INCONSISTENT CKR_RANDOM_SEED_NOT_SUPPORTED CKR_RANDOM_NO_RNG CKR_DOMAIN_PARAMS_INVALID CKR_BUFFER_TOO_SMALL CKR_SAVED_STATE_INVALID CKR_INFORMATION_SENSITIVE	0x00000102 0x00000104 0x00000105 0x00000110 0x00000112 0x00000113 0x00000114 0x00000115 0x00000120 0x00000121 0x00000130 0x00000150
#define #define #define #define #define #define #define #define #define #define #define #define #define #define	CKR_USER_TYPE_INVALID CKR_USER_ANOTHER_ALREADY_LOGGED_IN CKR_USER_TOO_MANY_TYPES CKR_WRAPPED_KEY_INVALID CKR_WRAPPED_KEY_LEN_RANGE CKR_WRAPPING_KEY_HANDLE_INVALID CKR_WRAPPING_KEY_SIZE_RANGE CKR_WRAPPING_KEY_TYPE_INCONSISTENT CKR_RANDOM_SEED_NOT_SUPPORTED CKR_RANDOM_NO_RNG CKR_DOMAIN_PARAMS_INVALID CKR_BUFFER_TOO_SMALL CKR_SAVED_STATE_INVALID CKR_INFORMATION_SENSITIVE CKR_STATE_UNSAVEABLE	0x00000102 0x00000103 0x00000104 0x00000110 0x00000112 0x00000113 0x00000114 0x00000115 0x00000120 0x00000121 0x00000130 0x00000150 0x00000170
#define #define #define #define #define #define #define #define #define #define #define #define #define #define #define #define	CKR_USER_TYPE_INVALID CKR_USER_ANOTHER_ALREADY_LOGGED_IN CKR_USER_TOO_MANY_TYPES CKR_WRAPPED_KEY_INVALID CKR_WRAPPED_KEY_LEN_RANGE CKR_WRAPPING_KEY_HANDLE_INVALID CKR_WRAPPING_KEY_SIZE_RANGE CKR_WRAPPING_KEY_SIZE_RANGE CKR_WRAPPING_KEY_SIZE_RANGE CKR_RANDOM_SEED_NOT_SUPPORTED CKR_RANDOM_NO_RNG CKR_DOMAIN_PARAMS_INVALID CKR_BUFFER_TOO_SMALL CKR_SAVED_STATE_INVALID CKR_INFORMATION_SENSITIVE CKR_STATE_UNSAVEABLE CKR_CRYPTOKI_NOT_INITIALIZED	0x00000102 0x00000103 0x00000104 0x00000110 0x00000112 0x00000113 0x00000114 0x00000115 0x00000120 0x00000121 0x00000130 0x00000150 0x00000160 0x00000170 0x00000180 0x00000190
#define #define #define #define #define #define #define #define #define #define #define #define #define #define #define #define #define	CKR_USER_TYPE_INVALID CKR_USER_ANOTHER_ALREADY_LOGGED_IN CKR_USER_TOO_MANY_TYPES CKR_WRAPPED_KEY_INVALID CKR_WRAPPED_KEY_LEN_RANGE CKR_WRAPPING_KEY_HANDLE_INVALID CKR_WRAPPING_KEY_SIZE_RANGE CKR_WRAPPING_KEY_SIZE_RANGE CKR_WRAPPING_KEY_TYPE_INCONSISTENT CKR_RANDOM_SEED_NOT_SUPPORTED CKR_RANDOM_NO_RNG CKR_DOMAIN_PARAMS_INVALID CKR_BUFFER_TOO_SMALL CKR_SAVED_STATE_INVALID CKR_INFORMATION_SENSITIVE CKR_STATE_UNSAVEABLE CKR_CRYPTOKI_NOT_INITIALIZED CKR_CRYPTOKI_ALREADY_INITIALIZED	0x00000102 0x00000103 0x00000104 0x00000110 0x00000112 0x00000113 0x00000114 0x00000115 0x00000120 0x00000121 0x00000130 0x00000150 0x00000160 0x00000170 0x00000190 0x00000191
#define #define	CKR_USER_TYPE_INVALID CKR_USER_ANOTHER_ALREADY_LOGGED_IN CKR_USER_TOO_MANY_TYPES CKR_WRAPPED_KEY_INVALID CKR_WRAPPED_KEY_LEN_RANGE CKR_WRAPPING_KEY_HANDLE_INVALID CKR_WRAPPING_KEY_SIZE_RANGE CKR_WRAPPING_KEY_SIZE_RANGE CKR_WRAPPING_KEY_TYPE_INCONSISTENT CKR_RANDOM_SEED_NOT_SUPPORTED CKR_RANDOM_NO_RNG CKR_DOMAIN_PARAMS_INVALID CKR_BUFFER_TOO_SMALL CKR_SAVED_STATE_INVALID CKR_INFORMATION_SENSITIVE CKR_STATE_UNSAVEABLE CKR_CRYPTOKI_NOT_INITIALIZED CKR_MUTEX_BAD	0x00000102 0x00000103 0x00000104 0x00000110 0x00000112 0x00000113 0x00000114 0x00000115 0x00000120 0x00000121 0x00000130 0x00000150 0x00000170 0x00000180 0x00000191 0x000001A0
#define #define	CKR_USER_TYPE_INVALID CKR_USER_ANOTHER_ALREADY_LOGGED_IN CKR_USER_TOO_MANY_TYPES CKR_WRAPPED_KEY_INVALID CKR_WRAPPED_KEY_LEN_RANGE CKR_WRAPPING_KEY_HANDLE_INVALID CKR_WRAPPING_KEY_SIZE_RANGE CKR_WRAPPING_KEY_SIZE_RANGE CKR_WRAPPING_KEY_SIZE_RANGE CKR_RANDOM_SEED_NOT_SUPPORTED CKR_RANDOM_NO_RNG CKR_DOMAIN_PARAMS_INVALID CKR_BUFFER_TOO_SMALL CKR_SAVED_STATE_INVALID CKR_INFORMATION_SENSITIVE CKR_STATE_UNSAVEABLE CKR_CRYPTOKI_NOT_INITIALIZED CKR_MUTEX_BAD CKR_MUTEX_BAD CKR_MUTEX_NOT_LOCKED	0x00000102 0x00000103 0x00000104 0x00000110 0x00000112 0x00000113 0x00000114 0x00000115 0x00000120 0x00000121 0x00000130 0x00000150 0x00000160 0x00000170 0x00000190 0x00000191
#define #define	CKR_USER_TYPE_INVALID CKR_USER_ANOTHER_ALREADY_LOGGED_IN CKR_USER_TOO_MANY_TYPES CKR_WRAPPED_KEY_INVALID CKR_WRAPPED_KEY_LEN_RANGE CKR_WRAPPING_KEY_HANDLE_INVALID CKR_WRAPPING_KEY_SIZE_RANGE CKR_WRAPPING_KEY_SIZE_RANGE CKR_WRAPPING_KEY_TYPE_INCONSISTENT CKR_RANDOM_SEED_NOT_SUPPORTED CKR_RANDOM_NO_RNG CKR_DOMAIN_PARAMS_INVALID CKR_BUFFER_TOO_SMALL CKR_SAVED_STATE_INVALID CKR_INFORMATION_SENSITIVE CKR_STATE_UNSAVEABLE CKR_CRYPTOKI_NOT_INITIALIZED CKR_MUTEX_BAD	0x00000102 0x00000103 0x00000104 0x00000110 0x00000112 0x00000113 0x00000114 0x00000115 0x00000120 0x00000121 0x00000130 0x00000150 0x00000170 0x00000180 0x00000191 0x000001A0 0x000001A1

B. Token profiles

CKM SHA 1

This appendix describes "profiles," *i.e.*, sets of mechanisms, which a token should support for various common types of application. It is expected that these sets would be standardized as parts of the various applications, for instance within a list of requirements on the module that provides cryptographic services to the application (which may be a Cryptoki token in some cases). Thus, these profiles are intended for reference only at this point, and are not part of this standard.

The following table summarizes the mechanisms relevant to two common types of applications:

	Application	
Mechanism	Government Authentication-only	Cellular Digital Packet Data
CKM_DSA_KEY_PAIR_GEN	✓	
CKM_DSA	✓	
CKM_DH_PKCS_KEY_PAIR_GEN		✓
CKM_DH_PKCS_DERIVE		✓
CKM_RC4_KEY_GEN		✓
CKM_RC4		✓

Table B-1, Mechanisms and profiles

B.1 B.1 Government authentication-only

The U.S. government has standardized on the Digital Signature Algorithm as defined in FIPS PUB 186-2 for signatures and the Secure Hash Algorithm as defined in FIPS PUB 180-2 for message digesting. The relevant mechanisms include the following:

DSA key generation (512-1024 bits) DSA (512-1024 bits) SHA-1

B.2 B.2 Cellular Digital Packet Data

Cellular Digital Packet Data (CDPD) is a set of protocols for wireless communication. The basic set of mechanisms to support CDPD applications includes the following:

Diffie-Hellman key generation (256-1024 bits) Diffie-Hellman key derivation (256-1024 bits) RC4 key generation (40-128 bits) RC4 (40-128 bits)

(The initial CDPD security specification limits the size of the Diffie-Hellman key to 256 bits, but it has been recommended that the size be increased to at least 512 bits.)

B.3 B.3 Other profiles

The reader is also informed of the presence of other profiles of PKCS #11 v2. – See [PKCS #11-C] and [PKCS #11-P]

C. Comparison of Cryptoki and other APIs

This appendix compares Cryptoki with the following cryptographic APIs:

- ANSI N13-94 Guideline X9.TG-12-199X, Using Tessera in Financial Systems: An Application Programming Interface, April 29, 1994
- X/Open GCS-API Generic Cryptographic Service API, Draft 2, February 14, 1995

C.1 C.1-FORTEZZA CIPG, Rev. 1.52

This document defines an API to the FORTEZZA PCMCIA Crypto Card. It is at a level similar to Cryptoki. The following table lists the FORTEZZA CIPG functions, together with the equivalent Cryptoki functions:

Table C-1, FORTEZZA CIPG vs. Cryptoki

FORTEZZA CIPG	Equivalent Cryptoki
CI_ChangePIN	C_InitPIN, C_SetPIN
CI_CheckPIN	C_Login
CI_Close	C_CloseSession
CI_Decrypt	C_DecryptInit, C_Decrypt, C_DecryptUpdate, C_DecryptFinal
CI_DeleteCertificate	C_DestroyObject
CI_DeleteKey	C_DestroyObject
CI_Encrypt	C_EncryptInit, C_Encrypt, C_EncryptUpdate, C_EncryptFinal
CI_ExtractX	C_WrapKey
CI_GenerateIV	C_GenerateRandom
CI_GenerateMEK	C_GenerateKey
CI_GenerateRa	C_GenerateRandom
CI_GenerateRandom	C_GenerateRandom
CI_GenerateTEK	C_GenerateKey
CI_GenerateX	C_GenerateKeyPair
CI_GetCertificate	C_FindObjects
CI_Configuration	C_GetTokenInfo
CI_GetHash	C_DigestInit, C_Digest, C_DigestUpdate, and C_DigestFinal
CI_GetIV	No equivalent
CI_GetPersonalityList	C_FindObjects
CI_GetState	C_GetSessionInfo
CI_GetStatus	C_GetTokenInfo

FORTEZZA CIPG	Equivalent Cryptoki
CI_GetTime	C_GetTokenInfo or
	C_GetAttributeValue(clock object) [preferred]
CI_Hash	C_DigestInit, C_Digest, C_DigestUpdate, and
	C_DigestFinal
CI_Initialize	C_Initialize
CI_InitializeHash	C_DigestInit
CI_InstallX	C_UnwrapKey
CI_LoadCertificate	C_CreateObject
CI_LoadDSAParameters	C_CreateObject
CI_LoadInitValues	C_SeedRandom
CI_LoadIV	C_EncryptInit, C_DecryptInit
CI_LoadK	C_SignInit
CI_LoadPublicKeyParameters	C_CreateObject
CI_LoadPIN	C_SetPIN
CI_LoadX	C_CreateObject
CI_Lock	Implicit in session management
CI_Open	C_OpenSession
CI_RelayX	C_WrapKey
CI_Reset	C_CloseAllSessions
CI_Restore	Implicit in session management
CI_Save	Implicit in session management
CI_Select	C_OpenSession
CI_SetConfiguration	No equivalent
CI_SetKey	C_EncryptInit, C_DecryptInit
CI_SetMode	C_EncryptInit, C_DecryptInit
CI_SetPersonality	C_CreateObject
CI_SetTime	No equivalent
CI_Sign	C_SignInit, C_Sign
CI_Terminate	C_CloseAllSessions
CI_Timestamp	C_SignInit, C_Sign
CI_Unlock	Implicit in session management
CI_UnwrapKey	C_UnwrapKey
CI_VerifySignature	C_VerifyInit, C_Verify
CI_VerifyTimestamp	C_VerifyInit, C_Verify
CI_WrapKey	C_WrapKey
CI_Zeroize	C_InitToken

C.2 C.2-GCS-API

This proposed standard defines an API to high-level security services such as authentication of identities and data-origin, non-repudiation, and separation and protection. It is at a higher level than Cryptoki. The following table lists the GCS-API functions with the Cryptoki functions used to implement the functions. Note that full support of GCS-API is left for future versions of Cryptoki.

Table C-2, GCS-API vs. Cryptoki

GCS-API	Cryptoki implementation
retrieve_CC	
release_CC	
generate_hash	C_DigestInit, C_Digest
generate_random_number	C_GenerateRandom
generate_checkvalue	C_SignInit, C_Sign, C_SignUpdate, C_SignFinal
verify_checkvalue	C_VerifyInit, C_Verify, C_VerifyUpdate, C_VerifyFinal
data_encipher	C_EncryptInit, C_Encrypt, C_EncryptUpdate, C_EncryptFinal
data_decipher	C_DecryptInit, C_Decrypt, C_DecryptUpdate, C_DecryptFinal
create_CC	
derive_key	C_DeriveKey
generate_key	C_GenerateKey
store_CC	
delete_CC	
replicate_CC	
export_key	C_WrapKey
import_key	C_UnwrapKey
archive_CC	C_WrapKey
restore_CC	C_UnwrapKey
set_key_state	
generate_key_pattern	
verify_key_pattern	
derive_clear_key	C_DeriveKey
generate_clear_key	C_GenerateKey
load_key_parts	
clear_key_encipher	C_WrapKey
clear_key_decipher	C_UnwrapKey

GCS-API	Cryptoki implementation
change_key_context	
load_initial_key	
generate_initial_key	
set_current_master_key	
protect_under_new_master_key	
protect_under_current_master_key	
initialise_random_number_generator	C_SeedRandom
install_algorithm	
de_install_algorithm	
disable_algorithm	
enable_algorithm	
set_defaults	

D. Intellectual property considerations

The RSA public-key cryptosystem is described in U.S. Patent 4,405,829, which expired on September 20, 2000. The RC5 block cipher is protected by U.S. Patents 5,724,428 and 5,835,600. RSA Security Inc. makes no other patent claims on the constructions described in this document, although specific underlying techniques may be covered.

RSA, RC2 and RC4 are registered trademarks of RSA Security Inc. RC5 is a trademark of RSA Security Inc.

CAST, CAST3, CAST5, and CAST128 are registered trademarks of Entrust Technologies. OS/2 and CDMF (Commercial Data Masking Facility) are registered trademarks of International Business Machines Corporation. LYNKS is a registered trademark of SPYRUS Corporation. IDEA is a registered trademark of Ascom Systec. Windows, Windows 3.1, Windows 95, Windows NT, and Developer Studio are registered trademarks of Microsoft Corporation. UNIX is a registered trademark of UNIX System Laboratories. FORTEZZA is a registered trademark of the National Security Agency.

License to copy this document is granted provided that it is identified as "RSA Security Inc. Public-Key Cryptography Standards (PKCS)" in all material mentioning or referencing this document.

RSA Security Inc. makes no other representations regarding intellectual property claims by other parties. Such determination is the responsibility of the user.

E. Method for Exposing Multiple-PINs on a Token Through Cryptoki (deprecated)

Note: This support may be present for backwards compatibility. Refer to PKCS11 V 2.11 for details.

F. Revision History

This is the initial version of PKCS #11 v2.20.